ISSN 1755-6783

Annals of Tropical Medicine and Public Health

www.atmph.org



Official Publication of Africa Health Research Organization

Volume 23 Issue 3 February 2020

🕘 Wolters Kluwer

Medknow



Editorial Board

Editor-In-Chief

Abubakar Yaro (Dr Yaro Laboratory, Scotland & AHRO Institute of Health Sciences & Research, Scotland) (Editorial Office)

Associate Editor

Dr. Tanmay Mahapatra (University of California, USA) Dr. Nasir Umar (BNI,Germany) Professor Sanaa Kamal (Ain Shams University,Egypt) Dr. Abdulhamid Ahmed (Musa Yar Adua University, Nigeria) Dr. Ricardo Correa (Brown UniversityUniversity USA) Professor Michael W Popejoy (Florida International University,USA)

Members of the Editorial Board

Anne Phiri (Dovecot College of Nursing,Zambia) Adama Gansane (University of Ouagadugou, Burkina Faso) Abubakar DAFFE (Universite Cheikh Anta Diop,Senegal) Elwyn Chomba (University of Zambia Zambia) Stanley Almeida (Universidade Federal do Para-UFPABrazil) Wenbiao Hu (Queensland University of Technology,Australia) Delenasaw Yewhalaw (Jimma University,Ethiopia) MD Abul Kalam Azad (International Islamic University, Malaysia) Professor Ayad F Alkaim (University of Babylon, Iraq)

International Advisory Board

Professor Ishaq Adam (University of Khartoum,Sudan) Professor Worachat Sirawaraporn (Mahidol University,Thailand) Professor Nadira Karunaweera (University of Colombo,Sri Lanka) Professor Azra Qamar (Government College Shahra-e-Liaquat,Pakistan) Professor Jayanth Panyam (University of Minessota, USA) Professor Rebecca M Wurtz (University of Minessota, USA) Professor Guilio Rastelli (University of Modena and Reggio,Italy) Professor Joe Kabukoba (Shire Healthcare,UK) Professor Rosa Maria Esteves Arantes (Universidade Federal de Minas Gerais,Brazil) Professor Ikram Guizani (Pasteur Institute, Tunisia) Professor Fatima Cordoso (Champalimaud Clinical Center,Portugal)

Executive Assistant

Business Development Manager

Special Issues Editors

Dr Ayad F Akraim (University of Babylon, Iraq) Dr Roy R Marzo (Asia Metropolitan University, Malaysia) Dr. Saad Abdulmumin (Bureau for Global Health, Office of Population & Reproductive Health, USAID, USA) Dr. Roy Hendroko Setyobudi (Indonesia)

Scientific Consultant

Professor SG Ahmed (Zagaig University, Egypt)

· · · · ·

Annals of

1

Tropical Medicine Special Ssues	ATHRO
Table of Content	
Recent Trends of Research in Health Sciences in Indonesia <i>Abubakar Yaro</i>	01-02
Anticancer properties of methanolic extract of Piper crocatum leaf using BST and cytotoxicity on HeLa cell lines <i>Afrian Rosyadi,Renny Nurul Faizah,Nuri Nuri, Endah Puspitasari</i>	03-11
The impact of mother's roles towards preventing home injury in preschool children in Kuala Lumpur, Malaysia Nadeeya 'Ayn Umaisara Mohamad Nor, Rosnah Sutan	12-22
Phytochemical screening and determination of total phenolic content of Dendophthoe pentandra L. leaves ethanolic extract on mango host <i>Nia Kristiningrum,Muhammad Ridlo,Dwi Koko Pratoko</i>	23-32
Optimization of hydroxypropyl methylcellulose and sodium carboxymethyl cellulose in buccal film salbutamol sulphate Ni'matul Mauludiyah,Devi Ayu Aprillia,Viddy Agustian Rosyidi,Lusia Oktora Ruma Kumala Sari	33-49
The knowledge, attitudes and behaviors of family influence diabetic mellitus diet's compliance among elderly Ninna Rohmawati,Sulistiyani Sulistiyani,Nervian Yustiana,Karera Aryatika,Tsitsino Turkadze,Lili Zalizar	50-58
Prevalence of drug resistant of tuberculosis suspect: A district Central Java, Indonesia Noor Alis Setiyadi,Anisa Catur Wijayanti,Rezania Asyfiradayati,Alex Bagaskoro,Wahyu Widodo,Peeyush Soni	59-70
The effect of glycerin as penetration enhancer in a ketoprofen solid preparation— patch on in vitro penetration study through rat skin Pratama Ferina Nadya,Umam Choirul,Ameliana Lidya,Nurahmanto Dwi	71-83
Effects of soursop leaf extract and physical training on decreasing oxidative stress and pancreatic histopathology in diabetic rat models <i>Retno Yulianti,Citra Ayu Aprilia,Erna Harfiani,Khariri Khairi</i>	84-95
Elevated blood serum neutrophil collagenase and NADPH oxidase–1 (NOX–1) in acute coronary syndrome Suryono Suryono,I Dewa Ayu Susilawati,Hairrudin Hairrudin,Zane Vinc?vi?a-Gaile	96-104

Analytical method validation of eperisone hydrochloride in tablet dosage form by tlc–densitometry <i>Vinda Aisya Vira,Nia Kristiningrum, Aisyah Rahmatullah</i>	105-114
Analysis of increasing IFN–γ expression in mice's lung tissue infected with Mycobacterium tuberculosis by giving purple leaf methanol extract Atik Kurniawati, Lilik Maslachah,Rima Parwati Sari,Yahya Jani	115-125
Knowledge, atttitude, and action of community in disaster preparedness at the slope of Semeru Mountain, Indonesia Dewi Rokhmah, Khoiron Khoiron,Juris Burlakovs	126-135
Coronary artery disease in periodontitis rat model Dewa Ayu Susilawati, Suryono Suryono, Neira Najatus Sakinah, Maizirwan Mel	136-144
Analysis factors of direct contact by tuberculosis sufferers to higher insidence risk factor in district of Sumberjambe Region of Jember, Indonesia Ida Srisurani Wiji Astuti,Hirdes Harlan Yuanto,Karina Stankevica	145-151
A review of environmental health impact from municipal solid waste (MSW) landfill	152-159
Khoiron Khoiron,Ari Natalia Probandari,Wiwik Setyaningsih,Heru Subaris Kasjono,Roy Hendroko Setyobudi,Olga Anne	
Application of near infra red (NIR) spectroscopy and chemometrics for determination antioxidant activity of plant leaves extracts <i>Lestyo Wulandari,Nia Kristiningrum,Ekananda Putri Kartikasari,Nadya Dini</i> <i>Lestari,Yolanda Deliman</i>	160-169
Determination of classification model and phytochemical content of methanol extract of Andrographis paniculata leaves from different altitude regions using near infrared spectroscopy and chemometric <i>Lestyo Wulandari,Lucky Yuristika Prahes Kumala,Nia Kristiningrum,Yoshinta Debby</i>	170-178
STOPP/START analysis of ambulatory geriatric patients attending an internal medicine clinic in Jember, Indonesia Antonius Nugraha Widhi Pratama,Tri Rizqi Muharoma,Mariatul Kibthiyyah,Prihwanto Budi Subagijo,Elizabeth Yu Tan	179-190

Analysis factors of direct contact by tuberculosis sufferers to higher incident risk factor in district of Sumberjambe Region of Jember, Indonesia

Ida Srisurani Wiji Astuti1*, Hirdes Harlan Yuanto2, and Karina Stankevica3

¹Public Health Department of Medical Faculty of Jember University. ²Medical and Surgical Nursing Department of Institute of Health Nursing Sciences Banyuwangi. ³Department of Environmental Management

*Corresponding author: (Ida Srisurani Wiji Astuti)

Email : rani.fk@unej.ac.id

Abstract

Context: Tuberculosis in a Basic Research of Health 2018 has shown the program to reduce the growing of TB in 2013 to 2018 has the same value (0.4 %). One of the TB transmission depend on the contagious level. On adult sufferer with positive acid resistant bacilli (BTA), more infectious than the negative one even still can transmit the disease. Tb sufferer with negative culture and rongent positive is 17 %. Aims: To know the factors of spreading in higher incidence of tuberculosis, which mean the duration of direct contact with the TB's sufferer; the density of home occupancy; the history of roommate; and the behavior of ejection sputum. Settings and Design: Cross sectional approach. Methods and Material: Used questionnaires to find out the data of direct contact factors of tuberculosis on 30 people who had been infected by tuberculosis. Statistical analysis used: Chi square. Results: Bivariate analysis from duration of direct contact with TB's sufferer performed the significant level or P value 0.464. The density of home occupancy showed P value 0.04. Based on the history of roommate, P value 0.06. Behavior ejection sputum was examined with P value 0.00. Conclusions: Factors that influenced higher incidence risk in tuberculosis direct contact are the behavior of ejection sputum and the density of home occupancy. Conversely, the history of roommate and the duration of direct contact with the TB's sufferer did not prove any relation about it.

Keywords: Tuberculosis, Spreading, Higher incidence

Introduction

Basic research of health 2018 has shown the authentic data about tuberculosis (TB) prevalence. In fact, as long as the program to reduce the growing of TB in 2013 to 2018 has the same value $(0.4 \ \%)^{[1][2][4]}$. One of the TB transmission depend on the contagious level. On adult sufferer with positive acid resistant bacilli (BTA), more infectious than the negative one even still can transmit the disease. In BTA positive, the contagious level is 65 %. In BTA negative but the culture positive is 26 %. Tb sufferer with negative culture and rongent positive is 17 %^[5]. In the world, the spreading of TB from 304 childrens who had contact with adult sufferers showed 48% had positive TB ^{[8][9]}. World Health

Organization (WHO) also estimated there is 1,3 million new cases a year^[10].

This study conducted to know the factors that affected the spreading in higher incidence of tuberculosis, which mean the duration of direct contact with the TB's sufferer; the density of home occupancy; the history of roommate; and the behavior of ejection sputum.

Materials and Methods

This study used cross sectional approach to observe the sample in district of Sumberjambe region of Jember and using chi square method to analyze the data of direct contact factors that affected higher incidence risk in tuberculosis sufferer.

The sample size was 30 people who had been infected by tuberculosis. Inclusion criteria: TB sufferer with BTA \pm adult people cooperative people Exclusion criteria: people with severe ilness people with mental disease Independent variable: the direct contact with TB sufferer Dependent variable: contagious TB to the family The tools of this study used questionnaire. The questionnaire was arranged by: duration of direct contact with the TB's sufferer, the density of home occupancy, the history of roommate, and the behavior of sputum ejection.

Statistic analysis

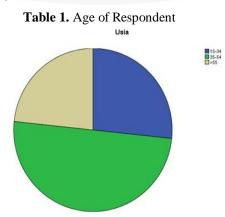
Chi square

Result

Univariate analysis

Age

The most respondent is 35 y.o to 54 y.o (15 persons from 30). It means much respondent are productive age (Table 1).



Education

Eighteen respondents (60 %) showed in elementary school for their education. The second level is in junior high school (six people) (Table 2).

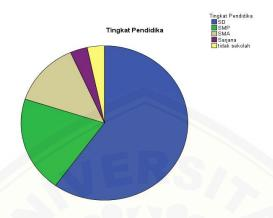
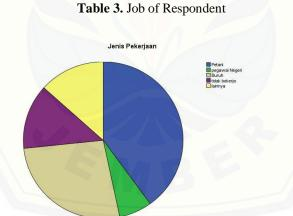


Table 2. Education of Respondent

Job

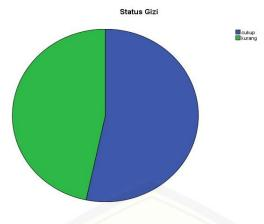
The table about job of respondent performed that most of respondent is a farmer (12 people or 40 %). Worker is in the second place (8 people or 26.7 %).



Nutritional status

The nutritional status showed that many respondent have normal nutritional status (16 people or 53.3 %). Amous 40 people or 46.7 % have bad condition in nutritional status.

Table 4. Nutritional Status of Respondent



Bivariate analysis

Direct contact

Bivariate analysis from duration of direct contact with TB's sufferer performed value 0.464.

Table 5. Direct Contact of TB ΤB OR Long of contact Total р positive < 6 bulan > 6 bulan (95 % Confident n valu Iinterval) e Yes 10 6 16 1.250 0.76 No 8 6 5 Total 18 12 14 30

Home density of occupancy

The density of home occupancy showed P value 0.04.

Table 6. History Density of Occupancy					
TB	Density of occupancy		Total	Р	OR
Positive	$< 10 \text{ m}^2 \text{ org}^{-1}$	$> 10 \ m^2 \ org^{-1}$	n	Value	(95 % Cl)
Yes	15	1	16	0.04	8.333
No	9	5	14		
Total	24	6	30		

Р

History of Roommate

Table 7. Home Density of Occupancy					
Positive	Roommate		Total	Р	OR
ТВ	Yes	No	n	Value	(95 % CI)
Yes	10	6	16	0.06	0.128
No	13	1	14		
Total	23	7	30		

Based on the history of roommate, P value showed 0.06.

Based on the history of roommate, P value showed 0.06.

Behavior of sputum ejection

Behavior ejection sputum is the lattest factor was examined with P value 0.00. It enabled occurrence of dangerous tuberculosis spreading.

Positive	Sputum ejection		Total	P	OR
ТВ	Good	Bad	n	Value	(95 % CI)
Yes	1	15	16	0.00	0.110
No	12	2	14		
Total	13	17	30		

Discussion

Factors that influenced higher incidence risk in tuberculosis direct contact are the behavior of ejection sputum and the density of home occupancy. It could happen because the bad behavior of ejection sputum affected wider distribution of germs (*Mycobacterial tuberculosis* (Zopf, 1883)). Cough has long been implicated in the production of infectious aerosol leading to transmission of tuberculosis (TB). Elucidating the role of cough in transmission depends on understanding the physical process of aerosolizing and expelling mycobacterium tuberculosis (Mtb) bacilli. In the last decade, human aerosol studies have progressed with improved precision of particle detection and greater sophistication of experimental protocols. Additionally, recent success in the direct detection of naturally generated Mtb aerosols has allowed more detailed characterization in terms of their rate of production and size distribution. TB transmission depends on the

coincidence of the site of aerosol generation with the presence of Mtb bacilli. This review will examine the evidence for site of aerosol production during cough and respiratory activities in conjunction with the characteristics of detectable Mtb aerosols and locations of tuberculosis infection. Furthermore, we propose respiratory activities that are likely to optimise aerosol sampling for investigation of transmission⁽¹²⁾. TB is an airborne disease that usually affects the lungs leading to severe coughing, fever, and chest pains. Although current research in the past four years has provided valuable insight into TB transmission, diagnosis, and treatment, much remains to be discovered to effectively decrease the incidence of and eventually eradicate TB. The disease still puts a strain on public health, being only second to HIV/AIDS in causing high mortality rates. This review will highlight the history of TB as well as provide an overview of the current literature on epidemiology, pathogenesis and the immune response, treatment, and control of TB. In this race to combat a disease that knows no boundaries, it is necessary to have a conceptual and clear understanding of TB overall with the hope of providing better treatment through novel and collaborative research and public health efforts⁽¹³⁾. The density of home occupancy also contributed when the sufferer TB's living together with the healthy people in densely population, it could make easier in spreading the disease. The determinant of pulmonal tuberculosis divided in two main variables, there are environtment and population. Environtment consists of occupational density. Population consists of gender and age. The different data showed on the study which held in Wori, Indonesia^[3], age and gender have strengthen correlation with tuberculosis than occupational density. A study on seven months of recruitment achieved sample size to test for a 33% primary effect on the primary outcome^[13], showed that the socioeconomics</sup> intervention improved TB cures rates and Tb chemoprofilaxis uptake and completion in an impoverished setting. This evidence supports implementation of recent global policy changes. Socioeconomics support is part of the recently ratified post-2015 global end TB strategy.

Conversely, from this study the history of roommate and the duration of direct contact with the TB's sufferer did not prove any relation about it.

So, it is better for next research is adding quantity of respondent to make more reliable and valid of the result.

Digital Repository Universitas Jember References

- [1] Depkes RI. 2008. Indonesian Health Profile. Departemen Kesehatan Republik Indonesia:Jakarta. <u>http://www.depkes.go.id/resources/download/pusdatin/profil-kesehatan-indonesia/profil-kesehatan-indonesia-2008.pdf</u>
- [2] Depkes RI. 2011. National Countermeasures Guideline of Tuberculosis. Dirjen Pemberantasan Penyakit Menular dan Kesehatan Lingkungan: Jakarta. <u>https://www.depkes.go.id.pusdatin</u>
- [3] Dotulong J, Sapulete M R, Kandou G D. 2015. The Relationship Between Age, Gender And Home Density Occupancy With TB Prevalence In district Wori. Journal Kedokteran Komunitas Dan Tropik. <u>http://ejournal.unsrat.ac.id</u> > index.php > JKKT > article > view
- [4] Fogel, N. 2015. Elsevier journal. Science direct.com. http://doi.org/10.1016/j.tube.2015.05.017
- [5] Hiswani. 2002.Tuberculosis is An Infectious Disease That is still being Community Problem. *Repository of University of North Sumatra*. http://repository.usu.ac.id/handle/123456789/3718
- [6] Kemenkes RI. 2018. Basic Health Research of Indonesian People. Kemenkes RI: Jakarta. <u>http://www.depkes.go.id/resources/download/pusdatin/profil-kesehatanindonesia/indonesia-health-profile-2017.pdf</u>
- [7] Kemenkes RI. 2013. Summary of Executive Data and Health Information in North Sumatra Province. Dirjen Pengendalian Lingkungan. http://www.depkes.go.id.pusdatin
- [8] Lienhardt, C., et al. 2005. Investigation of the risk factors for tuberculosis: a casecontrol study in three countries in West Africa. International Journal of Epidemiology.34(4):914-923. https://academic.oup.com/ije/article/34/4/914/692965
- [9] Notoatmodjo,S. 2010. Health Research Methodology. Jakarta : Rinekacipta. https://scholar.google.co.id//citations
- [10] Patterson, B. and Wood, R., 2019. Is cough really necessary for Tb transmission ?. Elsevier journal .sciencedirect.com. <u>http://doi.org/10.1016/j.tube.2019.05.003</u>
- [11] Rutherford, M.E., *et al.*.2012. Risk factors for Mycobacterium tuberculosis infection in Indonesian children living with a sputum smear-positive case. The International Journal of Tuberculosis and Lung Disease 2012;16(12), pp.1594-1599. <u>https://scholar.google.co.id</u>
- [12] Widoyono. 2008. The Epidemilogy, Transmission, Prevention, and Eradication of Tropical Diseases. Jakarta: Erlangga. <u>http://www.belbuk.com/penyakit</u>

- [13] Zuliana, Imelda. 2009. The Influence of Personal Characteristic, Health Services Factors and Supervisors Take medication to Medication Adherence in Pekan Labuhan Medan Public Health Center for Tuberculosis Sufferers on 2009. *Repository of University of North Sumatra*. <u>http://repository.usu.ac.id/handle/123456789/14637</u>
- [14] Wingfield T, Tovar M A, Huff D, Boccia D, Montoya R, Ramos E, Datta S, Saunders M J, Lewis J J, Gilman R H, Evans C A. 2015. A Novel Socioeconomics Intervention Improves TB Cure and Chemoprophylaxis Completion In Peruvian Shantytowns : A Randomized Controlled Evaluation. The International Journal of Tuberculosis and Lung Disease. <u>http://www.theunion.org</u> > ijtld > body > Abstract_Book_2015-web
- [15] World Health Organization. 2015. Global tuberculosis report 2015. World Health Organization. <u>http://apps.who.int>iris>handle</u>

