PROCEEDING





THE 3 rd INTERNATIONAL CONFERENCE ON ECONOMICS, BUSINESS, AND ACCOUNTING STUDIES



November 24th-25th, 2017

Faculty of Economics and Business Universitas Jember Jember-East Java Indonesia **Published by:** UPT Penerbitan Universitas Jember

The 3rd International Conference on Economics, Business, and Accounting Studies

"Social Cohesion, Public Policy Reformation, and Market Integration towards Inclusive Global Economy"

Editor:

Hadi Paramu, S.E., MBA., Ph.D Yulia Indrawati, S.E, M.Si M. Abd. Nasir, S.E., M.Sc Darwis Muhammad Ahrori, S.E.

Reviewer:

Adhitya Wardhono, S.E., M.Sc., Ph.D.

Dr. Duwi Yunitasari, SE., ME

Dr. Siswoyo Hari Santosa, S.E., M.Si

Dr. Moh. Adenan, M.M

Dr. Intan Nurul Awwaliyah, S.E., M.Sc

Dr. Diana Sulianti K. Tobing, S.E., M.Si

Dr. Endah Kurnia Lestari, S.E., M.E.

Dr. Novi Puspitasari, SE., MM

Dr. Yosefa Sayekti, SE., M.Com

ISBN:

978-602-5617-05-8

Layout and Design Cover

Hudi Dharmawan

Published by:

UPT Penerbitan Universitas Jember

Address Editor:

Jl. Kalimantan 37 Jember 68121 Telp. 0331-330224, Voip. 0319

e-mail: upt-penerbitan@unej.ac.id

All rights reserved. Except for the quotation of short passage for the purposes of criticism and review, no part of this book may be reproduced in any form or by any means, electronic, mechanical, photocopying or otherwise, without the prior permission of the publisher

The 3rd ICEBAST 2017

Faculty of Economics and Business- Universitas Jember



Foreword



"Selamat Datang"

On behalf of Faculty of Economics and Business Universitas Jember, it is great pleasure to welcome you to Jember, Indonesia, for The 3rd International Conference on Economics, Business and Accounting Studies (ICEBAST) with the main theme Social Cohesion, Public Policy Reformation, and Market Integration towards Inclusive Global Economy", in November 24th-25th, 2017.

The 3rd ICEBAST has become a regular agenda every year and commemorating the 53rd anniversary of Universitas Jember as one of the national and international reputable universities in contributing academic thinking as our motto "tradition of excellence". Faculty of

Economics and Business Universitas Jember through The 3RDICEBAST becomes an important part in developing economic dynamics by exploring in depth various issues, problems and policies in global economic challenge. Globalization provides a challenge for countries in the world to respond in changing global economy dynamics. This change not only happens to the goods and services mobility but also to the unlimited mobility of human beings that brings logical consequences in the constellation of a country's economy. Therefore, many countries are transforming not only economic but also sociocultural, security, and political system. The classic problems that still occur in the development process such as inequality, social cohesion, socio-economic impacts of population pressure, climate change, rapidly changing technology and other development issues that it gives importance of policy instruments and implementation synergies to achieve improved welfare. Therefore, in this event, together with policy makers, academicians, business managers, researchers, and students, we would like to discuss and explore in depth the ways in facing the future challenges, especially the ASEAN Economic Community (AEC).

Finally, I gratefully thanks to the committee for having made this conference successfully and for the work well done. To all sponsors, I would like to thank for your support in making this conference has become realized. Thank you for coming in this conference for all participants. I wish that you will enjoy this program and enjoy your time in Jember.

Best Wishes,

Dr. Muhammad Miqdad, S.E, M.M, Ak.CA Dean of Faculty of Economics and Business University of Jember

The 3rd International Conference on Economics, Business, and Accounting Studies

Preface



By giving thanks to Allah SWT, the 3rd International Conference on Economics, Business, and Accounting Studies (ICEBAST) themed "Social Cohesion, Public Policy Reformation, and Market Integration towards Inclusive Global Economy" can be held on 24-25 November 2017. This conference is motivated by the phenomenon of macro-economic growth trend in various countries, including in emerging market countries, which is accompanied by various inequality in the micro-economic level, either related to inequality of development or social interaction. The conference aims to get ideas, policy formulations, and synergies towards the inclusive global economy, both in the scope of economics, business, and accounting. The conference invited keynote speaker and speakers from government,

policy makers, academics, and practitioners to discuss the theme of the seminar. Keynote speaker in this conference was Prof. Dr. Mardiasmo, MBA., Akt (Vice Minister of Finance of Republic of Indonesia), Ryan Rizaldy (Deputy Director of Payment System Policy & Oversight Department, Bank Indonesia). Invited speakers were Maude Marie O Biettlot, Ph.D (Researcher and Consultant at University of Ottawa, Canada), Dr. Samsul Widodo, MA. (Directorate General for Development of Rural Areas, Ministry of Village, Development of Disadvantaged Regions, and Transmigration of Republic of Indonesia), Teguh Dartanto, Ph.D (Head of Poverty and Social Protection, Institute for Economic and Social Research, Universitas Indonesia), Dr. Sugeng (Deputy Governor of Bank Indonesia), Himawan Kusprianto (Assistant Director of Payment System Policy & Oversight Department, Bank Indonesia), Yunus Mulia (Area Head of Bank Mandiri Jember), and Mohamad Ikhsan Modjo, Ph.D (Technical Advisor for Innovative Financing at United Nations Development Programs/UNDP, Jakarta). In addition, 145 papers from academics including students were presented in this conference. The conference was attended by speakers and presenters from Indonesia, Latin America, Philippines, and Thailand.

On this occasion, the committee conveys a thank to various parties, namely:

- a. Rector of University of Jember and Dean of the Faculty of Economics and Business, University of Jember for facilitating this conference;
- b. All the committee members, reviewers, and students that have organized this event well;
- c. All presenters who have contributed and shared ideas relevant to the theme and sub-themes of this conference; and
- d. All the participants and sponsors who have participated in this conference.

Finally, the committee hopes that conference can contribute significantly to the development of economics, business, and accounting studies. Suggestions and constructive criticism are desirable for the improvement of the next-series conference in the future.

Jember, November 24th, 2017

Hadi Paramu, S.E., MBA., Ph.D Chairman of the Organizing Committee

The 3rd ICEBAST 2017

Faculty of Economics and Business- Universitas Jember



About the Conference

Over the past three decades, globalization has significantly accelerated the dynamic of the global economy and even borderless countries. The dynamic global economy occurs not only in the flow of trade of goods and services but also in the investment, business, financial system, human capital and social mobility, as well as technology. These rapidly growing activities are providing new opportunities to engage in an inclusive global economy.

However, many developed countries are experiencing slow economic growth. It is reflected in their weak output and investment, which can decrease productivity, innovation, and competitiveness in the global market. While the economy is growing in emerging countries, they are also facing the inequality in development, social cohesion, demographic pressure, climate change, and technology. Consequently, this brings new challenges to improve the instrument of policy, to maximize the synergies to face globalization, and to achieve greater prosperity.

Hence, it is important and relevant to explore issues, problems, and policies in global economic challenges. The 3rd International Conference on Economics, Business, and Accounting Studies (ICEBAST) invites the policy makers, academicians, business managers, researchers, and students to discuss and to explore in depth the ways to achieve inclusive global economy. We invite papers with the theme of "Social Cohesion and Business Innovation towards Inclusive Global Economy". The papers may include the following sub-themes, though not limited to them.

Sub-themes of the conference:

- 1. Government and economic resiliency and accountability
- 2. Agriculture economics
- 3. Environmental and sustainable economic development
- 4. Industrial economics and social welfare
- 5. Infrastructure and tourism
- 6. Corruption and economic crime
- 7. Financial inclusion (financial institution, accounting, taxes)
- 8. Financial technology
- 9. Business strategy, innovation, and entrepreneurship
- 10. Macroprudential and microprudential (financial system stability)
- 11. Human capital development
- 12. Business analytic and management accounting in digital world
- 13. International trade, investment, and economic integration
- 14. Islamic economics

The 3rd International Conference on Economics, Business, and Accounting Studies

The Committee

Person in Charge

Dr. Drs. Zainauri, M.Si

Chairman of the Committee

Hadi Paramu, S.E., MBA., Ph.D

Secretary

Dr. Duwi Yunitasari, S.E., M.E

Treasurers

Bastian Kumianto, S.H Fitri Hapsari, S.T.P

Secretarial Division

Dewi Prihatini, S.E., M.M., Ph.D Dr. Lilis Yuliati, S.E., M.Si M. Abd. Nasir, S.E., M.Sc Oktaviani Ari Wardhaningrum, S.E., M.Sc Umi Cholifah, S.H.I., M.H

Program Coordinators

Drs. Markus Apriono, M.M Drs. Marmono Singgih, M.Si Cempaka Paramita, S.E., M.Sc

Publication and Documentation

Agus Mahardiyanto, S.E., M.A Lusiana Ulfa Hardinawati, S.E.I., M.Si Nanang Samsul Arifin, S.P

General Affairs

Dr. Teguh Hadi P, M.Si Marjo Achmad Muslich Anshori

Hospitality

Dr. Ika Barokah Suryaningsih, S.E., M.M Dr. Regina Niken W., S.E., M.Si

Committee Members

Dr. Sebastiana Viphindrartin, M.Kes Dr. Handriyono, M.Si Dr. Yosefa Sayekti, S.E., M.Com



The Speakers



Keynote Speaker: **Prof. Dr. Mardiasmo, MBA., Akt**Vice Minister of Finance of Republic of Indonesia

Invited Speakers:



Ryan RizaldyDeputy Director of Payment System Policy & Oversight Department,
Bank Indonesia

Drs. Samsul Widodo, MA.

Directorate General for Development of Rural Areas,
Ministry of Village, Development of Disadvantaged Regions, and Transmigration
of Republic of Indonesia





Teguh Dartanto, Ph.DHead of Poverty and Social Protection,
Institute for Economic and Social Research, Universitas Indonesia

The 3rd International Conference on Economics, Business, and Accounting Studies



Maude Marie O Biettlot, Ph.D

Researcher and Consultant at University of Ottawa, Canada
Consultant for United Nations Development Programs (UNDP) on the implementation of an integrated policy

Himawan Kusprianto Assistant Director of Payment System Policy & Oversight Department, Bank Indonesia





Yunus Mulia Area Head of Bank Mandiri Jember

Mohamad Ikhsan Modjo, Ph.D.Technical Advisor for Innovative Financing at United Nations Development Programs (UNDP), Jakarta



Digital Repository Universitas Jember The 3rd ICEBAST 2017

Faculty of Economics and Business- Universitas Jember



Table of Contents

Foreword	
Preface	
About the Conference	
The Committee The Speakers	
Table of Contents	
Table of contents	A
GENERAL TOPICS GOVERNMENT AND ECONOMIC RESILIENCY AND ACCOUNTABILITY	
The Effect of Intellectual Capital on Financial Performance of Companies in Indonesia: The Mediating Effects of Competitive Adva Andi Wijayanto, Suhadak, Moch. Dzulkirom, and Nila Firdausi Nuzula	ntage
Inflation Phenomenon in Indonesia Irma Febriana M.K., Nairobi, and Siska Sukasna	Error! Bookmark not defined.
Formation of Views and Interests to The Accountants Profession Students of Jember University Force of 2016 Using Structuration Th Munadzir Ahsan Al Ghofiqi	eory Analysis
The Role of <i>DESBUMI</i> in Family Welfare Enhancement for Former Dempok Village Wuluhan Sub-District Jember Regency	
Sangidatus Sholiha	
Changes in Economic Structure of East Java and The Policy of East Java Nian Riawati	
The Analysis of local Government Expenditure Efficiency and Its Imp Indonesia	
Faisol	Error! Bookmark not defined.
The Exploration of Autonomy Support in Lecturer Context Devani Laksmi Indyastuti	Error! Bookmark not defined.
Determinant Debt Policy (Study in Manufacturing Company Subsec Indonesian Stock Exchange)	tors Food and Drink List in
Denok Pratiwi, Isti Fadah, Nurhayati, and Yustri Baihaqi	Error! Bookmark not defined.
Corporate Governance of Selected Publicly Listed Philippine Hotels Challoner A. Matero, Marie Jane Jumawan Matero, and Eleanor D. Paclijan.	Error! Bookmark not defined.
AGRICULTURE ECONOMICS ENVIRONMENTAL AND SUSTAINABLE ECONOMIC DEVELOPMENT	
Policy Implementation of Agricultural Warehouse Receipt System East Java	of Agricultural Products in
Sulistyaningsih, Rudi Wibowo, Evita Soliha Hani, and Yuli Hariyati	Error! Bookmark not defined.
The Projection of the Development of Folks' Farm as the Concept of to Increase Economic Benefits of Small-Scale Livestock Business Halim Ahmad, Muhammad Musyafi'i Huda, Yunus Adi Julianto, and Monita Januar	
•	
Marketing Strategy for Tobacco and Its Industrial Products to Facin Anti-Tobacco Campaign	
Iryono	Error! Bookmark not defined.

The 3rd International Conference on Economics, Business, and Accounting Studies

Empirical Study of Export Competitiveness of Agricultural Products in ASEAN 3: Revealed Comparative Advantage (RCA) Approach Chanpitaksa Nutjaree, Alexandra Barbaso, Nofita Wulansari, and M. Fahri Priambudi Error! Bookmark not defined.
Impact of Agriculture Productivity on Economics Growth: A Case Study of ASEAN-3 Pannawadee Radinghin, Shania Temeña, and Badara Shofi Dana Error! Bookmark not defined.
The Dynamics of Institutional Arrangement for Improving Export Competitiveness of Besuki Na-Oogst Tobacco in Jember Regency Indonesia Adhitya Wardhono, Josi Ali Arifandi, and Yulia Indrawati
The Implementation of Drinking Water Supply System in Regional Autonomy Era Wasifah Hanim Error! Bookmark not defined.
INDUSTRIAL ECONOMICS AND SOCIAL WELFARE INFRASTRUCTURE AND TOURISM BUSINESS STRATEGY, INNOVATION, AND ENTREPRENEURSHIP
The Impact of Capital Expenditure, Investment, and Labor Force on Economic Growth In South Kalimantan Muzdalifah and Syahrituah Siregar Error! Bookmark not defined.
The Spatial Distribution of Indonesia's Manufacturing Industries: An Exploratory Spatial Data Analysis Edy Santoso and Regina N. Wilantari
Good Corporate Governance (GCG) in Municipally Owned Company (MOC) in South Kalimantan Fifi Swandari and Abdul Hadi
The Tourism Economic Impact From Applied of Community Based Tourism Concept (Study in Kuin Tourism Village Banjarmasin, South Kalimantan) Dewi Rahayu, Ika Chandriyanti, and Noor Rahmini
Local Wisdom as the Source of the New Economy: A Case Study of Dangean, Gedangan Village, Boyolali Regency Bayu Grendo Sigarete, Varid Adi Kurniawan, and Muhammad Atok Ilah Error! Bookmark not defined.
Analysis of Potential, Problem, and Development Strategy of MSMEs Tenun Ikat Kediri Subagyo and Gesty Ernestivita
The Moderating Effect of Dividen and Ownership Structure on the Relationship between Free Cash Flow and Enterprise Value Zaki Fakhroni and Indra Suyoto Kurniawan
FINANCIAL INCLUSION (FINANCIAL INSTITUTION, ACCOUNTING, TAXES) FINANCIAL TECHNOLOGY MACROPRUDENTIAL AND MICROPRUDENTIAL (FINANCIAL SYSTEM STABILITY) BUSINESS ANALYTIC AND MANAGEMENT ACCOUNTING IN DIGITAL WORLD INTERNATIONAL TRADE, INVESTMENT, AND ECONOMIC INTEGRATION
Financial System and Economic Growth of Emerging Market Countries in ASEAN Ika Wahyu Cahyani, Regina Niken Wilantari, and Endah Kurnia LestariError! Bookmark not defined.
Exploring The Nexus Between Micro Small Medium Enterprise, Financial Inclusion, and Economic Growth In ASEAN 3 Pagii Tirta Nigyana Butra Shanaish Maria Ameros and Ellizor Ion Ezzak Cababus. Front Bookmark not defined
Panji Tirta Nirwana Putra, Shanaiah Marie Amores, and Ellizer Jan Ezack Cabahug Error! Bookmark not defined. The Dynamics of Capital Flow and Procyclicality of Financial Stability System in ASEAN+3 Yulia Indrawati, Adhitya Wardhono, Ciplis Gema Qo'riah, and M.Abd.Nasir Error! Bookmark not defined.

Digital Repository Universitas Jember The 3rd ICEBAST 2017

Faculty of Economics and Business- Universitas Jember



Influence the Quality of the System and the Quality of The Information	mation on E- Filing Users
Mar'atus Solikah and Dian Kusumaningtyas	Error! Bookmark not defined.
The Analysis of Indonesian Economic and Global Uncertainty: A Approach	Vector Auto Regression
Darwis Muhammad Ahrori and Lucik	Error! Bookmark not defined.
HUMAN CAPITAL DEVELOPMENT	_
Causes and Solution to Reduce Unemployment Vocational School Gra Nur Anita Yunikawati, Putra Hilmi Prayitno, Magistyo P Purboyo, Ni'matul Istiqoma Error! Bookmark not defined.	
Sanitair Malang Industry Center: Optimizing of Implementation Cre Economic Inequality in Indonesia	_
Muhammad Akhyar and Nuroniatul Khusnia	
An Analysis of Factors Affecting Circular Migration Interest of Residon Jembrana Regency of Bali Province	
Anifatul Hanim, Sudaryanto, Ida Wahyuni, and Ivana RD	Error! Bookmark not defined.
The Impact of Infrastructure on Strategic Sectors Expenses for Pover Ati Musaiyaroh and Suryaning Bawono	
Social Capital Agricultural in ASEAN 3 (Indonesia, Philippines, and T Antonette Kay P. Gabuya, Akkarawin Kareesor, and Alvin Dwi Hariyono Dede Cristan	
Human Capital Investment on Industrial Productivity In Indonesia Faisol and Suhardi,	Error! Bookmark not defined.
Model for Handling Disadvantaged Village in Facing The Vicious Circl District (Case Study in Besuki Village)	
Tria Apriliana and Irena Paramita Pramono	Error! Bookmark not defined.
CORRUPTION AND ECONOMIC CRIME ISLAMIC ECONOMICS	
Zakah for Water: An Alternative Source of Funding for Sustainable A Marga Gumelar	
Factors Influencing Customers in Using Islamic Banking Service Elanna Heidi Christanti, Dwi Wulandari, Bagus Shandy Narmaditya, and Sugeng Hadi defined.	UtomoError! Bookmark not
Conventional Accounting Versus Sharia Accounting: Reconciliation Spiritual Meaning	
Sandra Iriawan	Error! Bookmark not defined.
Sharia Fraud Model: the Fraud in The Circle of Faith Abd. Mujib	Error! Bookmark not defined.





THE SPATIAL DISTRIBUTION OF INDONESIA'S MANUFACTURING INDUSTRIES: AN EXPLORATORY SPATIAL DATA ANALYSIS

Edy Santoso* and Regina N. Wilantari

University of Jember, Jl. Kalimantan No. 37, Jember 68121, Indonesia

*Corresponding author. Tel.: +62-331-332150; fax: +62-331-332150 E-mail address: edysantoso@unej.ac.id

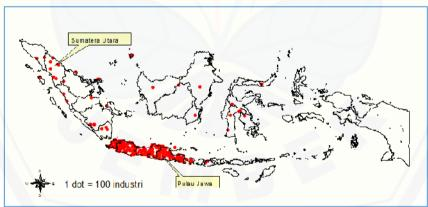
Abstract

The issues of spatial distribution of manufacturing industries are important to economic policy. In this paper we contribute to the empirical literature on the spatial distribution of manufacturing sector by taking spatial dependence among region units explicitly into account. The main objective of this paper is to analyze the space-time dynamics of spatial distribution of manufacturing industries in Indonesia. For the methodology, Exploratory Spatial Data Analysis (ESDA) Global Moran's *I* was used to determine the general level of spatial autocorrelation in the data based on the province level of manufacturing industries establishments data for the year 2006 to 2015. The results show strong evidences of global spatial autocorrelation in the distribution of manufacturing industries in Indonesia. The result shows that the distribution of Indonesia's manufacturing industries are unevenly distributed. The Moran's I statistic analysis, indicates a strong positive spatial autocorrelation in research area and discribes the phenomenon pattern expressed is clustered. A high concentration of manufacturing industries is seen in the several provinces only, as well as in Java island. The moran's I are tend to decrease along the periode of study. From the LISA, we can ascertain that there was statistically significant high clustering. Only some provinces really show significant clustering and these provinces are West Java, Banten, DKI Jakarta, Central Java, and East Java.

Keyword: Spatial Distribution, Manufacturing Industries, ESDA, Spatial Autocorrelation, LISA

INTRODUCTION

The main feature of geographically economic activity is concentration and unevenness. The concentration of spatial economic activity indicates that industrialization is a selective process and occurs only in certain cases when viewed in geographical terms. For example, in the United States, the majority of the manufacturing industry is concentrated in a Northeast and Upper Midwest location known as manufacturing belt. Then the manufacturing industry in the United States moved from the northern region to other country and certain areas of the southern region have become very specialized in manufacturing and referred to as the new manufacturing belt [1]. Similar industrial spatial concentrations are also found Axial Belt industrial estate in UK and Ruhr manufacturing belts in Germany [2].



Source: Calculated from BPS, Industrial Survey

Figure 1. Distribution of Indonesia's Manufacturing Industry, 2015

The same phenomena can also be found in Indonesia, industrial development and economic activities in Indonesia for more than the last three decades is unevenly distributed. Indonesia's manufacturing industry has tended to be spatially concentrated in Java since the 1970 [3, 4]. According to [5], the manufacturing industry was spatially concentrated in Java since the 1970, although in the late 1980 it shifted to Sumatra and Bali. Spatially concentrated industries, especially for large and medium manufacturing industries. This was due to a series of deregulation and liberalization in mid-1980. In addition, this spatial concentrated was also caused by the infrastructure and labor accumulated in some certain areas, especially Java [6]. Spatial concentrations also can be found in most developing countries where population and industrial distribution are concentrated in large cities such as Bangkok, New Delhi, Sao paulo and Jakarta which mark a spatial system based on capital and labor accumulation in urban agglomeration [7].

131 ISBN: 978-602-5617-05-8

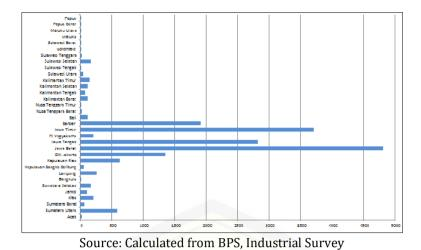


Figure 2. Labor Growth of Manufacturing Industry by Province (000 people), 2011-2014

Figure 2 shows that an interregional disparities associated with manufacturing industry for the growth of manufacturing labor for the year 2011-2014. The largest labor growth of manufacturing industry is dominated by the provinces that became the center of manufacturing industry in Indonesia, mostly found in Java. These provinces are Banten Province, East Java, Central Java, West Java, and DKI Jakarta. For the province outer of Java Island, there are North Sumatra Province and Riau Islands Province. Hence, it can be concluded that the growth of labor of manufacturing industry in Indonesia is linear with spatial concentration of manufacturing industry. This means that high labor growth occurs in provinces that do have a high concentration of manufacturing industry activity (see figure 1).

The concentration of spatial economic activity, especially in the manufacturing industry, has become an interesting phenomenon to be analyzed. For the manufacturing industry, spatial concentrations are determined by wage costs, transportation costs and market access and the externalities of spatial concentration associated with saving localization and saving urbanization. Uneven distribution of resources leads to disparities in spatial industrial concentrations between regions. The inequality of this resource is reflected in the concentration of economic activity occurring in certain areas only. A region where the concentration of economic activity occurs benefits (a so-called agglomeration economies). As a result the industry will move and be spatially concentrated in areas that can benefit from the geographic proximity of economic activity. Instead the industry will leave areas that are no longer able to provide benefits from the geographic proximity of economic activity.

The concentration of spatial economic activity can be understood by the location theory approach. The purpose of the location theory is to determine the reasons and explain why certain factors are important for one industry but not for other industries [8]. It also involves the principle of substitution, in which the industry chooses a location from some alternative location, which in economic theory, is similar to the problem of how to replace labor production factors with capital or land and vice versa. Many factors are considered in relation to the determination of the appropriate location for the industry. These factors vary depending on the peculiarities of an industry [9]. Generally speaking location theory is broadly divided into three theoretical schools [10], which include: Neo-classical theory, New trade theory, and New Economic Geography (NEG). Neo-Classical theory is characterized by perfect competition, homogenous products and non-increasing returns to scale [10]. This theory indicates that the location of an industry is determined exogenously, by the so called *first nature* (term used by [11] and [12], which indicates a given spatial distribution of natural endowments, climate, technology, and factors of production. Conversely, in the NEG theory, location is determined endogenously, by *second nature* where spatial distribution of economic activities is independent from natural advantage. The concept of *second nature* is characterized by mobility of production factors and/or firms, pecuniary and technical externalities, and input-output linkages [10].

The present study focuses on spatial exploratory analysis of Indonesia's manufacturing industries. Spatial exploratory analysis of industry location will aid in capturing important intangible aspects concerning spatial dependence and heterogeneity, which was not acknowledged by most of the previous studies. This spatial analysis can also identify some of manfacturing industries that may clustered or randomly distributed. Analyzing these spatial concepts and location factors will aid state and local economic development agencies in designing strategies to better retain and attract manufacturing industries and their clusters, which in turn will boost their economy and provide employment opportunities for local residents. The primary objective of this paper is to evaluate the presence and extent of manufacturing industries spatial correlation for province level data. This objective is achieved by utilizing Global Moran's I Statistic and Local Indicators of Spatial Association (LISA) statistics.

METHODS

[13] noted that traditionally, each of economies is assumed as independent unit, and has ignored the possibility of space interactions across regions. [14] stated that everything is related to everything else, but near things are more related than distant things. Since, data obtained from points in space are generally associated with spatial dependence and heterogeneity [15, 16]. Spatial dependence indicates that observations at a particular location depend on observations at other locations. This spatial dependence in some instances is also expressed as spatial autocorrelation [15]. Conversely, spatial heterogeneity refers to variations in spatial structure in the form of nonconstant error variance or model estimates [15]. Many economists have been interested in the use of spatial econometrics in a regional economic studies. One of the advantages of this method is its ablity to capture the spatial effect or spatial relationship in a geographical economies. Spatial effects are important in explaining spatial distribution of economic activities, however it has been largerly ignored in the traditional economic literature that pool data for large samples of countries or regions. This study analyse an exploratory spatial data associated with spatial distribution of Indonesia's manufacturing industries, which examines whether a phenomenon pattern expressed is clustered, dispersed, or random. Using manufacturing industries establishments for periode 2007-2014. To achieve the objectives, we were used Global Moran's I Statistic and Local Indicators of Spatial Association (LISA) statistics. The brief explanation for each method as follows:

1. Global Moran's I

The spatial association of data collected from points in space is tested using a Global Moran's I, which measures similarities and dissimilarities in observations across space [15]. Moran's I is a test for spatial autocorrelation, which examines whether a phenomenon pattern expressed is clustered, dispersed, or random (Stieve, 2012). For the number of establishments y, Moran's I is:

The indicates elements
$$y_i$$
, which is it is:
$$I = \left(\frac{n}{\sum_i \sum_j w_{ij}}\right) \times \left(\frac{\sum_i \sum_j (y_i - \mu)(y_j - \mu)}{\sum_i (y_i - \mu)^2}\right)$$
(1)

where w_{ij} indicates elements of the spatial weight matrix $\textbf{\textit{W}}$ (distance/contiguity weight matrix) between two points (i and j), μ the mean of all y observations, and i, j = 1,...,n. In general, a Moran's Index value near +1.0 indicates clustering while an index value near -1.0 indicates dispersion. A positive and significant value for Moran's I indicate positive spatial correlation, showing that provinces have a high or low number of establishments similar to their neighbouring province. Conversely, a negative and significant value for Moran's I indicates negative spatial correlation, showing that provinces have high or low number of establishments unlike neighbouring provinces [17]. The study calculate's Moran's I for the number of manufacturing industries across 33 province in Indonesia for the year 2006-2015, by employing GeoDa, a spatial data analysis software.

2. Local Indicators of Spatial Association (LISA)

In the case of uneven spatial clustering, global spatial indicators such as Moran's I are found to be less useful. This resulted in a new general class of local spatial indicators such as Local Indicators of Spatial Association (LISA, also known as Local Moran) statistics developed by [15] are designed to test individual sites for membership in clusters, which measures the contribution of individual provinces to the global Moran's I statistic [15]. Local Moran's I is useful for showing places where significant spatial autocorrelation exists and designed to test individual sites for membership in clusters. The LISA statistic is calculated for the $i_{\rm th}$ province as:

$$I_i = z_i \sum_j w_{ij} z_j \tag{2}$$

where w_{ij} indicates elements of the spatial weight matrix \boldsymbol{W} (distance/contiguity weight matrix) between two points (i and j), z_i and z_j indicates the standardized number of establishments for province i and j, respectively. The sum of LISA ($\sum_i I_i$) for all observations is proportional to global Moran's I, implying that LISA

statistic can be interpreted as indicators of local spatial clusters and as diagnostics for local instability (spatial outliers) [15].

The LISA cluster map indicates the locations with a significant Local Moran statistic classified by type of spatial correlation: (a) high-high association (HH), a province with many manufacturing industries has neighboring province with many manufacturing industries; (b) low-low association (LL), a province with few manufacturing industries has neighboring province with few manufacturing industries; (c) low-high association (LH), a province with few manufacturing industries; and (d) high-low association (HL), a province with many manufacturing industries has neighboring province with few

manufacturing industries. The HH and LL locations suggests clustering of similar values (positive spatial correlation), whereas the HL and LH locations indicate spatial outliers (negative spatial correlation) [15].

FINDINGS AND ARGUMENT

Uneven distribution of resources can lead to disparities in the economic development between regions. The inequality of this resource is reflected on concentration of economic activities occurring on certain region. A region with a concentration of manufacturing industry would be growing faster than a region with no a concentration of manufacturing industry. The figure 1 illustrates that the spatial distribution of manufacturing industries in Indonesia for the year 2015 is unevenly distributed, which is some provinces becoming central to this distribution of industries. Provinces with high concentrations of industries are dominated by provinces in Java Island such as Banten, West Java, DKI Jakarta, Central Java, and East Java. Some provinces outside of Java island also have a high concentration of industries, these provinces are North Sumatra and Riau Islands. Hence, it can be concluded that the distribution of manufacturing industry in Indonesia is unequally distributed and still concentrated in Java Island.

Spatial Exploratory Analysis

The spatial distribution of manufacturing industries for the year 2015 is presented in figure 3. The figure illustrates that the distribution of Indonesia's manufacturing industries is unevenly distributed for all 33 provinces. Mostly, the manufacturing industries are located in Province of Banten, West Java, DKI Jakarta, Central Java, East Java, and North Sumatra, where most of these provinces are located in Java Island. As a result, a high concentration of manufacturing industries is seen in the Java Island. This implies that the Indonesia's manufacturing industries shows a spatial pattern and it is not independently distributed over space.

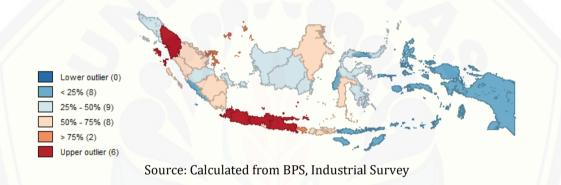


Figure 3. The Spatial Distribution of Indonesia's Manufacturing Industries, 2015

To prove that the Indonesia's manufacturing industries are not independently distributed over space. we could use the Global Moran's I. This index analyze spatial dependence (autocorrelation) of manufacturing industries establishments acrooss regions (provinces).

Global Moran's I

The spatial association of manufacturing industries is tested using a global Moran's I, which measures similarities and dissimilarities in manufacturing industries across neighbouring counties [19]. A positive and significant value for Moran's I indicate positive spatial correlation, showing that province with a high or low numbers of manufacturing industries are similar to their neighbouring province. Conversely, a negative and significant value for Moran's I indicates negative spatial correlation, showing that province with a high or low number of manufacturing industries are unlike their neighbouring province. We calculate Moran's I for the number of manufacturing industries establishments across all contiguous Indonesia's provinces for the year 2015, by employing GeoDa, spatial data analysis software. The Moran's I statistic is equal to 0.581859, indicating a strong positive spatial relationship (autocorrelation) in my research area and shows that the phenomenon pattern expressed is clustered. But, it is significant? Use pseudo p-value in the randomization for reporting p-value, we get $\rho = 0.002$, so it's definitely significant.

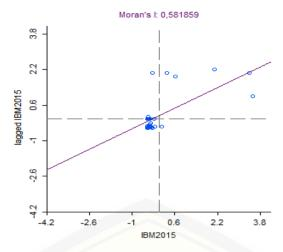


Figure 4. Global Moran's I Scatter Plots of Indonesia's Manufacturing Industries, 2015

How about the patern of the Moran's I for Indonesia's manufacturing industri? Figure 5 shows the global Moran's I statistic for spatial distribution of manufacturing industries in Indonesia for the year 2006 to 2015 using the spatial weight matrix. The values of global Moran's I statistic show a downward trend from 2006 to 2015 and significant positive spatial autocorrelation. The results suggest that the locations of province with high or low the number of manufacturing industries are clustered, and the spatial pattern has a developing trend of decrease spatial autocorrelation.

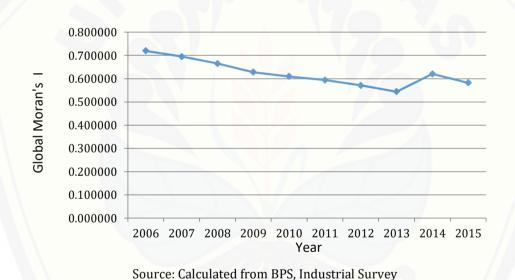


Figure 5. The chart of Moran's I statistics for Indonesia's Manufacturing Industries, 2006-2015

The Moran's I is a global statistic. Hence, we know there is clustering going on in the research area, but we do not know exactly where clustering exist. To investigate further, we would do a Local Indicators of Spatial Association (LISA). This test not only tests for regional clustering, it can also show the presence of significant spatial clusters or outlier.

Local Indicators of Spatial Association (LISA)

Moran's *I* gives us a global statistic, and a single result to assess the spatial association pattern for the entire study area. Therefore, it cannot identify the regions contributing more to the results of global spatial autocorrelation, and detect the hot spot or a typical localization. In order to solve these problems, the Moran scatter plot and Local Indicators of Spatial Association (LISA, also known as Local Moran) are adopted. LISA statistics was developed by [19], which measures the contribution of individual province to the global Moran's I statistic. Local Moran's I useful for showing places where significant spatial autocorrelation exists.

The figure 3 shows a high concentration of manufacturing industries is seen in the several provinces, as well as in java island. This implies that, the Indonesia's manufacturing industries exhibits a spatial pattern and it is not independently distributed over space.

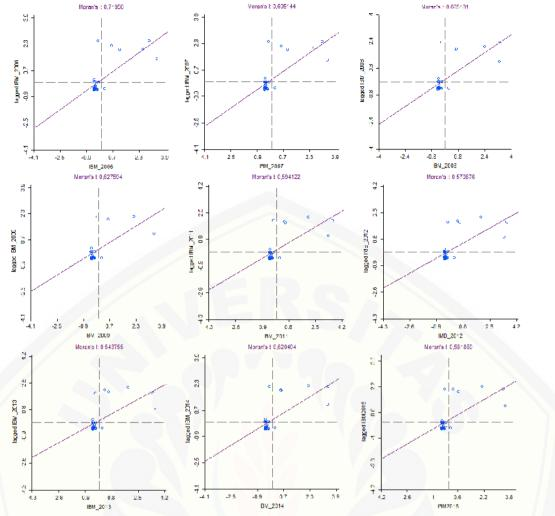


Figure 6. Local Moran's I scatter plot for Indonesia's Manufacturing Industries, 2006-2015

The HH and LL locations suggests clustering of similar values (positive spatial correlation), whereas the HL and LH locations indicate spatial outliers (negative spatial correlation) [19]. A positive and high autocorrelation is found in some provinces really show significant clustering. Figure 6 indicates locations with a significant Local Moran statistic for the year 2006 to 2015. It illustrates that no significant changes for HH location for along research period. Provinces of West Java, Banten, DKI Jakarta, Central Java, and East Java still have the most significant manufacturing industrial clusters among all Indonesia Provinces. So, it can be concluded that along the periode of study, the provinces which is have significant manufacturing industrial clusters are the same, these provinces are West Java, Banten, DKI Jakarta, Central Java, and East Java. although, the moran's I tend to decrease along the year 2006-2015.

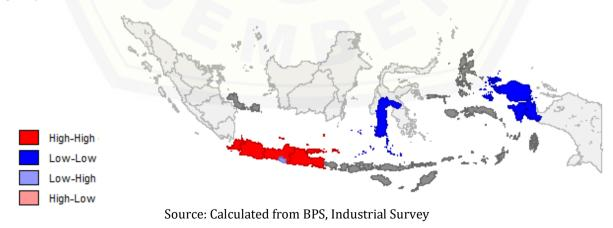


Figure 7. Local Indicator of Spatial Association (LISA) Cluster Map for Manufacturing Industries, 2006

The Spatial Distribution propogata Repository Universitas Jember

The LISA Cluster Map shows that how the attribute industries clusters. The red color show the tracts where high rate cluster with high rates, and blue shows where low rates cluster with low rates. Figure 7 and figure 8, we could see there is a cluster of high industries cluster and cluster of lower industries. For the year of 2006 and 2015, A high cluster (HH) industries occurs in five provinces, these provinces are West Java, Banten, DKI Jakarta, Central Java, and East Java. For outer java, there is no high cluster (HH) industries for any province.



Figure 8. Local Indicator of Spatial Association (LISA) Cluster Map for Manufacturing Industries, 2015

CONCLUSION

This study analysis an exploratory spatial data associated with spatial distribution of Indonesia's manufacturing industries, which examines whether a phenomenon pattern expressed is clustered, dispersed, or random. In this paper we contribute to the empirical literature on the spatial distribution of manufacturing sector by taking spatial dependence among region units explicitly into account. We apply an approach that considers simultaneously geographical concentration and spatial dependence to characterize the spatial distribution of manufacturing industries. The result from the Moran's I statistic analysis, indicating a strong positive spatial relationship (autocorrelation) in research area and shows that the phenomenon pattern for the distribution of manufacturing industries expressed is clustered, and a high concentration of manufacturing industries based is seen in the several provinces, as well as in java island. Report at least the moran's I are tend to decrease along the periode of study. From the LISA, we can ascertain that there was statistically significant high clustering in Indonesia. Only some provinces really show significant industrial clustering and these provinces are West Java, Banten, DKI Jakarta, Central Java, and East Java.

The findings are not only strengthened the regional economic theory especially the economic geography theory, but also important to develop a policy recommendation due to industrial development planning. As a policy implication, the analyse showed that spatial dependence across regions was matter and in other side will be beneficial for the economic growth of the regions. It implied that all regions need to cooperate due to economic integration.

For future research, it might be interesting to develop model take into account some variables which influence to spatial distribution of manufacturing industries. Hence, the model can be able to explain the spatial distribution of manufacturing industries process.

REFERENCES

- [1] J. H. Thomas and J.J. Stevens. (2003) Spatial Distribution of Economics Activities in North America. Handbook of Regional and Urban Economic: Cities and Geography. Vol. 4. North Holand. 2003.
- [2] Roger Hayter. (2000). The Dynamics of Industrial Location: The Factory, The Firm and The Production System. John Wiley and Sons Ltd. West Sussex. England, 2000.
- [3] Iwan Jaya Aziz, Iwan. (1994). Ilmu Ekonomi Regional dan Beberapa Aplikasinya di Indonesia (Regional Economics and Its Some Applications in Indonesia). Lembaga Penerbit Fakultas Ekonomi Universitas Indonesia, Jakarta ,1994.
- [4] Hall Hill. (1997). Indonesia's Industrial Transformation. Singapore: Institute of Southeast Asian Studies, 1997.
- [5] M. Kuncoro. 2012. Ekonomika Aglomerasi: Dinamika dan Dimensi Spasial Kluster Industri di Indonesia. UPP STIM YKPN, Yogyakarta, 2012.
- [6] Wahyuddin. (2004) Industri dan Orientasi Ekspor Dinamika dan Analisis Spasial. Universitas Muhamadiyah Surakarta, 2004.

Digital Repository Universitas Edward Regina N. Wilantari

- [7] M. Kuncoro. (2002), Analisis Spasial dan Regional: Studi Aglomerasi dan Kluster Industri.. UPP AMP YKPN. Yogyakarta, 2002.
- [8] Melvin L. Greenhut. (1982). Plant Location in Theory and in Practise, the Economics of Space. The Theory of Least-Cost Location, Chapter one. Greenwood Press, Publishers, 1982.
- [9] P. R. Sambidi. (2007). Spatial Econometric Analysis of Agglomeration Economies Associated With The Geographical Distribution of The U.S. Biotech Industry. A Dissertation. The Graduate Faculty of the Louisiana State University and Agricultural and Mechanical College, 2007.
- [10] M. Brülhart. 1998. Economic Geography, Industry Location, and Trade: The Evidence. World Economy 21, 1998, pp.775 802.
- [11] William Cronon. (1991). Nature's Metropolis: Chicago and the Great West. New York: Norton, 1991.
- [12] P. Krugman. (1993). First nature, second nature, and metropolitan location. Journal of Regional Science 33, 1993, pp. 129-14.
- [13] Sergio Rey and B. Montouri. 1999. US Regional Convergence: A Spatial Econometric Perspective. Regional Studies **33**, 1999, pp. 148-156.
- [14] Tobler. (1979). Cellular Geography, Philosophy in Geography. Reidel, Dordrecht, 1979, pp. 379-386.
- [15] Luc Anselin. (1988). Spatial Econometrics Methods and Models. Kluwer Academics Publishers, Dordrecht, 1988.
- [16] J. P. LeSage. (1999). The Theory and Practice of Spatial Econometrics. Unpublished, Dept. of Econ., University of Toledo, 1999.
- [17] Andrada Pacheco L and Timothy J. Tyrrell. (2002). Testing Spatial Patterns and Growth Spillover Effects in Clusters of Cities. Journal of Geographical Systems 4, 2002, pp. 275-285.
- [18] L. Anselin. (1995). Local indicators of spatial association LISA. Geographical Analysis, 27. 1995, pp. 93-115.