
ISBN: 978-602-60569-5-5






PROCEEDINGS

The 1st International Basic Science Conference 2016 TOWARDS THE EXTENDED USE OF BASIC SCIENCE FOR ENHANCING HEALTH, ENVIRONMENT, ENERGY, AND BIOTECHNOLOGY University of Jember, September 26 - 27, 2016





HOME / ARCHIVES / 2016: Proceeding The 1st International Basic Science Conference



Proceeding of 1st International Basic Science Conference (1st-IBSC) 2016

ISBN: 978-602-60569-5-5

Presented articles on proceeding 1st International Basic Science Conference

"Towards The Extended Use Of Basic Science For Enhancing Health, Environment, Energy, And Biotechnology"

26-27th September 2016, University of Jember, Indonesia

PUBLISHED: 2017-08-22

GENERAL

Community Strategy for Managing Tropical Forest Resources in The Areaof Cagar Alam Pulau Sempu (Nature Reserve of Sempu Island)

Lely Mardiyanti, Rifalatul Isnaini, Sueb Sueb 2-6

🔁 PDF

BIOREDUCTION ADSORBENT (BIOSORBENT): RECOVERY TECHNOLOGY OF HEAVY METAL POLLUTION (CADMIUM/CD) IN POLLUTED LAPINDO WATER SOURCES USING BACTERIA AND DURIAN LEATHER

Sueb Sueb, Eka Imbia Agus Diartika, Khasanah Sripalupi, Achib Irmawati 7-9

D PDF

COMPARATIVE STUDY OF THE MANAGEMENT OF VANAME SHRIMP (LITOPENAEUS VANNAMEI) BASED ON DEMOGRAPHIC FACTORS AT MOLANG BEACH TULUNGAGUNG

Firda Ama Zulfia, Ika Airin Nur Rohmadhani, Nova Yesika Gultom, Sueb Sueb

🔁 PDF

ANALYSIS OF THE INFLUENCE OF PUBLIC PARTICIPATION IN THE MANAGEMENT OF RESOURCES SUSTAINABLE WATER MALANG DISTRICT

Ahmad Kamal Sudrajat, Dewi Nur Arasy, Daning Nindya Fitri Arianti, Sueb Sueb

D PDF

CONSERVATION COCCINELLA SP. AS PREDATOR OF GREEN PEACH APHID MYZUS PERSICAE SULZER ON POTATO INTERCROPPING

Lamria Sidauruk

16-18

D PDF

THE EFFECT OF MYCORRHIZAL INOCULANT AND COMPOST OF VOLCANIC ASH ON GROWTH AND YIELD OF CHILLI (CAPSICUM ANNUM L.)

Ernitha Panjaitan, Nur Syntha Napitupulu, Ezra Matondang 19-22

THE POTENTIAL OF ARTHROPODE DIVERSITY FOR ECOTOURISM DEVELOPMENT IN WONOREJO MANGROVE ECOSYSTEM, SURABAYA

Nova Maulidina Ashuri, Abdul Azis, Noor Nailis Sa'adah 23-26

D PDF

THE EFFECTS OF WATER FRACTION OF BITTER MELON (MOMORDICA CHARANTIA) LEAF EXTRACT IN MAMMARY GLAND DEVELOPMENT OF BALB/C MICE (MUS MUSCULUS) WITH HISTOLOGICAL AND MOLECULAR BIOLOGICAL ANALYSIS OF PROTEIN APPROACHES

Nur Hayati, Afifah Nur Aini, Nafisatuzzamrudah Nafisatuzzamrudah, Umie Lestari 27-29

D PDF

COMPETITIVENESS AND POTENTIAL OF SHEEP LIVESTOCK AS SOURCE INCREASING INCOME AND PROVIDER OF MEAT ANIMAL IN NORTH SUMATRA

Sarim Sembiring 30-31

PDF

MORPHOLOGICAL AND PHYSIOLOGICAL CHARACTERS OF CASSAVA (MANIHOT ESCULENTA CRANTZ) WHICH WET TOLERANT

Rahmawati Rahmawati, Tri Agus Siswoyo, Didik Puji Restanto, Sri Hartatik, Sigit Soeparjono, Sholeh Avivi 32-35

D PDF

THE EFFECT OF SOY TEMPEH FLOUR EXTRACT ON VAGINA HISTOLOGICAL STRUCTURE OF SWISS WEBSTER OVARIECTOMIZED MICE (MUS MUSCULUS)

Mahriani Mahriani, Eva Tyas Utami, Dita Ayu Faradila 36-38

D PDF

THE TOXICITY OF SEEDS EXTRACT OF ANNONA SQUAMOSA L., LEAVES EXTRACT OF TERMINALIA CATAPPA L. AND LEAVES EXTRACT OF ACACIA NILOTICA L. ON THE MORTALITY OF AEDES AEGYPTI L. LARVAE

Dwi Wahyuni, Sandy Pradipta, Muhammad Ramadhan 39-41

ELEPHANTOPUS SCABER AND SAUROPUS ANDROGYNUS REGULATE MACROPHAGES AND B LYMPHOCYTE CELLS DURING SALMONELLA TYPHI INFECTION

Muhammad Sasmito Djati, Dinia Rizqi Dwijayanti, Lulut Dwi Nurmamulyosari, Yayu Fuadah, Muhammad Basyarudin, Nur Jannah

42-44

D PDF

The Effort To Increase Production of Super Red Dragon Fruit (Hylocereus costaricensis) By Artificial Pollination

Neni Andayani, Lailatun Naria Latifah, Theresia Maria Astuti 45-46

D PDF

EVALUATION OF ZONATION OF THE MANGROVE CONSERVATION AREAS IN PAMURBAYA

Viv Djanat Prasita, Agus Subianto, Asbar Asbar 47-49

D PDF

INPUT OF NUTRIENT (NITROGEN AND PHOSPHORUS) FROM THE CATCHMENT AREA INTO RAWAPENING LAKE OF CENTRAL JAVA

Agatha Sih Piranti, Diana RUS Rahayu, Gentur Waluyo 50-51

D PDF

RELATIONSHIP BETWEEN WATER QUALITY AND ABUNDANCE OF CYANOPHYTA IN PENJALIN RESERVOIR

Badrun Mahera Agung, Agatha Sih Piranti, Carmudi Carmudi 52-56

D PDF

HEMATOLOGICAL CHARACTERISTIC OF THE FEMALE ASIAN VINE SNAKE (AHAETULLA PRASINA BOIE, 1827)

I Gusti A. Ayu Ratna Puspita Sari, Endah Sri Palupi 57-59

HIGHLY SPESIFIC BACILLUS CEREUS-PHAGES ISOLATED FROM HOSPITAL WASTEWATER IN BANYUMAS REGENCY

Anwar Rovik, Saefuddin 'Aziz, Hendro Pramono 60-64

D PDF

BIOSYNTHESIS SILVER NANOPARTICLE USING FRESH WATER ALGAE

Dahlia Dahlia, Sherry Aristyani, Robiatul Hadawiyah 65-66

D PDF

EFFECT OF SAPONIN-PODS EXTRACT ACACIA (ACACIA MANGIUM) TO HEMATOCRIT, HEMOGLOBIN AT TILAPIA (OREOCHROMIS NILOTICUS)

Is Yuniar, Win Darmanto, Agoes Soegianto 67-69

D PDF

EFFECT OF DISSOLVED NUTRIENT CONCENTRATION (NITRATE AND ORTHOPHOSPHATE) ON ABUNDANCE OF CHLOROPHYTA IN PENJALIN RESERVOIR BREBES REGENCY

Novi Ariyanti, Carmudi Carmudi, Christiani Christiani

70-73

D PDF

THE ANATOMY OF CAROTENE BIOSYNTHESIS IN BETA VULGARIS L., VAR. RUBRA USING SCAN ELECTRON MICROSCOPE

Dahlia Dahlia 74-76

D PDF

OPTIMIZATION OF YOGURT FERMENTED MILK PRODUCTS WITH THE ADDITION OF NATURAL STABILIZER BASED ON LOCAL POTENTIAL OF TARO STARCH (COLOCASIA ESCULENTA)

Aju Tjatur Nugroho Krisnaningsih, Dyah Lestari Yulianti, Imam Thohari, Puguh Surjowardojo 77-79

D PDF

GENETIC VARIATION OF AEDES AEGYPTI (DIPTERA : CULICIDAE) BASED ON DNA POLYMORPHISM

Rike Oktarianti, Sri Mumpuni 83-84

D PDF

THE EFFECT OF SOY TEMPEH FLOUR EXTRACT TO UTERINE HISTOLOGY OF OVARIECTOMIZED MICE

Eva Tyas Utami, Mahriani Mahriani, Nidaul Hikmah 85-87

D PDF

MATING BEHAVIOUR OF CROCIDOLOMIA PAVONANA F.

Purwatiningsih Purwatiningsih, Mirza Devara 88-90

PDF

THE DEVELOPMENT OF SUSTAINABLE RESERVE FOOD GARDEN PROGRAM'S VIDEO IN MALANG CITY

Benny Satria Wahyudi, Mimien H. I Al-Muhdhar, Sueb Sueb, Susilowati Susilowati, Endang Budiasih 92-96

D PDF

EFFECT OF MEDIUM COMPOSITIONS ON THE GROWTH OF RICE (ORYZA SATIVA L. CV. CIHERANG) CALLUS

Ruliana Umar, Yossi Wibisono, Netty Ermawati 97-100

D PDF

BLOOD FIGURE OF RAMBON CATTLE FED FORMULATED CONCENTRATE CONTAINING SOYBEAN CAKE, POLLARD AND CORN OIL COMBINE WITH UREA XYLANASE MOLASSES CANDY

Emy Koestanti, Romziah S., Tri Bhawono D.

🔁 PDF

STRATEGIES FOR DEVELOPMENT OF BEEF CATTLE FARMING BASED ON INNOVATION TECHNOLOGY AND FEEDING PROGRAM TO MEET SELF SUFFICIENCY IN MEAT

Romziah S., Hario P. S., Tri Bhawono D. 103-105

D PDF

MODIFICATION OF BEAN SPROUT AND UREA MEDIA TO SPIRULINA PLATENSIS CULTURE

Nadya Adharani, Selly Candra Citra, Nova Bagus Hidayat, Agung Hermawan Susanto, Angga Saputra

D PDF

COLLAGEN FROM SEA CUCUMBER (STICHOPUS VARIEGATUS) AS AN ALTERNATIVE SOURCE OF HALAL COLLAGEN

M. H. Khirzin, Sukarno Sukarno, N. D. Yuliana, Laily Yunita Susanti, E. Chasanah, Y. N. Fawziya

D PDF

DEVELOPMENT OF NEW PRODUCT "COCOA SPIRULINA AS FUNCTIONAL FOOD"

Asmak Afriliana, Achmad Subagio, Aminah Abdullah

D PDF

THE PROTEIN AND WATER CONTENT OF TEN VARIATIONS OF THE FEED CASSAPRO OF YEAST TAPE

Indrawaty Sitepu

D PDF

EFFECT OF POMELO (CITRUS GRANDIS) ETHANOLIC EXTRACT ON ATHEROSCLEROTIC PLAQUE FORMATION

Mudzakkir Taufiqurrahman, Kiky Martha Ariesaka, Hilda Khairinnisa, Wahyu Dian Puspita, Azka Darajat, Al Munawir

124-126

CLINICAL MANIFESTATION OF ORAL TUBERCULOSIS

Atik Kurniawati, Ni Made Mertaniasih, Mangestuti Agil 127-131

D PDF

IDENTIFICATION OF DERMATOPHYTES BY MULTIPLEX-POLYMERASE CHAIN REACTION, POLYMERASE CHAIN REACTION-RESTRICTION FRAGMENT LENGTH POLYMORPHISM ITSI-ITS4 PRIMERS AND MVAI, AND POLYMERASE CHAIN REACTION (GACA)4 PRIMER

Rizalinda Sjahril, Firdaus Hamid, Aan Yulianingsih, Novita Prastiwi, Awaluddin Awaluddin, Siska Nuryanti, Faridha Ilyas, Burhanuddin Bahar 132-135

D PDF

[RETRACTED] IMPACT PSYCHOLOGICAL AND PSYCHO-PHYSICAL WORK DISTRESS ON TOOTH MOBILITY IN RAT MODEL (ARTICLE RETRACTED FROM IBSC PROCEEDING)

Zahreni Hamzah, Suhartono Taat Putra, Elyana Asnar STP 136-139

ROLE OF REACTIVE OXYGEN SPECIES ON DEVELOPMENTS OF OSTEOCLASTOGENESIS IN AGING

Dyah Indartin Setyowati, Zahreni Hamzah, Zahara Meilawaty 140-143

D PDF

DETERMINANT FACTOR THAT INFLUENCED ANXIETY LEVEL AND ENERGY INTAKE AMONG ELDERLY

Ninna Rohmawati 144-146

D PDF

P-CARE BPJS ACCEPTANCE MODEL IN PRIMARY HEALTH CENTERS

Hosizah Hosizah 147-150

THE EFFORT OF TB CADRE IN THE IMPROVING OF THE SUCCESS OF TB THERAPY AND REDUCING SIDE EFFECTS OF ANTI TUBERCULOSIS DRUGS

Dewi Rokhmah, Khoiron Khoiron, Elly Nurus Shakinah, Ema Rahmawati 151-152

D PDF

RISK FACTOR OF GREEN TOBACCO SICKNESS (GTS) AT THE CHILDREN ON TOBACCO PLANTATION

Dewi Rokhmah, Khoiron Khoiron 153-156

D PDF

DIRECT SCATTERING PROBLEM FOR MICROWAVE TOMOGRAPHY

Agung Tjahjo Nugroho 158-161

D PDF

MICROSTRUCTURE AND MECHANICAL PROPERTIES OF DISSIMILAR JOINT OF COLD ROLLED STEEL SHEETS 1.8 SPCC-SD AND NUT WELD M6 BY SPOT WELDING

Ratna Kartikasari, Mustakim Mustakim, Joko Pitoyo, Feri Frandika 162-164

D PDF

FEATURE EXTRACTION OF HEART SIGNALS USING FAST FOURIER TRANSFORM

Hindarto Hindarto, Izza Anshory, Ade Efiyan

PDF

ANALYSIS OF EL NIÑO EVENT IN 2015 AND THE IMPACT TO THE INCREASE OF HOTSPOTS IN SUMATERA AND KALIMANTAN REGION OF INDONESIA

Ardila Yananto, Saraswati Dewi 168-173

D PDF

SYNTHESIS OF ZINC OXIDE (ZNO) NANOPARTICLE BY MECHANO-CHEMICAL METHOD

Siswanto Siswanto, Anita Yuliati, Mayasari Hariyanto 174-176

MODELLING DYNAMICS OF ZNO PARTICLES IN THE SPRAY PYROLISIS REACTOR TUBE

Diky Anggoro, Melania Muntini, Iim Fatimah, Sudarsono Sudarsono 177-180

D PDF

THE INFLUENCE OF EXTREMELY LOW FREQUENCY (ELF) MAGNETIC FIELD EXPOSURE ON THE PROCESS OF MAKING CREAM CHEESE

Andika Kristinawati, Sudarti Sudarti 181-183

D PDF

Au Grade of Epithermal Gold Ore at Paningkaban ASGM, Banyumas District, Central Java Province, Indonesia

Rika Ernawati, Arifudin Idrus, HTBM Petrus 184-187

D PDF

Renewable Energy Conversion with hybrid Solar Cell and Fuel Cell

Aris Ansori, Indra Herlamba Siregar, Subuh Isnur Haryuda 188-191

D PDF

Radar Absorbing Materials Double Layer From Laterite Iron Rocks And Actived Carbon Of Cassava Peel In X-Band Frequency Range

Linda Silvia, Bayu Aslama, Ega Novialent, M. Zainuri 192-194

D PDF

Instantaneous Analysis Attribute for Reservoir Characterization at Basin Nova-Scotia, Canada

Ruliyanti Ruliyanti, Puguh Hiskiawan, Artoto Arkundato 195-196

Deployment Porosity Estimation of Sandstone Reservoir in The Field of Hidrocarbon Exploration Penobscot Canada

Himmah Khasanah, Puguh Hiskiawan, Supriyadi Supriyadi 197-198

D PDF

Seismic Resolution Enhacement with Spectral Decomposition Attribute at Exploration Field in Canada

Illavi Praseti Pebrian, Puguh Hiskiawan, Artoto Arkundato 199-203

D PDF

Simulation of I-V Characteristics of Si Diode at Difference Operating Temperature:Effect of Ionized Impurity Scattering

Siti Lailatul Arofah, Endhah Purwandari, Edy Supriyanto 204-206

D PDF

Simulatian of self diffusion of iron (Fe) and Chromium (Cr) in Liquid lead by Molecular Dynamic

Ernik Dwi S, Artoto Arkundato, Supriyadi Supriyadi, Heru Baskoro, Elva Nurul F 207-208

D PDF

The Study of Electrical Conductance Spectroscopy of The Inner membrane of Salak

Wenny Maulina 209-210

D PDF

The Accuracy Comparison of Oscilloscope and Voltmeter Utilizated in Getting Dielectric Constant Values

Bowo Eko Cahyono, Misto Misto, Rofiatun Rofiatun 211-213

D PDF

Window Filter (WinTer) To Capture Pollution of Lead (Pb) For Houses Near The Highway To Prevent Health Problems D PDF

Simulation of Solar Cell Diode I-V Characteristics Using Finite Element Methode: Influence of p- Layer Thickness

Greta Andika Fatma, Endhah Purwandari, Edy Supriyanto 216-217

D PDF

GIS-based optimization method for utilizing coal remaining resources and post-mining land use planning: A case study of PT Adaro coal mine in South Kalimantan

Mohamad Anis, Arifudin Idrus, Hendra Amijaya, Subagyo Subagyo 219-225

D PDF

Quantification Model of Qualitative Geological Data Variables for Exploration Risk Assessment in Prospect Cu-Au Porphyry Deposit Randu Kuning, Wonogiri, Central Java

Nurkhamim Nurkhamim, Arifudin Idrus, Agung Harijoko, Irwan Endrayanto, Sapto Putranto 226-231

D PDF

A Sensor-Based of Detection Tools To Mitigate People Live in Areas Prone to Landslide

Satryo Budi Utomo, Januar Fery Irawan 232-236

D PDF

Relocation of hypocenter using Jacobian's matrix and Jeffreys-Bullen's velocity model

Faid Muhlis, Risca Listyaningrum, Indriati Retno Palupi 237-238

D PDF

Analysis Of The Geothermal Potential Based Fault Zone In Burni Telong Bener Meriah, Aceh, Indonesia

Gartika Setiya Nugraha, Marwan Marwan, Oky Ikhramullah, Susanti Alawiyah, Sutopo Sutopo 239-242

Synthesis Of Zeolites From Lombok Pumice As Silica Source For Ion Exchanger

Mega Putri K., Regina G.L. D., Ade L.N. F., Haiyina H. A., Nura H. H., Darminto Darminto 244-247

D PDF

Optimisation of Extractant and Extraction Time on Portable Extractor Potentiometric Method for Determining Phosphate in Soil

Anggia Rose Sukaton, Siswoyo Siswoyo, Bambang Piluharto 248-252

D PDF

Analysis of protein profile of neem leaves juice (azadirachta indica l. Juss)

I Dewa Ayu Ratna Dewanti, I Dewa Ayu Susilawati, Pujiana Endah Lestari, Roedy Budirahardjo 253-255

D PDF

Hydrophobic Aerogel-Based Film Coating On Glass By Using Microwave

Poerwadi Bambang, Diah Agustina P, Christia Meidiana 256-258

D PDF

Preparation and Characterization of Cacao Waste As Cacao Vinegar And Charcoal

Mohammad Wijaya, Muhammad Wiharto 259-261

D PDF

The Effect of Physico-Chemical Properties of Aquatic sediment to the Distribution of Geochemical Fractions of Heavy Metals in the Sediment

Barlah Rumhayati, Catur Retnaningdyah, Novi Anitra, Ahmad Dodi Setiadi 262-265

🛛 PDF

Determination of Lead in Cosmetic Sampels Using Coated Wire Lead (II) Ion Selective Electrode Based On Phyropillite

Qonitah Fardiyah, Barlah Rumhayati, Ika Rosemiyani 270-272

D PDF

Pyrolysis Temperature Effect on Volume and Chemical Composition of Liquid Volatile Matter of Durian Shell

Waode O.S. Ilmawati, M. Jahiding, Waode O.S. Musnina 273-275

PDF

High Performance Liquid Chromatography of Amino Acids Using Potentiometric Detector With A Tungsten Oxide Electrode

Yeni Maulidah Muflihah, Zulfikar Zulfikar, Siswoyo Siswoyo, Asnawati Asnawati, Qurrota Ayun 276-278

D PDF

Rainwater Treatment Using Treated Natural Zeolite and Activated Carbon Filter

Lili Mulyatna, Yonik M. Yustiani, Astri Hasbiah, Widya Yopita 279-281

D PDF

Filtration of Protein in Tempe Wastewater Using Cellulose Acetate Membrane

Dwi Indarti, Badrut Tamam Ibnu Ali, Tri Mulyono 282-284

D PDF

Image Encryption Technique Based on Pixel Exchange and XOR Operation

Kiswara A. Santoso, Fatmawati Fatmawati, Herry Suprajitno 286-288

Fuzzy Anp Method And Internal Business Perspective For Performance Measurement In Determining Strategy SMEs

Yeni Kustiyahningsih, Eza Rahmanita, Jaka Purnama 289-294

PDF

Application of Fuzzy TOPSIS Method in Scholarship Interview

Abduh Riski, Ahmad Kamsyakawuni 295-298

D PDF

The Effect of Inflation, Interest Rate, and Indonesia Composite Index (ICI) to the Performances of Mutual Fund Return and Unit Link with Panel Data Regression Modelling

Siti S. Purwaningsih, Anny Suryani, Euis Sartika 299-302

D PDF

Using Logistic Regression to Estimate the Influence of Adolescent Sexual Behavior Factors on Students of Senior High School 1 Sangatta, East Kutai-East Kalimantan

Darnah Darnah, Memi Norhayati 303-306

D PDF

Application Cluster Analysis on Time Series Modelling with Spatial Correlations for Rainfall Data in Jember Regency

Ira Yudistira, Alfian Futuhul Hadi, Dian Anggraeni, Budi Lestari 307-310

D PDF

A Zero Crossing-Virus Evolutionary Genetic Algorithm (VEGA) to Solve Nonlinear Equations

M. Ziaul Arif, Zainul Anwar, Ahmad Kamsyakawuni 311-315

Analysis of Simultaneous Equation Model (SEM) on Non normally Response used the Method of Reduce Rank Vector Generalized Linear Models (RR-VGLM)

Miftahul Ulum, Alfian Futuhul Hadi, Dian Anggraeni 316-318

PDF

The Rainbow (1,2)-Connection Number of Exponential Graph and It's Lower Bound

Gembong A. W., Dafik Dafik, Ika Hesti Agustin, Slamin Slamin 319-320

D PDF

Construction of Super H-Antimagicness of Graph by Uses a Partition Technique with Cancelation Number

Rafiantika Megahnia Prihandini, Dafik Dafik, Ika Hesti Agustin 321-324

D PDF

On The Total r-dynamic Coloring of Edge Comb Product graph G D H

Dwi Agustin Retno Wardani, Dafik Dafik, Antonius C. Prihandoko, Arika I. Kristiana 325-327

D PDF

On The Metric Dimension with Non-isolated Resolving Number of Some Exponential Graph

S. M. Yunika, Slamin Slamin, Dafik Dafik, Kusbudiono Kusbudiono 328-330

D PDF

On Total r-Dynamic Coloring of Several Classes of Graphs and Their Related Operations

Kusbudiono Kusbudiono, Desi Febriani Putri, Dafik Dafik, Arika Indah Kristiana 331-336

🔁 PDF

The Analysis of r-dynamic Vertex Colouring on Graph Operation Of Shackle

Novita Sana Susanti, Dafik Dafik 337-339

D PDF

On the Rainbow Vertex Connection Number of Edge Comb of Some Graph

Agustina M., Dafik Dafik, Slamin Slamin, Kusbudiono Kusbudiono 340-342

D PDF

On the edge r-dynamic chromatic number of some related graph operations

Novian Nur Fatihah, Arika Indah Kriatiana, Ika Hesti Agustin, Dafik Dafik 343-346

D PDF

Handling Outlier In The Two Ways Table By Using Robust Ammi And Robust Factor

Kurnia Ahadiyah, Alfian Futuhul Hadi, Dian Anggraeni 347-350

D PDF

An Epidemic Model of Varicella with Vaccination

Qurrota A'yuni Ar Ruhimat, Imam Solekhudin 351-355

D PDF

The Correlation Between Perception And Behavior Of River Pollution By Communities Around Brantas Riverbank In Malang

Kuni Mawaddah, Sueb Sueb 357-359

🔁 PDF

Isolation And Screening Of Specific Methicillin Resistant-Staphylococcus Aureus Bacteriophage From Hosiptal Waste At Banyumas

Chairunisa Fadhilah, Saefuddin Aziz, Hendro Pramono 360-364

Co(III) as Mediator in Phenol Destruction Using Electrochemical Oxidant

Herlina Herlina, Derlini Derlini, Muhammad Razali 365-369

D PDF

Design of System Batch Injection Analysis (BIA) for Monitoring the Production of Alcohol (II)

Tri Mulyono, Dwi Indarti, Rizqon Rizqon 370-374

D PDF

Preliminary Study Gold Mineralization Hosted By Metamorphic Rocks In The Southeastern Arm Of Sulawesi, Indonesia

Hasria Hasria, Arifudin Idrus, I Wayan Warmada 375-378

D PDF

Effects of Packaging Types on Moisture Content, Microbe Total and Peroxide Value of Instant Ganyong (Canna edulis Kerr) Yellow Rice

Lilis Sulandari 379-383

D PDF

Resistivity Value as Characteristics Of Majapahit Kingdom Era Red Bricks

Supriyadi Supriyadi, Nurul Priyantari, Rosaria Dwi Sukmadewi 384-385

D PDF

Strategy to Increase Contract Farming Satisfaction on Red Chili Farmer with The Hortikultura Lestari Cooperation (Evidence : Dukuh Dempok Village Wuluhan District)

Hesti Herminingsih 386-390



Analysis of Simultaneous Equation Model (SEM) on Non normally Response used the Method of **Reduce Rank Vector Generalized Linear Models (RR-VGLM)**

Miftahul Ulum¹, Alfian Futuhul Hadi², Dian Anggraeni³

¹Mathematic depart,Jember University, Jember, Indonesia, ulummath10@gmail.com ²Mathematic depart, Jember University, Jember, Indonesia, afhadi@unej.ac.id

³Mathematic depart, Jember University, Jember, Indonesia, ang graeni@gmail.com

Abstract-Multivariate linear regression is a statistical analysis methods used to data in the case of multiple response variables associated with several predictor variables. In this method of analysis there is an assumption of matrix coefficient regression must be full rank. In the case of simultaneous equations, full rank condition is not fulfilled. Consequently, to analyze that case is not possible because it would produce a regression coefficient that is very large so needed reduction in rank. Reduce Rank Regression (RRR) Method is an alternative method in the case where this method if there is a weak regression coefficients will be cut. However, Reduced rank regression method only applies in response which continuous and normal in econometric data analysis and others. Therefore, to overcome that problem so introduced to f analysis method of Reduce Rank Vector Generalized Linear Model (RR-VGLM). This article will discuss simultaneous equations with non-normal variable response using RR-VGLM by simulating non normal conditions.

Key word : regression coefficient, full rank, reduce rank reggession, RR-VGLM

INTRODUCTION

Often, econometric make a difficult the researcher because it needs the big data and the variable with other variables. One of solution to overcome the problem is Simultaneous equation model (sem). Sem relates a set of endogenous variables to a set of exogenous variables with error variables. In this method, endogenous variables can become exogenous variables that endogenous variables have a possibility to relate exogenous variables. For those complexities, the researcher is interested to use this method. Yet, Anderson said that there is the restriction for coefficient matrix of regression which nontrivial must be reduced. This reduce method is named as Reduce Rank Regression.

Reduce Rank Regression (RRR) is made a popular firstly by Anderson and developed by Izeman on 1975. In this developing, Izeman verified RRR model detail. The reduced rank regression model is a multivariate regression model with a coefficient matrix with reduced rank from low dimension till achieving Full Rank dimension. In the case of economy data, there is possibility a correlation between a variable with another variable in which it causes relation on both sides between correlation variable and predictor variable. Because of relation on both sides, it can cause the number of parameter of regression matrix is too big and cannot be reached. So for the case of low rank assumption, it requires the existence of reduce on the parameter of coefficient matrix of regression to achieve Full Rank condition. however, Yee said that RRR is not popular because it is only used to respond variable which has the characteristic of continually and normally.

In science development, the researcher has been discovered the new method which can do the case of respond variable which has the characteristic of uncontinually and un-normally with low rank condition. This method Reduce Rank Regression for Vector Generalize Linear Model or it is known asReduce Rank VGLM (RR-VGLM). This method is very effective at all of models so the parameter can be reached at all of distributing and model. In this article, the researcher will research the study of RR-VGLMat the similarity of simultaneous nonnormally.

RESEARCH METHODOLOGY

This research uses data simulation assumed thenonnormal data. This data will be analyzed by using RR-VGLM method to make easierthe researcher on that research.

RESEARCH DATA

This research data in the form of simulation data where the data is not normal. Simulation is an imitation of the real world process or system. Simulation arise of the generation process as well as observation of the process to draw conclusions from that represented [5]. This simulation data generated with the help of program R i386 3.2.3.

IDENTIFICATION VARIABLES

Simulation data on this research using two types of variables consisting of several exogenous and endogenous variables. these two variables are interconnected between exogenous and endogenous variables with exogenous with exogenous to forge a simultaneous equation Model.

RESEARCH METHOD

The data in this study using a support package VGAMwith function rrvglm () and package car to discribe a dataon software R i386 3.2.3.

RESEARCH STEPS

Research steps that will be done are follow as : Process of Simulation Data

To simplify the process of simulation data, using the assistance program R i386 3.2.3. at this stage is also carried out the transformation of data by using a uniform distribution of exogenous and endogenous variables negative binomial distribusition.

Estimasi Parameter RR-VGLM

Traditionally, the reduce rank regression model is estimated by maximum likelihood estimator or equivalent least squares methods^[6]. In RR-VGLM estimated by Iteratively Reweighted Least Square (IRLS). At iteration a, one can minimize a residual sum of squares

 $\sum_{i=1}^{n} \left(z_i^{(a)} - \widehat{B}_1^T x_{1i} - \widehat{A} \mathcal{C}^T x_{2i} \right)^T W_i(z_i^{(a)} - \widehat{B}_1^T x_{1i} - \widehat{A} \mathcal{C}^T x_{2i})$ (1) By fixing A and solving for $\psi = \mathcal{C}^T$ and B_1 , and then keeping ν to solve for A and $B_1^{[3]}$.



Determine RR-VGLM Model

RR-VGLM are defined by VGLMs. VGLMs are general class of regression models that are parameterized using *M* linear predictors. The explanatory variables At VGLMs affect all the parameters of the model through the linear predictor matrix so that there are constraints must be met. RRR is where a high rank matrix is approximated by a low rank matrix. When RRR is applied to a VGLM matrix of regression coefficients this result in a RR-VGLM. RR-VGLMs can also be explained using constraint matrices some of them are unknown and to be estimated. RR-VGLM model is $\eta = B_1^T x_1 + B_2^T x_2$, where approximate in B₂by RRR is B₂ = CA^T , where *C* and A^T are respectively matrix $p_2 x R$ and M x Rwith two matrices have a lower rank so that $\eta = B_1^T x_1 + A$ where $v = C^T x_2$ is the vector of latent variables R^[4].

DISCUSSION

Data Overview

In this research, the researcher used the data nonnormally. To describe the data, this research used box plot. It is a method to present the 5 – number summary which consist of the minimum and macimum range values, the upper and lower quartiles, and the median^[7]. In addition to box plot, the data also described scatterplot in order to be seen the outlier of the data. Here, the researcher provides the data of box plot and scattlerplot integrated by Figure 1.

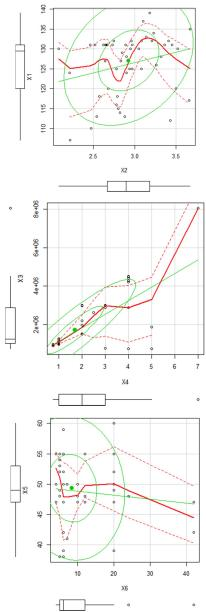


Figure 1. Description of research data

In the Figure 1, it describes the data of box plot and scatterplot. The box plot is beside the table and the scatterplot is under the table. The box plot of X1, X2, X3, X4, X5, and X6 describe that the data is nonnormal. It is described by the line which is the box unbalance. X4 and X6 is found the outlier. If X1, X2, X3, X4, X5, and X6 are seen from scatterplot, it will be found outlier at all of table. Outlier is signed with the data which is

Estimasi parameter RR-VGLM

outside ellips so that the data is unnormal.

The Estimated parameter RR-VLGM has a similarity with VGLM in which it used the method of IRLS. IRLS is a very powerful and general technique for the numerical maximum likelihood estimation^[3]. IRLS can minimize a residual sum of squares and residual deviance

$$\sum_{i=1}^{n} (z_{i}^{(a)} - \widehat{B}_{1}^{T} x_{1i} - \widehat{A} C^{T} x_{2i})^{T} W_{i} (z_{i}^{(a)} - \widehat{B}_{1}^{T} x_{1i} - \widehat{A} C^{T} x_{2i})$$

The process of iterasi is used by R program. Output produced R program consists of 2 fitting model on minimizing residual sum of squares like table 1 and table 2.

Tabel 1 Output IRLS in fitting model	1	
--------------------------------------	---	--

Linear	Residual	Alternating	Convergen		
Loop	Deviance	iteration	criterion	ResSS	
1	123.01738	1	1	139.4236	
		2	0.002928158	139.0165	
		3	0.001892276	138.754	
		4	0.001471087	138.5501	
		5	0.001902354	138.2871	
		6	0.002541416	137.9365	
		7	0.001628632	137.7122	
2	116.36072	1	1	136.7494	
		2	8.600568e-05	136.7376	
		3	1.003218e-05	136.7362	
		4	1.405471e-06	136.736	
		5	1.913326e-07	136.736	
		6	2.576228e-08	136.736	
3	115.72329	1	1	136.9631	
		2	3.319392e-07	136.963	
		3	2.680264e-08	136.963	
4	115.71987	1	1	137.2254	
		2	4.521947e-10	137.2254	
5	115.71987				

Table 1 explains the process of IRLS. Liner loop shows the number of repeating in fitting first model. Residual deviance explained the variety of data. Alternative iteration is the number of iterasi in each looping. Convergen criterion is the criteria of the data convergen. ResSS is residual sum square. The method of IRLS aims to minimize residual sum square to get good model. Here, the researcher provides the tables to check on fitting model 1 which it is showed IRLS fitting model 2.

Tabel 2	2. Ouput IRLS	fitting model 2		
Linear	Residual Alternating Convergen		Convergen	ResSS
Loop	Deviance	iteration	criterion	RES33
1	122.7731	1	1	138.2357
	7			
		2	0.001851332	137.9802
		3	0.001246191	137.8085
		4	0.001246594	137.6369
		5	0.000924481	137.5098
			3	
		6	0.000348100	137.4619
			3	
		7	7.403157e-05	137.4517
2	116.5157	1	1	135.0616
	3			
		2	4.601088e-05	135.0554
		3	1.211107e-06	135.0552
		4	1.313409e-07	135.0552
		5	1.52604e-08	135.0552
3	115.7243	1	1	136.8775
	2			
		2	1.883236e-06	136.8773
		3	2.666133e-07	136.8772
		4	4.064213e-08	136.8772
4	115.7198	1	1	137.2285
	7			

Analysis of Simultaneous Equation Model (SEM) on Non normally Response used the Method of Reduce Rank Vector Generalized Linear Models (RR-VGLM)

1									
7					1	Р			
	ľ	١							
		/		4					
_	_	_	_	_	_		ATU	TERN	INT



In the table 2, the output fitting of second model is the result of checking from fitting of first model. In the Table 2, it is found the value of residual deviance which has similar value. It means that residual deviance in minimum condition on the research data.

Determine RR-VGLM Model RR-VGLM Model is difined by

 $\eta = B_1^T x_1 + C A^T x_2$

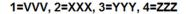
In this study, the model obtained with the help of program R. From the program R output obtained matrix A, B1, and C as follows.

A =	$\begin{bmatrix} 2.2391577 & 3.43536378 \\ -0.313160 & -0.04263375 \\ 0.2423782 & -0.50731254 \end{bmatrix}$	
<i>C</i> =	$\begin{bmatrix} 1.730844e - 01 & 6.535991e - 03 \\ 4.480700e - 07 & 4.911587e - 07 \\ 2.530474e - 01 & -9.986844e - 01 \\ -1.756726e - 01 & 2.353295e - 02 \end{bmatrix}$	
<i>B</i> 1 =	$ \begin{bmatrix} 0.85735158 & 0.12552290 & -0.37988421 \\ -0.05006834 & -0.05006834 & -0.05006834 \\ 0.12656251 & 0.12656251 & 0.12656251 \end{bmatrix} $	

The matrix is then obtained from the model as follows.

	0.8573	35158	0.125	52290	-0.3	7988421	1	
η =	-0.050	06834	-0.0500	6834	-0.050	06834	X ₁	+
	L 0.126	56251	0.12	656251	0.12	656251]	
1.730844	e-01	6.5359	91e-03	г2.239	1577	3.43536	2701	Т
4.480700)e-07	4.9115	587e-07					
2.530474	le-01	-9 9868	344e-01	-0.31		-0.04263		x ₂
				0.242	3782	-0.50731	254	
L-1.75672	be-01	2.3532	295e-02					

The characteristics of respondents using RRVGLM method can be known with the help of R program to obtain plots and biplot as Figure 2 and Figure 3 below,



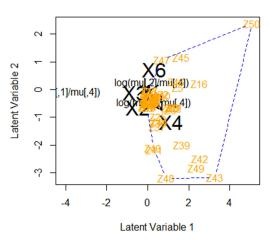


Figure 2. Plotting a respondent

Figure 2 represented a characteristic responden. A yellow line indicate characteristic of respondent that restriction the research object or variable. The most object on Figure 2 indicate that they have a similarity characteristic of X_2 , X_3 , and X_4 . It can be shown with the most respondent which have a group of X_2 , X_3 , and X_4 .

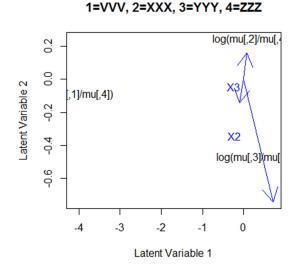


Figure 3. Biplot respondent with RRVGLM

According to Figure 3, X_2 , X_3 , and X_4 indicate the same direction. It mean that, X_2 , X_3 , and X_4 have similiarity of characteristic. Where as X_6 is in opposite with X_2 , X_3 , and X_4 . It mean X_6 has value under averages. Other wise, X_6 have a negative correlation with X_2 , X_3 , and X_4 variable. In other word X_6 as know as weak variable in this research. To know the value from changing object every object, show that. It can the lenght of the vector in the biplot. Variable of big length vector. It means that the object with has variance that can be indicate X_4 variable.

CONCLUSION

In the 2003 Yee make a research using RRVGLM method in a normal data. Yee use 111 data and get log likelihood value -41.79, residual deviance 83.58 and AIC 113.58. In other side this research, researcher use simulation data with asumption this data non normally as much as 50 respondent. This research get log likelihood - 57.86, residual deviance 115.72 and AIC 145.58. based on the value of log likelihood AIC and residual deviance on the model, the result almost similar. So, the RR-VGLM method is one of the statistic method flexibility to analysis kind of the data.

REFERENCES

- [1] Anderson, T.W. 2005. Reduced rank Regression for block of simutaneous equations. USA : Stanford University.
- [2] Reinsel,G.C. & Velu,R.P.1998. Multivariat Reduced-Rank Regression. New york:Springer Science + Business Media.
- [3] Yee, Thomas W. 2015. Vector Generalized Linear and Additive Models. New York :Springer.
- [4] Yee, Thomas W. 2013. Reduced-rank vector generalized linear models with two linear of Statistics.
- [5] Tirta, I made. 2003. Pengantar Metode Simulasi Statistika dengan Aplikasi R dan S⁺. Jember : universitas Jember.
- [6] Schmidli,H. 1996. Bayesian Analysis of Reduce Rank Regression. Switzerland : Mathematical Applications Vol. 5 : 159-186.
- [7] Potter, Kristin.___. Methods for Statistical Information :The Box Plot. Saltlake City : University of Utah

318