

THE USE OF "ENGLISH TENSES PRACTICE" APPLICATION IN MOBILE PHONE TO IMPROVE THE TENTH GRADE STUDENTS' MASTERY OF PAST TENSE AND PRESENT PERFECT TENSE AT SENIOR HIGH SCHOOL

THESIS

DIAN PRATIWI

160210401012

ENGLISH EDUCATION PROGRAM LANGUAGE AND ARTS EDUCATION DEPARTMENT FACULTY OF TEACHER TRAINING AND EDUCATION JEMBER UNIVERSITY

2020



THE USE OF "ENGLISH TENSES PRACTICE" APPLICATION IN MOBILE PHONE TO IMPROVE THE TENTH GRADE STUDENTS' MASTERY OF PAST TENSE AND PRESENT PERFECT TENSE AT SENIOR HIGH SCHOOL

THESIS

Composed to fulfill one of the requirements to obtain S1 degree at the English Education Study Program, Language and Arts Education Department, Faculty of Teacher Training and Education, Jember University

DIAN PRATIWI

160210401012

ENGLISH EDUCATION PROGRAM LANGUAGE AND ARTS EDUCATION DEPARTMENT FACULTY OF TEACHER TRAINING AND EDUCATION JEMBER UNIVERSITY

2020

DEDICATION

This thesis is honorably dedicated to:

- 1. My beloved parents: Nur Hidayat and Ninik Misini
- 2. My beloved brother: Cahyo Wardani



ΜΟΤΤΟ

Technology makes things faster and more cost- effective, but it's not perfect. It requires you to be as flexible as you can be

(John Phillips)



STATEMENT OF THESIS AUNTHENTICITY

I certify that this thesis is an original and authentic piece of work by the author. Hence, all materials incorporated from secondary sources have been fully acknowledged and referenced.

I certify that the content of this thesis is the result of work which has been carried out since the official commencement date of the approved thesis title. This thesis has not been submitted previously, in whole or in part, to qualify for any other academic award, ethics procedures and guidelines of thesis writing from the university and the faculty have been followed.

I am aware of the potential consequences of any breach of the procedure and guidelines, e.g. cancellation of my academic award.

I hereby grant to the University of Jember the wish to archive and to reproduce and communicate to the public my thesis or project in whole or in part in the University/Faculty libraries in all forms of media, now or hereafter known.

> Jember, 22 Desember 2020 The writer

<u>Dian Pratiwi</u> NIM. 160210401012

CONSULTAN APROVAL

THE USE OF "ENGLISH TENSES PRACTICE" APPLICATION IN MOBILE PHONE TO IMPROVE THE TENTH GRADE STUDENTS' MASTERY OF PAST TENSE AND PRESENT PERFECT TENSES AT SENIOR HIGH SCHOOL

THESIS

Compose to fulfill one of the requirements to obtain S1 Degree at the English Education Study Program, Language and Art Department, Faculty of Teacher Training and Education, The University of Jember

Name	: Dian Pratiwi		
Identification Number	: 160210401012		
Level	: 2016		
Place, Date of Birth	: Banyuwangi, April 29th ,1997		
Department	: Language and Art Education		
Program	: English Education		
Approved by:			

Consultant 1

Consultant

<u>Dra. Siti Sundari, M.A.</u> NIP. 19581216 198802 2 00 1 Dra. Made Adi Andayani T, M.Ed. NIP. 19630323 198902 2 00 1

APPROVAL OF THE EXAMINATION COMMITTEE

The thesis entitled "The Use of English Tenses Practice Application in Mobile Phone to Improve the Tenth Grade Students' Mastery of Past Tense and Present Perfect Tenses at Senior High School" is approved and accepted by the Faculty of Teacher Training and Education, Jember University on:

Day : Tuesday

Date : 22 December 2020

Place : The Faculty of Teacher Training and Education, Jember University

The Examiner Committee:

Consultant 1

Consultant

<u>Dra. Siti Sundari, M.A.</u> NIP. 19581216 198802 2 00 1 Dra. Made Adi Andayani T, M.Ed. NIP. 19630323 198902 2 00 1

The Examiners:

1. <u>Prof. Dr. Budi Setyono, M.A.</u> NIP. 19630717 199002 1 001

1.

2. <u>Dra. Zakiyah Tasnim, M.A.</u> NIP. 19620110 198702 2 001

> Acknowledgement by The Dean of Faculty of Teacher Training and Education, Jember University

Prof. Dr. Bambang Soepeno, M.Pd NIP. 19600612 198702 1 001

ACKNOWLEDGEMENT

First of all, I would like to express the greatest gratitude to Allah SWT for mercy and blessing but still waiting to give me courage and patience so that I am finally able to finish the thesis entitled "The Use of English Tenses Practice Application in Mobile Phone to Improve the Tenth Grade Students' Mastery of Past Tense and Present Perfect Tenses at Senior High School". In relation to the completion of this thesis, I would like to express my deepest and sincerest thanks to:

- 1. The Dean of the Faculty of Teacher Training and Education, Jember University.
- 2. The Chairperson of the Language & Arts Education Department.
- 3. The Chairperson of English Language Education Study Program.
- 4. The first and second consultants, Dra. Siti Sundari, M.A. and Dra. Made Adi Andayani T, M.Ed. for the plentiful time and patience that they spent in guiding me to compose this thesis.
- The first and second examiners, Prof. Dr.Budi Setyono, M.A. and Dra. Zakiyah Tasnim, M.A. for the plentiful time and patience that they spent in examine me in the thesis examination.
- The principal of SMAN 1 Jember, The English Teacher, and the Students of X MIPA 3 who are involved in this research.

I believe that this thesis might have some weaknesses. Therefore, any criticism from those who really want to improve this thesis will be wisely appreciated.

Jember, 22 December2020

The Writer

TABLE OF CONTENTS

TITLE	i
DEDICATION	ii
MOTTO	iii
STATEMENT OF THESIS AUTHENTICITY	iv
CONSULTANT APPROVAL	v
APPROVAL OF THE EXAMINATION COMMITTEE	vi
ACKNOWLEDGEMENT	vii
TABLE OF CONTENTS	viii
LIST OF APPENDICES	x
SUMMARY	xi
CHAPTER I. INTRODUCTION	1
1.1 Research Background 1.2 Research Questions	
1.2 Research Questions 1.3 Research Objectives	
1.4 Research Contributions	
CHAPTER II. LITERATURE REVIEW	5
2.1 English Grammar learning	
2.2 The Students' Grammar Mastery	
2.3 Mobile Phone as Media in Language Learning2.4 Online Learning	
2.5Previous Studies on MALL	
CHAPTER III. RESEARCH METHOD	11
3.1 Research Design	11
3.1.1 The Preliminary Study	12
3.1.2 The Planning of the Action	12
3.1.3 The Implementation of the Action	13
3.1.4 Observation and Evaluation	13
3.1.5 Reflection of the Action	14
3.2 Intervention Design	14

3.3 The Research Context	14
3.4 The Research Participants	15
3.5 Data Collection Method	15
3.5.1 Test	15
3.5.2 Observation	
3.6 Data Analysis Method	17
CHAPTER IV. RESEARCH RESULT AND DISCUSSION	18
4.1 The Result of the Action	
4.1.1 The Implementation of the Action	18
4.1.2 The Result of Observation in Meeting 1 and Meeting 2	20
4.1.3 The Result of Grammar Test	22
4.1.4 Reflection of the Action	23
4.2 Discussion	24
CHAPTER V. CONCLUSIONS AND SUGGESTIONS	27
5.1 Conclusions	27
5.2 Suggestions	28
REFERENCES	29
APPENDICES	32

LIST OF APPENDICES

APPENDIX A Research Matrix	33
APPENDIX BInterview Guide	35
APPENDIX C The Students' English Previous Score	37
APPENDIX D Lesson Plan I	39
APPENDIX E Lesson Plan II	49
APPENDIX F Grammar Post Test	58
APPENDIX G The Result of Classroom Observation in the First Meeting	59
APPENDIX H The Result of Classroom Observation in the Second Meeting.	61
APPENDIX I The Result of Grammar Test	63
APPENDIX J The Letter of Research Permission from the Dean of the Facul Teacher Training and Education, Jember University	-
APPENDIX K The Statement Letter of Accomplishing the Research at SMA Jember	

SUMMARY

The use of "English Tenses Practice" Application in Mobile Phone to Improve the Tenth Grade Students' Mastery of Past Tense and Present Perfect Tense at Senior High School; Dian Pratiwi 160210401012; 2020; 66 pages; English Language Study Program, Language and Arts Education Department, the Faculty of Teacher Training and Education, Jember University.

This classroom action research was intended to improve X MIPA 3 students' active participation and their grammar mastery of past tense and present perfect tense by using "English Tenses Practice" application in mobile phone at SMAN 1 Jember in the 2019/2020 academic year. Based on the result of the preliminary study which was done before conducting this research, there were 18 studentsgot score ≥ 80 (52,94% of them) while 16 students (47,05 of them)got score less than 80. According to the English teacher, only 70% of the students were active during the teaching and learning process. Besides, based on the result of the interview with the English teacher, most of the students had dificulties in constructing sentences and feel confuse in using verb 1, verb 2 and verb 3.

To overcome those problems, the researcher applied "English Tenses Practice" application as the instructional media in teaching grammar. Using the application in the mobile phone is very useful to improve the students' grammar mastery. Muhammed (2014) said that one of the advantages could be the possibility to download certain English application and programs that may help learners improve their language skills, their language systems like grammar and vocabulary.In this case, the researcher asks the students to download "English Tenses Practice" application in play store or app store as an instructional media that may help the students improve their grammar.By using this application to learn grammar, the students could be easier to understand the matery and did noet easily to get bored.

The design of this research was classroom action research by Kemmis and McTaggart (1998,19) model, each cycle consists of four stages namely preliminary study, the planning of the action, the implementation of the action, observation and evaluation and reflection. The research context was one of Senior High School in

Jember and theresearch participants were X MIPA 3 students in the 2019/2020 academic year. In this research, the data were obtained by doing classroom observation in every meeting and administering the grammar test in the third meeting.

The evidence of the research success was indicated by two improvements in two matters. The first was the number of the students who involved actively during teaching and learning process of grammar by using "English Tenses Practice" application that improve from 70% in the preliminary study to 85,29% in cycle one. Further, the second evidence deal with the improvement of the students grammar test mean score that improved from 78 to 85 as well as the percentage of the students who passed the passing grade improved from 52,94 % to 88,23 %

Reflecting on the findings of this research, it proved that the use of "English Tenses Practice" application in mobile phone in the teaching and learning process could help the students knowing the patterns of past tense and present perfect tense, differenciating past tense and present perfect tense differenciating past tense and present perfect tense and creating sentences using those two tenses. During the action given, it showed that "English Tenses Practice" application could be used as effective media to facilitate students in improving their grammar. As proven by the result of observation and grammar post test, applying "English Tenses Practice" application in the teaching and learning process could help the teacher attract the students' attention and make them did not easily to get bored.

Hence, it could be said that the students' participation and the students' grammar mastery reflect the benefits of using "English Tenses Practice" application in mobile phone with interesting learning situation. As a result, it could be concluded that the use of "English Tenses Practice" application in mobile phone could improve the class X MIPA 3 students' active participation and students' grammar mastery of past tense and present perfect tense.

CHAPTER I

INRODUCTION

1.1 The Research Background

In learning English, language skills and language components cannot be separated. Language components can complete language skills. To learn English, the students should be able to use appropriate basic structural patterns and master grammar. However, grammar is one of the ways to support communication with other people, because grammar can show the meaning in communication so that other people can understand the message.

Learning grammar is not easy because they should pay attention to the patterns of tenses. Every tense has its own patterns such as simple past tense and present perfect tense. According to Ur (1988) students cannot use words unless they know how they should be put together. As a result, without mastering grammar properly, they will find problems in expressing their ideas in communicative activities and learning English, both in the written and spoken forms. Not only paying attention to the patterns of tenses, but also knowing the function in each tense (simple past tense and present perfect tense) is also needed. Therefore, grammar is one of the most important factors to be mastered.

Based on the preliminary study at SMAN 1 Jember by interviewing the English teacher, it was found that the students' problem in learning grammar, was in the use of verb 1, verb 2, and verb 3. Most of the students still did not know the third form of certain verbs. Not only that, some students also had difficulties in constructing sentences. They were confused about using "have or has". Therefore, grammar became the problem of the students in SMAN 1 Jember.

The students' problem dealing with grammar to some extend wasrelated to the teaching technique used by the English teacher and some extent. The English teacher uses the coursebook as main materials and sometimes uses the internet. According to Ruso (2007), (cited in Muhammed, 2014), learning through coursebook, caused the students' boredom, so, it becomes very difficult to stimulate the interest of learners.

To overcome students' difficulties in learning grammar, MALL (Mobile Assisted Language Learning) will be offered to be the solution. By using MALL, it can make students active, attractive and can reduce the students' boredom. Therefore, the researcher will try to solve the students' problems by using the application of mobile phone.

One of the applications that can be used to learn grammar, especially simple past tense and present perfect tense is "English Tenses Practice" application in the mobile phone. This application is a medium that provides the pattern, the example and the exercises in each tense. This application is available in both online and offline modes, free application English Tenses, lots of questions to practice, more than 1000 questions about 12 English tenses, clear descriptions, and many exercises and examples about English Tenses. By using this application, both the teacher and the students will know the result of their work (correct or incorrect). There will be a notification about those, and if it is false, this application provides the right answer. Using the application in the mobile phone is very useful to improve the students' grammar mastery. According to Muhammed (2014), one of the advantages could be the possibility to download certain English applications and programs that may help learners to improve their language skills, their language systems like grammar and vocabulary and increase their awareness of such international tests such as TOEFL and IELTS. If a learner uses these applications, this might aid their English language experience. (Taleb and Shorabi, 2012).

According to Dudeney and Hockly (2007), mobile learning (M-Learning) refers to a set of technological devices, including smartphones, MP3 players and hand-held computers that might have an impact on language learning. Due to globalization, technological devices have become widespread, not only in developed countries but also in developing ones. Further, they state that potentially, M-learning has many advantages for EFL university students when they come to learn English. There are some previous studies dealing with the

use of the mobile phone in learning grammar. The first previous study was conducted by Gamlo (2019). The result showed that the students had positive attitudes towards the use of *Learn English Grammar* app and that they perceived it as being beneficial for learning grammar. The second previous study was conducted by Khodabandeh, Alian and Soleimani (2016). The research result showed that there was a significant effect of using MALL- Based Task on the students' grammar achievement. The third previous study was conducted by Muhammed (2014). This research result showed that the mobile phone had a great impact on language learning. All the participants used mobile phone as mobile tools to improve their language learning.

The differences between those previous researchers and this present research was the previous researchers using experimental research and recluded adults learners EFL countries while the present research using classroom action research and recluded senior high school students.

Based on the background above, the researcher conducted a classroom action research entitled "The use of " English Tenses Practice " Application in Mobile Phone to Improve the Tenth Grade Students' Grammar Mastery of Past Tense and Present Perfect Tenses at SMAN 1 Jember".

1.2 The Research Questions

- 1. How can the use of "English Tenses Practice" application in mobile phone improve the tenth grade students' mastery of past tense and present perfect at SMAN 1 Jember?
- 2. How can the use of "English Tenses Practice" application improve the tenth grade students' active participation in the teaching learning process of grammar at SMAN 1 Jember?

1.3 The Research Objectives

- a. To improve the tenth grade students' mastery of past tense and present perfect tense by using "English Tenses Practice" application in mobile phone at SMAN 1 Jember.
- b. To describe the improvement of students' active participation by using "English Tenses Practice" application in the teaching and learning process at SMAN 1 Jember.

1.4 The Research Contributions

The research results are expected to give practical contributions and empirical as follows

- 1. Practical contributions
- a. The result of this research is expected to be useful for the English teacher to teach grammar (past tense and present perfect tenses) by using mobile phone especially "English Tenses Practice" application to improve the learning process efficiently and make students get a better understanding of the use of past tense and present perfect tenses.
- b. Besides, the result of this research can be used as a reference for other researchers who will conduct a further research with the same research design dealing with the same problem.
- 2. Empirical contribution

The result of this research is expected to give a new experience to the students in learning grammar (past tense and present perfect tenses) by using "English Tenses Practice" application to improve their grammar mastery of past tense and present perfect tense.

CHAPTER II

LITERATURE REVIEW

This chapter covers some aspects related to the literature review. The writer divides this chapter into four sections. The first section is grammar mastery. The second section focuses on the students' grammar mastery. The third section is mobile phone as media in language learning. And the fourth section is about previous studies.

2.1 English Grammar Learning

Chomsky (in Crystal, 1996:88) states that grammar is a device of some sort for producing the sentences of the language, which is added that the sentences produced must be grammatical ones, acceptable to the native speaker. Thonbury (1996) grammar is a description of the rules for forming sentences, including an account of the meanings. It can be said that the sentences can be called meaningful sentences, only if they belong to grammatical and also can be accepted by the native speaker. Grammar influences the meaningdetermination of the sentence. Therefore, knowing and understanding grammar is very important. Learning grammar related to grammatical competence and grammar mastery. Grammatical competence involves the accurate use of words and structures (Yule, 2010). According to VanPatten and Benati (2010), grammatical competence is knowledge of the structure of language. Grammar mastery shows about students' understanding of using the correct rules of English by changing the form of words and joining them into sentences.

Learning grammar should pay attention to the grammar instruction and it should not be ignored. According to Knap and Watkins (2005), grammar needs to be taught and used primarily in the context of reading and writing. To be good in writing, grammar is needed. In the learning process, it needs an effective, so, to make an effective learning process, the students should study grammar because grammar skills will help learners to organize words and messages and make them meaningful. Knowing more about grammar will enable learners to build better

sentences, so it is easy for the students to speak and write. Tabbert (cited in Mart, 2013) good knowledge of grammar is important because it helps learners to make sentences clear enough to understand. Students need grammar, because, without learning grammar, their speech gets meaningless. Grammar is an essential aspect to communicate effectively. Besides, learning grammar will give learners competence on how to combine words to form sentences..

Learning grammar is not easy because the students should pay attention to the pattern of tenses. It is in line with Gass (2001) says grammar seems to be difficult to master. As a direct result, of learning grammar in the classroom, all the students were able to produce grammatical sentences correctly in the class, but only a minute after the class, the students use the grammar practiced in the classroom incorrectly. Every tense has its own patterns such as simple past tense and present perfect. Not only that, some students will be interested and understand easily about grammar if the teacher has appropriate ways so that the students can enjoy to learn grammar. For example, the teacher can use mobile phone as media in teaching learning process.

2.2. The Students' Grammar Mastery

The students' grammar mastery refers to the students understanding in using the correct rules of English by changing the form of words correctly and joining them in to sentences. Grammar is one of the components to develope skills, so people who want to master the language skills they have to master the vocabulary and then grammar and pronunciation. According to Dykes (2007) grammar can be said as a complicated component of English. Therefore, the students must do effort as well as to increase their mastery especially on grammar such as knowing the pattern in each tense, can differenciate between one tense into another tense and can create sentence with proper tense. According to Morenberg (2009) if the students had been good mastery of gammar so that the students can manage words becoming meaningful sentences.

2.3 Mobile Phone as Media in Language Learning

According to Dudeney and Hockly (2007), mobile learning (M-learning) is a set of technological devices, such as smartphones, MP3 players, and laptop which can give effect in the learning process. In this era, technology has widespread in the world, not only in a developed country but also in a developing country such as Iraq, Ozdamli, and Cavus (cited in Muhammed, 2014). Chen (2017) argues that many of the different perceptions of mobile learning can encourage EFL/ESL teachers and learners to consider the use of mobile applications to assist in the learning of English. Mobile learning (m-learning) refers to the use of mobile technologies for educational purposes and it can reduce students' boredom in the learning process.

Khodabandeh, Alian, and Soleimani (2016) in their journal entitled "The Effect of Mall-Based Tasks on EFL Learners' Grammar Learning" say that uninteresting lessons about grammar have had a discouraging effect on its learning among learners in the last decades. According to Ruso (cited in Khodabandeh, Alian and Soleimani, 2016) when the content of the lesson is formed of course book it can make students easily feel bored and make them very difficult to stimulate the interest of learners.

According to Naz and Akbar (2016), the impact of the use of media may give an improvement by applying the following principles.

- a. Select material with appropriate attributes based on the curriculum
- b. Introduce material to learner by relating it to prior learning and indicating its relationship to present objectives.
- c. Present the material under the best possible environmental conditions such as using the instructional media..

Attewel (2004) who states that mobile phones have positively contributed to the field of learning in many different ways. First, it helps learners to improve their abilities. Second, it can be used to encourage both independent and collaborative learning. Third, it helps the students identify areas based on their needs. Next, it helps to reduce some factors that make the students reluctant to learn. On the other hand, teaching by using the application does not always run smoothly, there are still some disadvantages such as some of the poor of internet connection to download the application.

2.4 Online Learning

Students and lecturers in institutions of higher education were critically hit by the unprecedented changes as a result of the Covid-19 pandemic (Chung, Mohamed Noor & Mathew, 2020). Many prestigious universities around the world have since fully adopted online learning as a way to ensure continuity of education. Online learning is a form of distance learning or distance education, which has long been a part of the American education system, and it has become the largest sector of distance learning in recent years (Bartley & Golek, 2004; Evans & Haase, 2001). There are some rules for online learning. First, make a plan. Start by deciding on a curriculum that suits your needs, and determining the optimum sequence of courses. Second, be selective. Be selective in choosing online courses, choosing the platform that will be used during the teaching and learning process and choosing the media because it affects the effectiveness of learning. Third, organized your learning environment. Create an environment that will promote learning. In terms of time, a regular schedule. The last, giving assessment, to know students' understanding, give them an assessment that shows how far their understanding.

2.5Previous Studies on MALL

There were quite a few studies about the effect of mobile phones on language learning. Mobile devices are also used in education as learning and teaching tools (Cavus & Ibrahim, 2009; Sung, Chang, & Liu, 2016). Mobile learning is perhaps becoming the best examplethat illustrates the importance of using technology as an educational tool. Beginning with the research conducted by Thornton and Houser (2005) this research is aimed to investigate the use of mobile devices in a language learning context. The participants were female Japanese university students with average ages ranged 18 to 21. This research used experimental research and questionnaire was applied and the results showed that the experimental group got better result than the control group and showed the positive effect of mobile devices.

The second research was conducted by Khodabandeh, Alian and Soleimani (2016). This research is aimed to find out the effect of MALL based task on EFL learners grammar learning. The participants were 60 Iranian Senior High School from Qom province, 160 students from Iran. The finding showed that experimental group got better result than the control group.

The third research was conducted by Baleghzadeh and Oladrostam (2011). This research is aimed to find out the effect of MALL on grammatical accuracy. The participants were 40 female pre-intermediate EFL students with average age of 20 at Kish Language Institute in Isfahan, Iran. The results showed that the participants in the experimental group displayed better performance than the participants who were in the control group. Besides, based on the researchers' observations, it could be concluded that the participants who took part in the mobile-based task group had higher motivation to learn grammar than the control group. The findings of this study also showed that the motivated participants also performed better in the post-test achieving the goals of tasks increases their motivation.

The last research was conducted by Begum (2011). This research is aimed to investigate the prospect for cell phones as instructional tools in EFL classroom. The participants were 100 EFL students of Jahangirnagar University, a public university of Bangladesh, especially all the students were first year undergraduate students of English Department of the university. The result showed that the cell phone had great potential as an instructional tool.

There were some previous researchers on mobiles in relation to educations using experimental research and included adults learners EFL countriesbut, there were relatively few pieces dealing withusing classroom action research.



CHAPTER III

RESEARCH METHODOLOGY

This chapter discusses the methods used in this research. They cover five parts: the research design, the research context, the research participants, the data collection method and data analysis method.

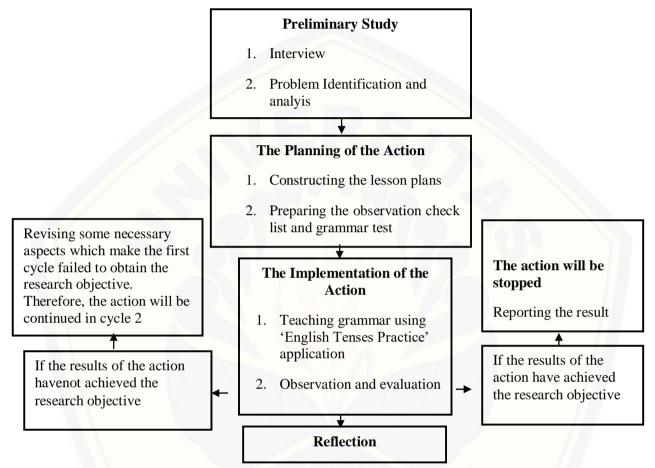
3.1 Research Design

This research was intended to improve the tenth grade students' mastery of past tense and present perfect tenses by using "English Tenses" application in mobile phone at SMAN 1 Jember. The research design that was used to achieve the objective was classroom action research. The classroom action research refers to the solution for the teacher related to the students' problem.

In this research, the researcher used the classroom action research (CAR) design by Kemmis and McTaggart (1988,19) model, each cycle consists of four stages namely preliminary study, the planning of the action, the implementation of the action, observation and evaluation and reflection. This CAR was done collaboratively with the English teacher. The collaboration focused on the planning of the action, the implementation of the action, observation, and reflection of the action. Those activities of the cycle are illustrated in the following diagram.

This research uses the procedures of the Classroom Action Research (CAR). The procedures are presented as follows

Diagram 3.2 The Design of Classroom Action Research



Adapted from Kemmis and McTaggart (1988,19)

3.1.1 The Preliminary Study

In the preliminary study, the researcher didthe interview with the English teacher to identify the problems, analyzed the problems, and formulate the problems

3.1.2 The Planning of the Action

In the planning of the action, the following activity was done by the researcher to prepare the action. First, constructing the lesson plans for the first cycle collaboratively with the English teacher. Second, preparing the observation guide. Third, constructing the grammar test (test of simple past tense and present

perfect tense). The last, preparing the mobile phone as the dealing media, especially by using "English Tenses Practice" application.

3.1.3 The Implementation of The Action

After designing the action plans, the researcher implemented the action. The action given to the participants was teaching grammar (simple past tense and present perfect tenses) by using "English Tenses Practice" application. The action in each cycle was done in two meetings. The action in each meeting was done based on the lesson plans constructed. The teaching learning activities in Cycle 1 can be seen in the lesson plans (enclosed in Appendix D and E).

3.1.4 Observation and Evaluation

Observation

In this research, observation was done to get the data about the students' participation during the teaching and learning process. During the observation, the observation guide in the form of checklist was used to record the students' participation with the following indicators (1) The students pay attention to the teacher's explanation, (2) The students ask questions related to the material they don't understand, (3) The students do the exercises in the application, (4) The students answer the teacher's oral questions.

Evaluation

In this research, the types of evaluation that was used, were process evaluation and product evaluation. Process evaluation was used to evaluate the students' participation and their ability to do the tasks given during the teaching learning process. The product evaluation in the form of tense test was used to evaluate the students' mastery of past tense and present perfect tense by using "English tenses Practice" application after the action given. The instrument of grammar test is enclosed in Appendix F.

3.1.5 Reflection of The Action

In this step, the researcher didthe reflection of the results of the grammar test and the result of observation. It was intended to find the weaknesses and the strength of the action in the first cycle.

3.2 Intervention Design

The researcher taugh the grammar by using "English Tenses Practice" application as the learning media and focusing on the past tense and present and perfect tense as stated in the basic competence 3.6 and 4.6 of the Curriculum 2013 for the tenth grade level. In the first meeting, the students learned about past tense and present perfect tense after the researcher gave an explanation and the examples of those two tenses. Not only that, the researcher introduced and showed how to use the media that would be used during the teaching and learning process namely "English Tenses Practice" application and asked the students to download that application and do the exercise in it. To check the students' understanding, the researcher gave a conversation and asked the students to underline the tenses used in the conversation focused on past tense and present perfect tense.

The actions in each meeting were the same as the first meeting, but there was a difference in the task given. In the second meeting there were two task given, the first task was do the exercises about past tense and present perfect tense in the application and the second task was changing the verb into correct forms. The time allocation in each meeting was 2×45 minutes.

3.3 The Research Context

This research was conducted in SMAN 1 Jember. The classroom action research was conducted at this school because of three reasons. Firstly, the students (the participants) at this school had difficulties in learning grammar, especially simple past tense and present perfect tense. Secondly, the English teacher never uses the application in mobile as media in teaching grammar. Thirdly, the researcher had

done KKPLP at this school, so it was easier to get the permission from the English teacher and the principal to conduct this classroom action research.

The English teacher usually teaches English, especially grammar by using the coursebook and makes the students easily to get bored. Therefore, the researcher would teach grammar by using "English Tenses Practice" application.

3.4 The Research Participants

The participants of this research were the tenth grade students in SMAN 1 Jember, especially the tenth grade students of science three (X MIPA 3) in the 2019/2020 academic year. This class was determined purposively as the research participants because they had problems with grammar especially the use ofpast tense and present perfect tense. The researcher chose the tenth grade students in class science three (X MIPA 3) as the participants because this class had the lowest mean score of English among the other class. The mean score was 78 (see Appendix C). Besides, they were still passive than the other class because they were confused in using verb 1, verb 2 and verb 3.

3.5 Data Collection Methods

In this research, there were 4 data collection methods that were used by the researcher in this research. Two of them were primary data such as test (tense test) and observation and two of them as supporting data were interview and documentation.

3.5.1 Test

The test in this research was the tense test of simple past tense and present perfect tense. Hughes (2003) states a test is a tool to measure the students' achievement. It was given to the participants to assess the students' mastery of simple past tense and present perfect tense after they were taught by using "English Tense Practice" application. In constructing the test, it must be valid and reliable. It is in line with Hughes (2003) a good test should have validity and reliability. The validity of the test can be seen if it measures accurately what it is intended to measure. In order to achieve the validity of the grammar post-test, the researcher constructed the test based on the basic competence 3.6 and 4.6 as stated in the 2013 English curriculum for senior high school. The curriculum states that the students could understand the social function and the formula of the tenses (simple past tense and present perfect tense).

In terms of reliability of the test, the researcher used inter-rater reliability. Reliability is often defined as the consistency of measurement (Carr, 2011). The test was constructed in the form of an objective test with multiple choices that consisted of 30 questions with four options. The students were given 70 minutes to do the test.

3.5.2 Observation

In this research, the observation was done to get the data about the students' participation in learning simple past tense and present perfect tense by using "English Tenses Practice" application in each meeting. The observation was conducted to observe the students' participation during the teaching learning process and used open ended observation to record critical insidents. During the observation, the observation guide in the form of checklist was used to record the students' participation with the following indicators (1) The students pay attention to the teacher's explanation, (2) The students ask questions related to the material they don't understand, (3) The students do the exercises in the application, (4) The students answer the teacher's oral questions

The observation guide is as follows.

The Observation Checklist of the Students' Participation

NO	NAME	INDICATORS				ACTIVE	PASSIVE
		1	2	3	4		

Note :

- 1. The students pay attention to the teacher's explanation about simple past tense and present perfect tense
- 2. The students ask questions about simple past tense and present perfect tense
- 3. The students do the exercises in the application
- 4. The students answer the teacher's oral questions
- Active : The students were considered active if they did at least three or more indicators of participation

Passive : The students were considered passive if they did only one or two indicators of participation

3.6 Data Analysis Method

In this research, the data were collected by using grammar test and observation. The data were quantitative from the results of grammar test and qualitative from the result of observation. The results of grammar test collected were analyzed by using the formula below

$$\mathbf{P} = \frac{n}{N} x \ 100\%$$

Note:

P = The percentage of the students who got score \geq 70 in the grammar test.

n = The number of the students who got score ≥ 70 in the grammar test.

N = The number of the participants.

Then, the data collected from observation (the result of check list) were analyzed descriptively and quantitativelyin the percentage below.

$$P = \frac{n}{N} x \ 100\%$$

Note:

P = The percentage of the students who were active in the teaching and learning process

n = The number of the students who were active in the teaching and learning process

N = The number of the participants.

(Adopted from: Sugiyono, 2012)

CHAPTER V CONCLUSION AND SUGGESTION

This chapter presents the conclusion and suggestions of this research as follows.

5.1 Conclusion

Based on the results of the data analysis and discussion above, it could be concluded the following points.

- The use of mobile phone of "English Tenses Practice" application could improve the students of Class X MIPA 3 at SMAN 1 Jember in the 2019/2020 academic year. The improvement could be seen from the result of the students' grammar mastery of simple past tense and present perfect tense test in the first cycle compared with the students' English previous score from the English teacher. Before the actions were implemented, there were only 52.94% of the students who got score ≥ 80 in the grammar test. After implementing the actions in the first cycle, the result showed that 91.17% of the students (31 of 34 students) could achieve the passing grade.
- 2. The use of mobile phone of "English Tenses Practice" application could improve the students' active participation during the teaching learning process of grammar at SMAN 1 Jember in the 2019/2020 academic year. The result of the classroom observation showed that the percentage of the students' active participation during the teaching and learning process of grammar improved from 70% (before the action given) to 85.29% after the action given in the first cycle.

5.2 Suggestions

Considering the results of the implementation of using mobile phone of "English Tenses Practice" application that could improve the students' active participation and their grammar mastry of simple past tense and present perfect tense, there are some suggestions which are proposed to the following people.

1. The English Teacher

It is suggested to the English teacher to use mobile phone or a certain application in mobile phone as the instructional media in teaching English not only for teaching grammar, but also other English skills and other English components.To check students' understanding, provide your own exercises and gave to the students. It is due to the fact that the use of mobile phone can improve the students' active participation and their grammar mastery.

2. The Future Researchers

The future researchers are suggested to use the research results as a reference to conduct a further research with the same or different research design to develop the teaching quality in the classroom and professional teachers.

REFERENCES

- Ababneh, S. (2017). Using mobile phones in learning English: The case of Jordan. Journal of Education and Human Development, 6(4), 120-128. doi: 10.15640/jehd.v6n4a14.
- Arikunto, S. (2002). Prosedure Penelitian: *Suatu pendekatan praktek*. (Edisi Revisi). Jakarta: Rineka Cipta.
- Attewell, J. and Savill-Smith, C. (2004) 'm-Learning and social inclusion focussing on learners and learning', *Learning with mobile devices: research* and development, Paper presented at the MLEARN 2003, J. Attewell and C. Savill-Smith (Eds), LSDA: London, pp.3–12. In proceedings.
- Baleghizadeh, S., & Oladrostam, E. (2011). The effect of mobile assisted language learning (MALL) on grammatical accuracy of EFL participants. *MEXTESOL Journal*, 34(2), 117-123
- Bartley, S. J., & Golek, J. H. (2004). Evaluating the Cost Effectiveness of Online and Face-to-Face Instruction. *Educational Technology & Society*, 7(4), 167–175
- Begum, R. (2011). Prospect for cell phones as instructional tools in the EFL classroom: A case study of Jahangirnagar University, Bangladesh. *English Language Teaching*, 4(1), 105-115
- Carr, N.T. (2011). *Designing and analyzing language tests*. Oxford: Oxford University Press.
- Chung, E., Noor, N. M., & Vloreen Nity Mathew. (2020). Are you ready? An assessment of online learning readiness among university students. *International Journal of Academic Research in Progressive Education and Development*, 9(1), 301–317
- Cohen, L., Manion, L., & Morison, K. (2000). *Research method in education*. London: RouteledgeFalmer
- Cystal, D. (1996). *Cambridge Encyclopedia of Language*. Cambridge: Cambridge University Press.
- Dudeney, G. & Hockly, N. (2007). *How to Teach English with Technology*. Harlow: Pearson Education Limited.
- Gamlo, N. (2019). The Benefits of Integrating the Learn English Grammar Application Into the Saudi EFLPre-Intermediate Prepatory Year Classroom. *International journal of english language education*, 7(1). doi: 10.5296/ijele.v6i2.14310

- Gass, S.M. and Selinker, I. (2008). *Second Language Acquisition: an Introductory Course*. Mahwah: Lawrance Eribaum Associates, Inc.
- Hughes, A. (1989). Testing for Language Teachers. Cambridge: University Press.
- Hughes, A. (2003). *Testing for Language Teachers*, Second Edition. Cambridge: Cambridge University Press.
- Kemmis, S., McTaggart, R., & Nixon, R. (2014). *The Action Research Planner*. *Doing Critical Participatory Action Research*. Singapore: Springer Science.
- Khodabandeh, F., Aliyyan, J., &Soleimani, H.(2016). The effect of MALL- Based Task on EFLLearners Grammar Learning. *Teaching English with Technology*, 17(2), 29-41
- Knapps, P. & Watkins, M. (2005). Genre, Text, Grammar. Sydney: University of New South Wales Press Ltd.
- Mart, C. T. (2013). Teaching Grammar in Context: Why and How?. *Theory and Practice in Language Studies*, 3(1), 124-129. doi: 10.4304/tpls
- Mosher, B. (2007). Is your learning about mastery or competency? *Chief Learning Officer*. Retrieved from http://clomedia.com/articles/view/is_your_learning_about_mastery_or_com_petency
- Muhammed, A. A. (2014). The Impact of Mobile Language Learning on the Part of English Foreign Language (EFL) University Students. *ProcediaSocial and behavioral* sciences, 136, 104-108
- Naz, A.A. & Akbar, R.A (2016). Use of Media for Effective Instruction its Importance: Some Consideration. *Journal of Elementary Education*, 18(1-2) 35-40, Retrieved from <u>http://pu.edu.pk/images/journal/JEE/PDF-Files/JEE-18(1-2)%20No_3.pdf</u>
- Prensky, M. (2005). What can you learn from a cell phone? Almost anything!. *Innovate: Journal of Online Education*, 1(2), 1-8. Retrieved from <u>https://nsuworks.nova.edu/cgi/viewcontent.cgi?article=1173&context=innov</u> <u>ate</u>
- Sadiq, R. B., Cavus, N., & Ibrahim, D. (2019). Mobile Application Based on CCI Standards to Help Children Learn English as a Foreign Language. *Interactive Learning Environments*. doi: 10.1080/10494820.2019.1579239
- Sugiyono. (2012). *Metode Penelitian Kuantitatif, Kualitatif dan R&D*. Bandung: Alfabet.

Swan, M. (2005). Practical English Usage (3rd ed.). Oxford University Press.

- Tabbert, Russell. (1984). Parsing the Question Why Teach Grammar. *The English Journal*. *73*(8), 38-42
- Taleb, Z. and Sohrabi, A. (2012). 'Learning on the move: the use of mobile technology to support learning for university students'. *Procedia Social and Behavioral Sciences*. 69, 1102-1109. Elsevier Ltd.
- Thornbury, Scott. (1999). How to Teach Grammar. Essex: Pearson Education Limited.
- Trifanova, A., Knapp, J., Ronchetti, M., &Gamper, J. (2004). *Mobile ELDIT: Challenges in the Transitions from an e-Learning to an m-Learning System.* Trento: University of Trento.
- Ur, P. (1988). *Grammar Practice Activities*. Cambridge: Cambridge University Press.
- VanPattern, B. and Bennati, A.G. 2010, *Key Terms in Second Language Acquasition*. Great Britain: Mpg Books Group.
- Yule, G. 2010. *The Study of Language*, Fourth Edition. Cambridge: Cambridge University Press.

Appendix A

RESEARCH MATRIX

TITLE	RESEARCH QUESTIONS	VARIABLE	INDICATORS	DATA RESOURCES	RESEARCH METHOD
The Use of	1. How can the	1. Independent	1. Independent	1. Participants	1. Research Design
"English	use of	a). The Use of	a) The students	a). The tenth grade	The classroom action research with
Tenses	"English	"English	have to	students of	the cycle model. Each cycle
Practice"	Tenses	Tenses	download the	science three in	consists of four stages:
Application	Practice"	Practice"	"English	the academic	a. The planning of the action.
in Mobile	Application	Application	Tenses	year of 2020-	b. The implementation of the action
Phone to	in Mobile	in Teaching	Practice"	2021	c. The observation and evaluation.
Improve the	Phone	Grammar	Application		d. Data analysis and reflection of
Tenth Grade	Improve the	(Past tense	b) The students	2. The	the action
Students'	Tenth Grade	and Present	Open the	Collaborator	
Grammar	Students'	Perfect	"English	The tenth grade	2. Area determination method.
Mastery of	Grammar,	tenses)	Tenses	English	Purposive method
Past Tense	Mastery of		Practice"	Teacher.	
and Present	Past Tense	2. Dependent	Application		3. Participant determination
Perfect	and Present	b). The Tenth	c) The students	3. Documents	method
Tenses at	Perfect	Grade	choose part	a). The list of the	Purposive method
Senior High	Tenses at	Students'	of tenses (past	names of the	
School	SMAN 1	Grammar	tense and	participants.	4. Data collection methods
	Jember?	Mastery of	present	b). The previous	a.Grammar test
		Past tense	perfect tense)	grammar test	b.Observation Primary
	2. How can the	and Present	d) The students	scores from the	data
	use of	Perfect tenses	click the	English teacher.	
	"English		example of		3.Interview
	Tenses		past tense and		4. Documentation.
	Practice"		present perfect		Supporting data
	application		tense. Then,		
	in mobile		the students		
	phone give		will know the		

contribution	pattern of past	5. Data analysis method.
to the tenth	tense and	5. Data analysis method.
		a The data collected from
grade	present perfect	a. The data collected from
students to	tense	grammar test will be
improve	e) The students	analyzed by using the
their tense	do the exercise	formula below
mastery of	of past tense	E= n/N x 100%
past tense	and present	
and present	perfect tense	NOTE
perfect tense	(multi-choice	E : The precentate of the students
at SMAN 1	and sentence	who got score \geq 70 in the
Jember?	arrangement)	grammar test.
	f). The students	n : The number of the students who
	know wether	get score ≥ 70 in the grammar
	the answer is	test.
	true or false	N: The number of participants
	II. Dependent	b. The data collected from
	The students'	observation in the form of
	scores of	field note in each meeteing
	grammar test.	were analyzed descriptively
	grammar test.	
		students' participation in the
		teaching and learning
		process of grammar by using
		"English Tenses Practice"
		application.

Appendix B

INSTRUMENT TO GET THE DATA IN PRELIMINARY STUDY

I. Interview Guide

No	Questions	Answer
1.	What curriculum do you use to teach English?	Curriculum 2013
2.	How do you teach English?	I teache English by using course book (UKBM), internet and media
3.	How about the students' participation in the classroom?	Only 70% of the students are active in the classroom
4.	What language skill or components do the students have the most problem?	Most of them have problem in language components like grammar and vocabulary
5.	How do you solve the problem?	By using students' background knowledge and media
6.	What media do you use in the teaching grammar?	Internet, power point
7.	How about the students' participation?	Most of the students are active in the class room, especially when they have mistake
8.	Do you use course book as the main learning materials?	Yes, but sometimes I also use media to make the students easier to understand
9.	What is the function of using the course book?	The course book named UKBM, by using UKBM the students can learn in three books or sources because UKBM contains of three books

10.	Have you ever used	Yes, I have used mobile phone; but, I
	application in the mobile	haven't use the application in
	phone as media in teaching	teaching English
	English?	
11.	What is the effect of using the	The effect is the students more
	mobile phone as media in	interested in learning English
	learning English?	

12. Documentation

No.	The Data Taken	Data Resource
1.	The names of the research participants (Class X MIPA	School Document
	3) at SMAN 1 Jember in the2019/2020 academic year	

Appendix C

The Students' English Previuos Score

NO	NAME	SCORE	
1.	ARA	76	
2.	AFS	78	
3.	AAR	78	
4.	AARM	78	
5.	AEP	66	
6.	AN	76	
7.	AWS	86	
8.	AEP	86	
9.	ALIK	86	
10.	ASC	88	
11.	AMP	88	
12.	ANZ	86	
13.	ARA	88	
14.	BNTA	56	
15.	CDU	86	
16.	DARD	46	
17.	GK	66	
18.	GAA	90	
1 <mark>9</mark> .	HNFA	88	
20.	KA	88	
21.	MAS	66	
22. MNS		90	
23.	MCBS	86	
24.	MDRVA	70	
25.	MII	88	
26.	NAZ	86	

27.	NAT	86
28.	NTA	86
29.	RA	76
30.	RAH	76
31.	SRY	90
32.	SDR	46
33.	TQAF	76
34.	ZAEP	76

The main score is 78

Appendix D LESSON PLAN I

School	: SMA 1 JEMBER
Subject	: English
Class/Semester	: X / 1
Language Component	: Grammar
Theme	: Simple Past Tense and Present
	Perfect Tense
Time Allocation	: 2x45 minutes

I. CORE COMPETENCE

KI 1 : Menghayati dan mengamalkan ajaran agama yang dianutnya

- KI 2 : Menunjukkanperilaku jujur, disiplin, tanggung jawab, peduli (gotong royong, kerjasama, toleran, damai), santun, responsif,dan pro-aktif sebagai bagian dari solusi atas berbagai permasalahan dalam berinteraksi secara efektif dengan lingkungan sosial dan alam serta menempatkan diri sebagai cerminan bangsa dalampergaulan dunia
- KI 3 : Memahami, menerapkan, dan menganalisis pengetahuan faktual, konseptual, procedural dan metakognitif berdasarkan rasa ingintahunya tentang ilmu pengetahuan, teknologi, seni, budaya, dan humaniora dengan wawasan kemanusiaan, kebangsaan, kenegaraan, dan peradaban terkait penyebab fenomena dan kejadian, serta menerapkan pengetahuan prosedural pada bidang kajian yang spesifik sesuai dengan bakat dan minatnya untuk memecahkan masalah
- KI 4 : Mengolah, menalar, menyaji, dan mencipta dalam ranah konkret dan ranah abstrak terkait dengan pengembangan dari yang dipelajarinya di sekolah secara mandiri serta efektif dan kreatif, dan mampu menggunakan metoda sesuai kaidah keilmuan.

BASIC COMPETENCE	INDICATORS
3.6Menerapkan fungsi sosial, struktur teks, dan unsur kebahasaan teks interaksi transaksional lisan dan tulis yang melibatkan dan tulis yang melibatkan informasi terkait informasi terkait keadaan/tindakan/ kegiatan/kejadian yang dilakukan/terjadi di waktu lampau yang merujut waktu terjadinya dan kesudahannya, sesuai dengan konteks	 INDICATORS 3.6.1 Identifying the content of the conversation about past events 3.6.2 Mentioning the types of tenses in the conversation 3.6.3 Identifying the formula of simple past tense 3.6.4 Identifying the formula of present perfect tense
penggunaannya. (Perhatikan unsur kebahasaan simple past tense vs present perfect tense).	
 4.6 Menyusun teks interaksi itransaksional, lisan dan tulis, pendek dan sederhana, yang melibatkan tindakan memberi dan meminta informasi terkait keadaan/tindakan/ kegiatan/kejadian yang dilakukan/terjadi di waktu lampau yang merujuk waktu terjadinya dan kesudahannya, dengan memperhatikan fungsi sosial, struktur teks, dan unsur 	4.6.1 Underlining the tenses that are used in the conversation and giving the reason (focus on simple past tense and present perfect tense)

II. BASIC COMPETENCE AND INDICATORS

kebahasaan	yang	benar	dan
sesuai kontel	ks.		

III. LEARNING OBJECTIVES

After the end of the lessons:

- 1. the students are able to identify the past events in the conversation
- 2. the students are able to mention the types of tenses used in the conversation
- 3. the students are able to identify the formula of simple past
- 4. the students are able to identify the formula of present perfect tense
- 5. the students are able to underline the tenses that are used in the conversation and giving the reason (focus on simple past tense and present perfect tense)

IV. LEARNING MATERIALS

a. Simple Past Tense

1. Definition of simple past tense

Simple past tense is used to express the actions that happened in the past

2. The puprose of simple past tense

To express the actions that happened in the past

3. The formula of simple past tense

Subject + V2 + Object

(+) I walked to school yesterday

Subject + didnot + V1 + Object

(-) I didn't walk to school yesterday

Did + **subject** + **V1** + **Object**

(?) Did you walk to school yesterday?

4. The example of simple past tense

- a. I bought a new car three days ago.
- b. He didn't like tomatoes before.
- c. Did you come to class yesterday?

b. Present Perfect Tense

1. Definition of present perfect tense

The present perfect tense is also used to express actions that started in the past but continue to the present.

2. The purpose of present perfect tense

- a. To express the actions of duration that occurred in the past (before now) of unspecified time
- b. To express the actions that started in the past but continue to the present
- c. To express the actions that started in the past but stopped recently

3. The formula of present perfect tense

Subject + has/have + verb III

(+) I have known Karen since 1994.

Subject + has/have + not + verb III

(-) I haven't known Karen since 1994.

Have/has + subject + verb III

(?) Have you known Karen since 1994?

4. The examples of present perfect tense

- a. They have moved into a new apartment.
- b. I haven't attended any parties since I came here.
- c. Have you eaten today?

V. TEACHING METHOD

Model : Discussion

VI. MEDIA AND LEARNING RESOURCHES

Media :

- a. Google meet
- b. Laptop
- c. PPT
- d. "English Tenses Practice" Application



Englis	sh Gramma	r <u> 🕿</u>	• * •
-	Past	Present	Future
Simple	Past Simple	Present Simple	Future Simple
Perfect	Past Perfect	• • Present Perfect	Future Perfec
Continuous	-> Past Continuous	Present Continuous	Future Continuous
Perf			-

Learning Resources :Internet (<u>http://americanenglish.state.gov/files/ae/resource_files</u>

http://learnenglish.britishcouncil.org/en)

Activity	Description	Time Allocation
Set Induction	 The teacher greets and asks the students to pray together. The teacher checks the students' attendance. The teacher shows a conversation about a past event. The teacher asks some leading questions. a) Do you know what the conversation is talking about? b) What tenses that is used in the conversation? 	10'

VII. LEARNING ACTIVITIES

	c) Do you know the formula of the tenses that are used in
	the conversation?
	5. The teacher tells the material and the learning goal.
	1. The teacher shows the conversation about past events
	2. The teacher asks the students to pay attention the use
	of the tenses
	3. The teacher explains the definition of the tenses (simple
	past tense and present perfect tense).
	4. The teacher shows the examples of simple past tense
	and present perfect tense
	5. The teacher introduces the medium that is used during
	the teaching learning process named "English Tenses
	Practice"
	6. The teacher asks the students to download this
Main	application in the play store or app store
Activity	7. The teacher shows how to use this application as a 60'
	media in teaching learning process
	8. The teacher gives the opportunity to students to ask
	questions about the use of simple past tense and present
	perfect tense.
	9. The teacher asks the students to do the exercises in the
	"English Tenses Practice" application about simple past
	tense and present prfect tense in the form of multiple
	choice, then screenshot the result
	10. The teacher asks the students to underline the tenses that
	are used in the conversation focused on simple past
	tense and present perfect tense and give a reason
	11. The teacher discusses the students' work with the class

Closure

VIII. SCORING

a. Process Assessment

Satuan Pendidikan	: SMAN 1 JEMBER
Mata Pelajaran	: Bahasa Inggris
Tahun Pelajaran	: 2019-2020

NO	NAME	ME INDICATORS				ACTIVE	PASSIVE
		1	2	3	4		

Notes :

- 1. The students pay attention to the teacher's explanation about simple past tense and present perfect tense
- 2. The students ask questions about simple past tense and present perfect tense
- 3. The students do the exercises in the application
- 4. The students answer the teacher's oral questions

Active : When the students at least fulfill 3 indicators of participations

Passive : When the students fulfill one or two indicators of participations

b. Product Assessment

Satuan Pendidikan	: SMA N 1 JEMBER
Mata Pelajaran	: Bahasa Inggris
Tahun Pelajaran	: 2019-2020

Pengetahuan & Keterampilan

Instruction : Please identify the use of simple past tense and present perfect tense that are used in the conversation and give a reason!

The Scoring Rubric

NO	GRADATION SCORE	SCORE RANGE			
1.	Very Good	80-100			
2.	Good	70-79			
3.	Fair	60-69			
4.	Poor	<60			

The Collaborator

The Researcher

MUHAMAD ZAINURI, S.Pd

NIP: -

DIAN PRATIWI

NIM. 160210401012

The Students' Worksheet

Task 1 (doing in pairs)

Identify the use of simple past tense and present perfect tense that is used in this conversation by underlining the sentences!

Jimmy : "Hi, Alex."

Alex : "Hallo, Jim."

Jimmy ; "I haven't seen you for a week, where have you been?"

Alex : "I went to Bali for holiday."

Jimmy : "Oh, it sounds great. With whom did you go there?"

Alex : "I went there with my brother, any way where did you go in holiday?"

Jimmy : "I didn't go anywhere, I just stayed at home."

Alex : "Poor you! Just kidding Jim! What have you done in this holiday?"

Jimmy : "I have helped my sister prepare her wedding party."

Alex : "When will it be held?"

- Jimmy : "Next week and I have sent the wedding invitation to your parents, and for you don't forget to come."
- Alex : "Oh, I see, actually my mother has told me about it, but I forget. Ok, I hope I can come."
- Jimmy : "I hope so. Alex, I am so sorry I am in a hurry because I should escort my mother to the market."
- Alex : "It's Ok, be careful on the way Jim."
- Jimmy : "Yeaahh."

Answer key

Task 1

- 1. Present perfect tense : I haven't se
- 2. Simple past tense
- 3. Simple past tense
- 4. Simple past tense
- 5. Simple past tense
- 6. Simple past tense
- 7. Present perfect tense
- Present perfect tense wedding party
- 9. Present perfect tense parents

10. Present perfect tense

- : I haven't seen you for a week
- : Where were you?
- : I went to Bali for holiday
- : With whom did you go there?
- : Where did you go along holiday?
- : I didn't go anywhere, I just stayed at home
- : What have you done in this holiday?
- : I have helped my sister to prepare her
- : I have sent the wedding invitation to your
- : Actually my mother has told me about it

Appendix E

LESSON PLAN II

School	: SMA 1 JEMBER				
Subject	: English				
Class/Semester	: X / 1				
Language Componen	t : Grammar				
Theme	: Simple Past Tense and Present				
Perfect Tense					
Time Allocation	: 2x45 minutes				

I. CORE COMPETENCE

KI 1 : Menghayati dan mengamalkan ajaran agama yang dianutnya

- KI 2 : Menunjukkanperilaku jujur, disiplin, tanggung jawab, peduli (gotong royong, kerjasama, toleran, damai), santun, responsif,dan pro-aktif sebagai bagian dari solusi atas berbagai permasalahan dalam berinteraksi secara efektif dengan lingkungan sosial dan alam serta menempatkan diri sebagai cerminan bangsa dalampergaulan dunia
- KI 3 : Memahami, menerapkan, dan menganalisis pengetahuan faktual, konseptual, procedural dan metakognitif berdasarkan rasa ingintahunya tentang ilmu pengetahuan, teknologi, seni, budaya, dan humaniora dengan wawasan kemanusiaan, kebangsaan, kenegaraan, dan peradaban terkait penyebab fenomena dan kejadian, serta menerapkan pengetahuan prosedural pada bidang kajian yang spesifik sesuai dengan bakat dan minatnya untuk memecahkan masalah
- KI 4 : Mengolah, menalar, menyaji, dan mencipta dalam ranah konkret dan ranah abstrak terkait dengan pengembangan dari yang dipelajarinya di sekolah secara mandiri serta efektif dan kreatif, dan mampu menggunakan metoda sesuai kaidah keilmuan.

BASIC COMPETENCE	INDICATORS		
3.6Menerapkanfungsisosial,struktur teks, danunsurkebahasaanteksinteraksi	3.6.1 Identifying the past events in the conversation3.6.2 Mentioning the type of tenses		
transaksional lisan dan tulis yang melibatkan tindakan memberi dan meminta informasi torkait	 used in the conversation 3.6.3 Identifying formula of simple past tense 3.6.4 Identifying the social function 		
informasi terkait keadaan/tindakan/ kegiatan/kejadian yang dilakukan/terjadi di waktu lampau yang merujuk waktu terjadinya dan kesudahannya, sesuai dengan konteks penggunaannya. (Perhatikan unsur kebahasaan <i>simple past</i> <i>tense vs present perfect tense</i>).	and the formula of present perfect tense		
 4.6 Menyusun teks interaksi transaksional, lisan dan tulis, pendek dan sederhana, yang melibatkan tindakan memberi dan meminta informasi terkait keadaan/tindakan/ kegiatan/kejadian yang dilakukan/terjadi di waktu lampau yang merujuk waktu terjadinya dan kesudahannya, dengan memperhatikan fungsi sosial, struktur teks, dan unsur 	4.6.1 Changing the word in the parentheses by using simple past tense or present perfect tense		

II. BASIC COMPETENCE AND INDICATORS

III. LEARNING OBJECTIVES

After the end of the lessons:

- 1. the students are able to identify the past events in the conversation
- 2. the students are able to mention the types of tenses used in the conversation
- 3. the students are able to identify the formula of simple past
- 4. the students are able to identify the formula of present perfect tense
- the students are able to change the word in the parentheses by using simple past tense or present perfect tense

IV. LEARNING MATERIALS

Reviewing the previous materials

- 1. Do you still remember what we have learned in the previous meeting?
- 2. What is simple past tense?
- 3. Please give examples of simple past tense sentences!
- 4. What is present perfect tense?
- 5. Please give examples of present perfect tense sentences!

V. TEACHING METHOD

Model : Discussion

VI. MEDIA AND LEARNING RESOURCHES

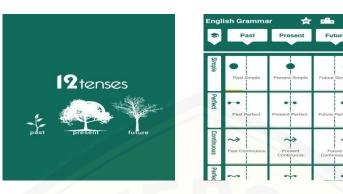
Media

a. Google Meet

٠

- b. Laptop
- c. PPT

d. "English Tenses Practice" Application



Learning Resources :Internet (<u>http://americanenglish.state.gov/files/ae/resource_files</u>

http://learnenglish.britishcouncil.org/en)

Activity	Description	Time Allocation
Set Induction	Description1. The teacher greets and asks students to pray together.2. The teacher checks the students' attendance.3. The teacher shows a conversation about past events.4. The teacher asks some leading questions.a). Do you know what the conversation is talking about?b). What tenses that are used in the conversation?c). Do you know the formula of the tenses that are used in the conversation?5. The teacher tells the material and learning goals.	
Main Activity	1. The teacher shows the conversation about past events	60'

VII. LEARNING ACTIVITIES

	2. The teacher asks the student to pay attention to the use of			
	the tenses			
	3. The teacher gives the opportunity to the students to ask			
	questios about simple past tense and present perfect tense.			
	4. The teacher asks the students to do the exercises about			
	simple past tense in the "English Tenses Application" in			
	the form of arranging sentences, then screenshot the result			
	5. The teacher asks the students to do the exercises about			
	present perfect tense in the "English Tenses Application"			
	in the form of arranging sentences, then screenshot the			
	result			
	6. The teacher asks the students to change the word in the			
	parentheses by using simple past tense or present perfect			
tense				
7. The teacher discusses students' work with the class				
	1. The teacher guides the students to conclude the Q-A			
	about the main points			
	2. The teacher tell the students to study hard to prepare the			
Closure	test in the next meeting about simple past tense and 10°			
	present perfect tense			
	3. The teacher closes the teaching-learning activities by			
	greetings the students.			

VIII. SCORING

a. Process Assessment

Satuan Pendidikan	: SMAN 1 JEMBER
Mata Pelajaran	: Bahasa Inggris
Tahun Pelajaran	: 2019-2020

NO	NAME	INDICATORS			ACTIVE	PASSIVE	
		1	2	3	4		

Note :

- 1. The students pay attention to the teacher's explanation about simple past tense and present perfect tense
- 2. The students ask questions about simple past tense and present perfect tense
- 3. The students do the exercises in the application
- 4. The students answer the teacher's oral questions

Active : When the students at least fulfill 3 indicators of participations

Passive : When the students fulfill one or two indicators of participations

b. Product Assessmen	t
Satuan Pendidikan	: SMA N 1 JEMBER
Mata Pelajaran	: Bahasa Inggris
Tahun Pelajaran	: 2019-2020

Instruction : Please identify the use of simple past tense and present perfect tense that is used in the conversation in a group, answer the multiple choice and arrange the sentences individually .

The Scoring Rubric

NO	GRADATION SCORE	SCORE RANGE
1.	Very Good	80-100
2.	Good	70-79
3.	Fair	60-69
4.	Poor	<60

The Collaborator

The Researcher

MUHAMAD ZAINURI, S.Pd

DIAN PRATIWI

NIP: -

NIM. 16021040101

Students' Worksheet

I. Change the word in parentheses by using simple past tense or present perfect tense!

Jimmy : "Hi, Alex."

Alex : "Hallo, Jim."

Jimmy ; "I...... (not,see) you for a week, where have you been?"

Alex : "I...... (go) Bali for holiday."

Jimmy : "Oh, it sounds great. With whom you (go) there?"

Alex : "I..... (go) there with my brother, any way where..... you (go)along holiday?"

Jimmy : "I (not,go) anywhere, I just..... (stay) at home."

Alex : "Poor you! Just kidding Jim! What.....you (do)during holiday?"

Jimmy :"I...... (help) my sister prepare her wedding party."

Alex : "When will it be held?"

Jimmy : "Next week and I(send) the wedding invitation to your parents, and for you don't forget to come."

Alex : "Oh, I see, actually my mother......(tell) me about it, but I forget. Ok, I hope I can come."

Jimmy : "I hope so. Alex, I am so sorry I am in a hurry because I should escort my mother to the market."

Alex : "It's Ok, be careful on the way Jim."

Jimmy : "Yeaahh."

- 1. Haven't seen
- 2. Went
- 3. Did, go
- 4. Went
- 5. Did, go
- 6. Didn't go
- 7. Did,do
- 8. Helped
- 9. Have sent
- 10. Has told

Appendix

GRAMMAR POST TEST

Name	
Students' number/ Class	
Time	45 minutes

Construct a dialogue about past event that consists of 5 simple past tense and 5 present perfect tense!



Appendix G

The Result of Classroom Observation in the First Meeting

No	NamesIndicators				Total	Re	esult	
		1	2	3	4		active	Passive
1.	ARA			\checkmark		2		\checkmark
2.	AFS		V		\checkmark	4		
3.	AAR	\checkmark			\checkmark	4		
4.	AARM	\checkmark				3	\checkmark	
5.	AEP				\checkmark	2		\checkmark
6.	AN	\checkmark				3	\checkmark	
7.	AWS	\checkmark			\checkmark	3	\checkmark	
8.	AEP	\checkmark	\checkmark		17	3	\checkmark	
9.	ALIK	\checkmark				3	\checkmark	
10.	ASC	\checkmark	\checkmark			2		
11.	AMP					2		\checkmark
12.	ANZ			\checkmark		2		\checkmark
13.	ARA	\checkmark	V			3		
14.	BNTA	\checkmark	\checkmark			3		
15.	CDU	\checkmark	\checkmark	\checkmark	\checkmark	4	\checkmark	
16.	DARD		\checkmark	\checkmark		3		
17.	GK	\checkmark		\checkmark	\checkmark	3	V	
18.	GAA	\checkmark		\checkmark	\checkmark	3	\checkmark	7
19.	HNFA	\checkmark				3	\checkmark	
20.	KA		\checkmark			3	\checkmark	
21.	MAS		\checkmark	\checkmark		3	\checkmark	
22.	MNS	\checkmark	\checkmark	\checkmark	\checkmark	4	\checkmark	
23.	MCBS				\checkmark	4		
24.	MDRVA					3		
25.	MII					3		
26.	NAZ	\checkmark	1	\checkmark		2		

27.	NAT	\checkmark	\checkmark	\checkmark	\checkmark	4	\checkmark	
28.	NTA	V	V	\checkmark		3	\checkmark	
29.	RA	\checkmark	\checkmark	\checkmark		3	\checkmark	
30.	RAH			\checkmark		3	\checkmark	
31.	SRY		\checkmark	\checkmark		3		
32.	SDR	\checkmark			\checkmark	3		
33.	TQAF	V	\checkmark	\checkmark		3	\checkmark	
34.	ZAEP	\checkmark		\checkmark		2		

Indicators :

- 1. The students pay attention to the teacher's explanation about simple past tense and present perfect tense
- 2. The students ask questions about simple past tense and present perfect tense
- 3. The students do the exercises in the application
- 4. The students answer the teacher's oral questions

The percentage of the active participation in the first meeting was

$$P = \frac{28}{34} X \ 100 \ \% = 82.35 \ \%$$

Appendix H

The Result of Classroom Observation in the Second Meeting

No	Names		Indicators				Result	
		1	2	3	4		active	Passive
1	. ARA			\checkmark		2		\checkmark
2.	AFS	\checkmark		\checkmark		2		\checkmark
3.	AAR	\checkmark	\checkmark	\checkmark	\checkmark	4		
4.	AARM	\checkmark		\checkmark	\checkmark	4	\checkmark	
5.	AEP	\checkmark		\checkmark		3	\checkmark	
6.	AN	\checkmark		\checkmark	\checkmark	3		
7.	AWS	\checkmark	- (\checkmark	\checkmark	3		
8.	AEP	\checkmark		\checkmark		3	\checkmark	
9.	ALIK	\checkmark		\checkmark	\checkmark	3	\checkmark	
10.	ASC	\checkmark		\checkmark	\checkmark	4		
11.	AMP	\checkmark		\checkmark	\checkmark	3		
12.	ANZ	\checkmark	\checkmark	\checkmark		4		
13.	ARA	\checkmark		\checkmark		3		
14.	BNTA	\checkmark	\checkmark	\checkmark	\checkmark	4		
15.	CDU	\checkmark		\checkmark	\checkmark	4		
16.	DARD	\checkmark	\checkmark	\checkmark		3		
17.	GK	\checkmark		\checkmark		2		\checkmark
18.	GAA	\checkmark	\checkmark	\checkmark	\checkmark	4	\checkmark	
19.	HNFA	\checkmark	\checkmark	\checkmark		3	\checkmark	
20.	KA	\checkmark		\checkmark		3	\checkmark	
21.	MAS	\checkmark	\checkmark	\checkmark		3	\checkmark	
22.	MNS		\checkmark	\checkmark	1	3	\checkmark	
23.	MCBS		\checkmark	\checkmark	\checkmark	4		
24.	MDRVA		\checkmark	\checkmark	\checkmark	4		
25.	MII		\checkmark	\checkmark		4		
26.	NAZ					3		

27.	NAT	\checkmark	 \checkmark	\checkmark	4		
28.	NTA	\checkmark	 \checkmark		3		
29.	RA	\checkmark	 \checkmark		3	\checkmark	
30.	RAH	\checkmark	 \checkmark		3	\checkmark	
31.	SRY	\checkmark	\checkmark		2		
32.	SDR		\checkmark	\checkmark	3		
33.	TQAF	\checkmark	 		3	\checkmark	
34.	ZAEP	\checkmark	 \checkmark		3	\checkmark	

Indicators :

- 1. The students pay attention to the teacher's explanation about simple past tense and present perfect tense
- 2. The students ask questions about simple past tense and present perfect tense
- 3. The students do the exercises in the application
- 4. The students answer the teacher's oral questions

The percentage of the active participation in the first meeting was

$$P = \frac{30}{34} X \ 100 \ \% = 88.23\%$$

Appendix I

The Result of Grammar Test

NO	NAME	Score	Achieved / Not achieved
1.	ARA	80	Achieved
2.	AFS	80	Achieved
3.	AAR	90	Achieved
4.	AARM	90	Achieved
5.	AEP	90	Achieved
6.	AN	90	Achieved
7.	AWS	90	Achieved
8.	AEP	80	Achieved
9.	ALIK	90	Achieved
10.	ASC	90	Achieved
11.	AMP	90	Achieved
12.	ANZ	90	Achieved
13.	ARA	100	Achieved
14.	BNTA	80	Achieved
15.	CDU	100	Achieved
16.	DARD	80	Achieved
17.	GK	80	Achieved
18.	GAA	80	Achieved
19.	HNFA	70	Not Achieved
20.	KA	90	Achieved
21.	MAS	90	Achieved
22.	MNS	80	Achieved
23.	MCBS	90	Achieved
24.	MDRVA	90	Achieved
25.	MII	100	Achieved

26.	NAZ	100	Achieved
27.	NAT	80	Achieved
28.	NTA	80	Achieved
29.	RA	80	Achieved
30.	RAH	70	Not Achieved
31.	SRY	70	Not Achieved
32.	SDR	80	Achieved
33.	TQAF	80	Achieved
34.	ZAEP	70	Not Achieved

The mean score 85

Note :

Scorer : The Researcher

Achieved : Getting Score ≥ 80

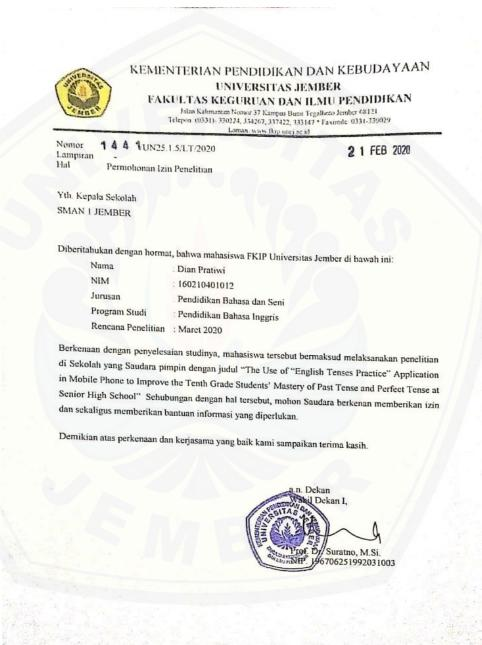
Not Achieved : Getting Score less than 80

The percentage of the students who had achieved the passing grade as the successfull criterion of this research (getting score ≥ 80) was :

 $P = \frac{30}{34} X \ 100 \ \% = 88.23\%$

Appendix J

The Letter of the Research Permission from the Dean of the Faculty of Teacher Training and Education, Jember University.



The Statement Letter of Accomplishing the Research at SMAN 1 Jember



PEMERINTAH PROVINSI JAWA TIMUR DINAS PENDIDIKAN SMA NEGERI 1 JEMBER J. Letjend. Panjaitan No. 53-55 Jember 68121 Telp./Fax. 0331-338586 http://www.smanljember.sch.id, e-mail: sekolah@smanljember.sch.id

> SURAT KETERANGAN Nomor 421/1150/101.6.5.1/2020

Yang bertanda tangan di bawah ini Kepala SMA Negeri 1 Jember, menerangkan dengan sebenarnya bahwa

Nama		DIAN PRATIWI
NIM	1	160210401012
Jurusan	8	Pendidikan Bahasa dan Seni
Program Studi	1	Pendidikan Bahasa Inggris
		FKIP Universitas Jember

Telah melaksanakan penelitian di SMA Negeri 1 Jember dengan judul "The Use of "English Tenses Practice" Application in Mobile Phone to Improve the Tenth Grade Students' Mastery of Past Tense and Perfect Tense at Senior High School" pada tanggal 21 April s.d 5 Mei 2020.

Demikian surat keterangan ini dibuat untuk dapat dipergunakan sebagaimana mestinya.

10V Jember 8 Desember 2020 Kepal EDDY PRAYITNO. NIP. 19650414 199003