
1/7/2019

Research Journal, ChemTech, Journal PharmTech, International Journal, ChemTech, International Journal PharmTech, Research India, IN... Digital Repository Universitas Jember

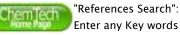


📄 Vol. 10, No. 10 [2017]



## hiensional Journal of Shemilean Reason

"Made Monthly, Effective from Oct-2015" e-ISSN(Online):2455-9555,ISSN: 0974-4290 CODEN (USA): IJCRGG Open Access PEER REVIEWED MONTHLY Research Journal **Co-published with Asian Publication Corporation** 



Custom Search

#### Click on following links for issues : Site is Under Reconstruction in Latest Technology"...

Return to International Journal of ChemTech Research : Click Here Features ChemTech Editorial ChemTech Instructions to Authors Features Manuscript Submission International Journal of ChemTech Research. Editorial WorkFlow ISSN(Online):2455-9563, (ISO 3297, ISSN: 0974-4290) Publication Ethics and Malpractice Statements Article Processing Charges International Peer Reviewed Journal having ISO 3297 Standard with International Standard Series Numbers. **Digital Preservation** Author's Right Subject area: Contact Us • This journal publishes the Research and Review papers of the following subject/areas. Pharmaceutics, Pharmaceutical Chemistry, Biopharma, Template for writing a Paper Pharmacology, Pharmacy Practice, Pharmacognosy, Analytical Chemistry, Biotechnology, Microbiology, Biochemistry, Botany, Zoology, Genomics, Medicinal Science, Clinical Pharmacy, Medichem, Synthetic Chemistry, and applied related subject areas. Eminent International Editorials. International recognition. • Abstracted/ indexed in databases of repute. Timely Publication, Faster communication, processing, display, codification, 0 abstracting and publishing, coping with time. Open access journal (online), for easy accessibility to any one, any where & any time. \*SCIMAGO Ranked with good SJR •

Home | About Us | Objectives | Consultancy | Int J ChemTech Res | Int J PharmTech Res | Site Map | Contact Us

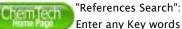
All Privacy & Copyrights reserved with Sai Scientific Communications.



## hiensions lound of them leah

"Made Monthly, Effective from Oct-2015" e-ISSN(Online):2455-9555,ISSN: 0974-4290 CODEN (USA): IJCRGG Open Access PEER REVIEWED MONTHLY Research Journal Co-published with Asian Publication Corporation





**Custom Search** 

Click on following links for issues : Site is Under Reconstruction in Latest Technology"...

Features ChemTech	
Editorial ChemTech	International Editorial Board
Instructions to Authors	
Manuscript Submission	Managing Executive Editors(Dev, A & R)
Editorial WorkFlow	EDO
Publication Ethics and Malpractice Statements	Editor-in-Chief:
Article Processing Charges	Dr. Tsygankova Victoria
Digital Preservation	# Outstanding Intellectuals of the 21st Century.
Author's Right	# Who's Who in the World.
Contact Us	
Template for writing a Paper	Dr. Biol. Sci., Sci. Dr., Principal researcher, Senior Staff Scientist Head of group of screening of synthetic compounds of Department for Chemistry of Bioactive Nitrogen-Containing Heterocyclic Compounds, Institute of Bioorganic Chemistry and Petrochemistry of National Academy of Sciences of Ukraine, 1, str, Kyiv-94, 02660, Ukraine.
	Tel. +38(044) 558-53-88; Fax +38(044) 573-25-52; E-mail: vtsygankova@ukr.net; victoria_biotex@i.ua
	Associate Professor in Chemistry, School of Chemical Engineering and Physical Sciences, Lovely Professional University, Jalandhar - Delhi GT Road, Phagwara (Punjab)- 144 411. Mobile. 09840735064. E-mail: ravichandran.23324@lpu.co.in
	<ul> <li>School of Chemical Engineering and Physical Sciences, Lovely Professional University, Jalandhar - Delhi GT Road, Phagwara (Punjab)- 144 411. Mobile. 09840735064.</li> </ul>
	<ul> <li>School of Chemical Engineering and Physical Sciences, Lovely Professional University, Jalandhar - Delhi GT Road, Phagwara (Punjab)- 144 411. Mobile. 09840735064. E-mail: ravichandran.23324@lpu.co.in</li> <li>Dr Siamak Hosseinzadeh, Young Researchers and Elite Club, West Tehran Branch,</li> </ul>
	<ul> <li>School of Chemical Engineering and Physical Sciences, Lovely Professional University, Jalandhar - Delhi GT Road, Phagwara (Punjab)- 144 411. Mobile. 09840735064. E-mail: ravichandran.23324@lpu.co.in</li> <li>Dr Siamak Hosseinzadeh,</li> <li>Young Researchers and Elite Club, West Tehran Branch, Islamic Azad University, Tehran, Iran.</li> <li>* https://www.researchgate.net/profile/Siamak_Hoseinzadeh * https://www.linkedin.com/in/siamak-hoseinzadeh-71471340/</li> </ul>
	<ul> <li>School of Chemical Engineering and Physical Sciences, Lovely Professional University, Jalandhar - Delhi GT Road, Phagwara (Punjab)- 144 411. Mobile. 09840735064. E-mail: ravichandran.23324@lpu.co.in</li> <li>Dr Siamak Hosseinzadeh, Young Researchers and Elite Club, West Tehran Branch, Islamic Azad University, Tehran, Iran.</li> <li>* https://www.researchgate.net/profile/Siamak_Hoseinzadeh</li> </ul>
	<ul> <li>School of Chemical Engineering and Physical Sciences, Lovely Professional University, Jalandhar - Delhi GT Road, Phagwara (Punjab)- 144 411. Mobile. 09840735064. E-mail: ravichandran.23324@lpu.co.in</li> <li>Dr Siamak Hosseinzadeh,</li> <li>Young Researchers and Elite Club, West Tehran Branch, Islamic Azad University, Tehran, Iran.</li> <li>* https://www.researchgate.net/profile/Siamak_Hoseinzadeh * https://www.linkedin.com/in/siamak-hoseinzadeh-71471340/</li> <li>* https://scholar.google.com/citations?user=dxITgAEAAAAJ&amp;hl=en</li> <li>Cell Phone: +989375361451</li> </ul>
	<ul> <li>School of Chemical Engineering and Physical Sciences, Lovely Professional University, Jalandhar - Delhi GT Road, Phagwara (Punjab)- 144 411. Mobile. 09840735064. E-mail: ravichandran.23324@lpu.co.in</li> <li>Dr Siamak Hosseinzadeh,</li> <li>Young Researchers and Elite Club, West Tehran Branch, Islamic Azad University, Tehran, Iran.</li> <li>* https://www.researchgate.net/profile/Siamak_Hoseinzadeh * https://www.linkedin.com/in/siamak-hoseinzadeh-71471340/</li> <li>* https://scholar.google.com/citations?user=dxITgAEAAAAJ&amp;hl=en</li> <li>Cell Phone: +989375361451 Email : hoseinzadeh.siamak@gmail.com</li> </ul>

#### Editorial ChemTech

# Digital Repository Universitas Jember Master of Conference B, University of Tébessa, Algeria. Tel/Fax : 037584635

E-mail : hafdallah@gmail.com

Dr. El Sayed El Habbasha,

#### Professor, National Research Centre, El Tahrir st., Dokki, Cairo,Egypt Mobile: 002 01005357197 6 Email :sayedhabasha@yahoo.com

sayedhabashal@gmail.com

Executive Editors[A & R]

1	Dr. Fazlul Huq, Head Cancer Research Group, School of Medical Sciences, Faculty of Medicine, Australia.
2	Dr.Pavel Mokrejs, Thomas Bata University. The Czech Republic, Europe.
3	Dr. Adli Abdallah Hanna, National Research Centre, Egypt.
4	Dr. P.Y.Shirodkar, University of Mumbai,India.
5	Dr. M. Al-Anber, Mu´tah University, Jordan.
6	Dr.Saeid Amani, Arak University, Iran .
7	Dr.Mitu Liviu, University of Pitesti, Romania.
8	Dr. Nurfina Aznam, University Negeri Yogyakarta, Indonesia.
9	Dr. Tomasz Borowski, Centre Lab of Chem.Tech.,Poland.
10	Dr. Mas Rosemal Hakim bin Mas Haris, School of Chemical Sciences Universiti Sains Penang, Malaysia.
11	Dr.Alamdar Ashnagar, Pasteur Institute of Iran.
12	Dr. Abdulkareem Ismaiel Abdulraheem, College of Health Sc.,PAAET, Kuwait.
13	Dr. Ji-Tai Li, Hebei University, China.
14	Dr.Abdalla Shalaby, Zigzag University,Egypt
15	Dr. Georgia Koliopoulou, University of Athens, Athens, Greece.
16	Dr. A. A. Mottahedi , IROST,Iran
17	Dr. Gwendoline Ee Cheng Lian, University PutraMalaysia, Malaysia.
18	Dr. J.V.Manwar, GSPS.IOP, M.S.India.
19	Dr.Miss Swastika Ganguly, Birla Insti.of Tech. India.
20	Prof. Dr. Sbirna Simona-Liana, University of Craiova, Romania.
21	Dr Carolyn Coulter, University of Otago, New Zealand.
22	<b>Dr. Konstantinos M. Kasiotis,</b> B P Institute, Laboratory of Pesticides Toxicology, Athens, 14561, Greece.
23	Dr. Arun HS Kumar,
	University College Cork, Ireland.

Home | About Us | Objectives | Consultancy | Int J ChemTech Res | Int J PharmTech Res | Site Map | Contact Us

All Privacy & Copyrights reserved with Sai Scientific Communications.



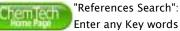
#### Instruction to Author **Digital Repository Universitas Jember**



## htemational Journal of Chemilean Reason

"Made Monthly, Effective from Oct-2015" e-ISSN(Online):2455-9555,ISSN: 0974-4290 CODEN (USA): IJCRGG Open Access PEER REVIEWED MONTHLY Research Journal **Co-published with Asian Publication Corporation** 





Custom Search

#### Click on following links for issues : Site is Under Reconstruction in Latest Technology"...

Features ChemTech						
Editorial ChemTech						
Instructions to Authors						
Manuscript Submission						
Editorial WorkFlow						
Publication Ethics and Malpractice Statements						
Article Processing Charges						
Digital Preservation						
Author's Right						
Contact Us						
Template for writi <mark>ng a Paper</mark>						

Return to International Journal of PharmTech Research : Click Here **Instructions to Authors and Contributors** 


See the Template for writing Template for Writting a a paper.

Paper

Full Length text research papers, short communications, short research articles are accepted

Manuscript should be typed in Times New Roman font of 12 in double space. Titles should be in a font size 14 with bold face capitals. Subtitles should be in font size 12 with bold face capitals.

- Title page: with names of Authors, 1. addresses, phone numbers, address for correspondence.
- 2. Abstract and Keywords.
- 3. Introduction and Experimental.
- 4. Results and Discussion.



5. References.

Tables should be presented on separate pages with numbers.

Manuscript should contain a complete list of all references at the end of the manuscript with an individual reference number for each reference. All references must be numbered consecutively, in the order of appearance in the text. The references should be inserted at the appropriate location in the text by writing the reference number, in parenthesis (not by author and date, or et al style). References should be arranged in the order it appears in the text and set out as follows: Surname, initials name of titles followed by name of journal, year of publication, vol. no. and page no., for example-

Power D.H. and Fox C., The effect of cosmetic emulsions on the stratum corneum, J.Soc. Cosmet. Chem., 1959, 10,109-116.

Tuner R.A., Screening Methods in Pharmacology, Academic Press, New York and London, 1965,112.

The editorial board reserves right to condense or make necessary changes in the length of manuscript.

There are no printing, subscription or membership charges for any author.

Authors will have to pay the cost for publication as follows--

For the paper with Single author= Rs 1000.

For the paper with number of authors more than 1 = Rs 700 Per author, per paper.

(Effective from 01 August 2014). (Cost towards processing, maintenance of paper in secured data storage system, databases, improving values of Journal, Advertising, Sponsorship, Various overhead expenses, Plagiarism software use charges, formatting

#### Instruction to Author

		Instruction to Addition	
Digital	R charges, setting char	ges, employees salaries etc., Office maintenance,	Ele, comp, net,web,
U	Future DOI charges	etc).	
		"For International author: This charge is \$ 40 per author per paper".	
		Papers from Editorial Board members, Referees and some Quality papers are published Free of Cost"	
		Note: Articles appear in a normal print journal format on a computer screen and can be printed as such, with the corresponding journal page numbers.	
		Note: Article appear in a normal print Journal format on a Computer Screen and can be printed as such, with the corresponding journal page number.]	

#### Home | About Us | Objectives | Consultancy | Int J ChemTech Res | Int J PharmTech Res | Site Map | Contact Us





**INDEX Page-3.** 

S.N.(Page Numbers)	Title of Paper and Names of Authors							
	Formulation and Enhancer	Evaluation of Ketoconazole Lo	aded Transdermal G	el using Natural	Penetration			
(309-314)	Shivani Kala, Govind Singh Bathyal, Divya Juyal							
	Abstract	Full Text PDF	<u>XML</u>					
	DOI : <u>http://dx.doi</u> .	org/10.20902/IJCTR.2018.111133						
	An Idealogy for Treatment of Rheumatoid Arthritis by using Ground nut							
(315-317)	Shanmuga Priyan S, Seenivasan S, Ajith K, Ganesh Kumar G							
	Abstract	Full Text PDF	XML	//				
	DOI : <u>http://dx.doi</u> .	org/10.20902/IJCTR.2018.111134		1				
(318-322)	Comparison of Dissolution and Pharmacokinetics of Vildagliptin Modified Release Tablets							
(•••••••••)		evesh Kapoor, Manish Jaimini, Ma						
	<u>Abstract</u>	<u>Full Text PDF</u>	XML					
	DOI : <a href="http://dx.doi.org/10.20902/IJCTR.2018.111135">http://dx.doi.org/10.20902/IJCTR.2018.111135</a> Formulation and Evaluation of Sustained Release Matrix Tablet of Antiviral Drug by Natura polysaccharide							
(323-328)	Pooja Soni, Dharn							
	Abstract	Full Text PDF	XML					
	DOI : <u>http://dx.doi</u> .	org/10.20902/IJCTR.2018.111136						
(329-336)	Efficacy of Kinesio Taping and Pilate Exercises on Pain and Range of Motion in Lumbar Spondylosi							
	Abeer Mahmoud Yousef, Shaimaa ElGhareb							

	Abstractigita	Rep <del>rantizativ</del> Uni	versixms Je	mber		
	DOI : http://dx.doi.org/10.20902/IJCTR.2018.111137					
	Application of phytochemical screening and a combined FTIR spectroscopy and principal compor analysis for effective discrimination of two varieties of Eclipta alba (L.) Hassk.					
(337-347)	Natesan Geetha, V.S.Hansiya, Palanisamy Uma Maheswari					
	Abstract	Full Text PDF	XML			
	DOI : <u>http://dx.doi.o</u>	org/10.20902/IJCTR.2018.11113	8			
	Determination of ir electrophoresis	norganic anions and organic a	ncids in water, bevera	ges and oran	ge juice by cap	
(348-355)	Aon Hailemichael,	A. M. Crouch and A. Manoha	r			
	Abstract	Full Text PDF	XML			
	DOI : <u>http://dx.doi.o</u>		9			
		ntent, Total Phenols, and An erent Extraction Methods and		MangroveSo	nneratia albaY	
(356-363)	Verly Dotulon <mark>g, Dj</mark> u	uhria Wonggo, Lita A.D.Y Mo	ntolalau			
	Abstract	Full Text PDF	XML			
- 1	DOI : <u>http://dx.doi.o</u>	prg/10.20902/IJCTR.2018.11114	0		_	
(364-368)	The Relationship be	etween the Category of Menor		ncidence of S	troke	
(364-368)	The Relationship bo Nova Lolika Stepha	etween the Category of Menop ani Silitonga	bausal Age Aand the In	ncidence of S	troke	
(364-368)	The Relationship bo Nova Lolika Stepha Abstract	etween the Category of Menop ani Silitonga Full Text PDF	bausal Age Aand the In XML	ncidence of S	troke	
(364-368)	The Relationship bo Nova Lolika Stepha Abstract DOI : <u>http://dx.doi.o</u> Physical and Cher	etween the Category of Menop ani Silitonga	Dausal Age Aand the In XML	Yam(Dioscor	ea hispida Der	
(364-368) (369-378)	The Relationship bo Nova Lolika Stepha Abstract DOI : http://dx.doi.o Physical and Cherr Purple Yam (Diose Ingredient	etween the Category of Menop ani Silitonga Full Text PDF org/10.20902/IJCTR.2018.11114 nical Characteristics of Ferr	Dausal Age Aand the In XML 1 mented Dayak Wild ad Air Potato (Diosco	Yam(Dioscor rea bulbifera	rea hispida Der a L.) Flour as	
	The Relationship bo Nova Lolika Stepha Abstract DOI : http://dx.doi.o Physical and Cherr Purple Yam (Diose Ingredient	etween the Category of Menop ani Silitonga Full Text PDF org/10.20902/IJCTR.2018.11114 nical Characteristics of Ferr corea alata var. purpurea) an	Dausal Age Aand the In XML 1 mented Dayak Wild ad Air Potato (Diosco	Yam(Dioscor rea bulbifera	rea hispida Der a L.) Flour as	
	The Relationship be Nova Lolika Stepha Abstract DOI : http://dx.doi.o Physical and Cherr Purple Yam (Diose Ingredient Rudito, Netty Maria Abstract	etween the Category of Menop ani Silitonga Full Text PDF org/10.20902/IJCTR.2018.11114 nical Characteristics of Ferr corea alata var. purpurea) and a Naibaho, Suwarto, Jayus, Yu	Dausal Age Aand the In XML 1 nented Dayak Wild ad Air Potato (Diosco uli Witono, Barnatal S XML	Yam(Dioscor rea bulbifera	rea hispida Der a L.) Flour as	
	The Relationship bo Nova Lolika Stepha Abstract DOI : http://dx.doi.or Physical and Cher Purple Yam (Diosc Ingredient Rudito, Netty Maria Abstract DOI : http://dx.doi.or Human Papilloma	etween the Category of Menop ani Silitonga Full Text PDF org/10.20902/IJCTR.2018.11114 nical Characteristics of Ferr corea alata var. purpurea) and a Naibaho, Suwarto, Jayus, Yu Full Text PDF	ausal Age Aand the In XML 1 nented Dayak Wild ad Air Potato (Diosco uli Witono, Barnatal S XML 2 Identification In Plas	Yam(Dioscor rea bulbifer: aragih, and I	ea hispida Der a L.) Flour as Enos Tangke An ical Squamous	
	The Relationship bo Nova Lolika Stepha Abstract DOI : http://dx.doi.or Physical and Cher Purple Yam (Diosc Ingredient Rudito, Netty Maria Abstract DOI : http://dx.doi.or Human Papilloma	etween the Category of Menop ani Silitonga Full Text PDF org/10.20902/IJCTR.2018.11114 nical Characteristics of Ferr corea alata var. purpurea) an a Naibaho, Suwarto, Jayus, Yu Full Text PDF org/10.20902/IJCTR.2018.11114 Virus Type 16 & 18 Gene enocarcinoma Patients Athaji	ausal Age Aand the In XML 1 nented Dayak Wild ad Air Potato (Diosco uli Witono, Barnatal S XML 2 Identification In Plas	Yam(Dioscor rea bulbifer: aragih, and I	ea hispida Der a L.) Flour as Enos Tangke An ical Squamous	
(369-378)	The Relationship be Nova Lolika Stepha Abstract DOI : http://dx.doi.o Physical and Cher Purple Yam (Diosc Ingredient Rudito, Netty Maria Abstract DOI : http://dx.doi.o Human Papilloma Carcinoma and Add	etween the Category of Menop ani Silitonga Full Text PDF org/10.20902/IJCTR.2018.11114 nical Characteristics of Ferr corea alata var. purpurea) an a Naibaho, Suwarto, Jayus, Yu Full Text PDF org/10.20902/IJCTR.2018.11114 Virus Type 16 & 18 Gene enocarcinoma Patients Athaji	ausal Age Aand the In XML 1 nented Dayak Wild ad Air Potato (Diosco uli Witono, Barnatal S XML 2 Identification In Plas	Yam(Dioscor rea bulbifer: aragih, and I	ea hispida Der a L.) Flour as Enos Tangke An ical Squamous	
(369-378)	The Relationship be         Nova Lolika Stepha         Abstract         DOI : http://dx.doi.og         Physical and Cherr         Purple Yam (Dioscentre)         Ingredient         Rudito, Netty Maria         Abstract         DOI : http://dx.doi.og         Human Papilloma         Carcinoma and Add         Tri Puji Asmiati, Doi         Abstract	etween the Category of Menop ani Silitonga Full Text PDF org/10.20902/IJCTR.2018.11114 nical Characteristics of Ferr corea alata var. purpurea) an a Naibaho, Suwarto, Jayus, Yu Full Text PDF org/10.20902/IJCTR.2018.11114 Virus Type 16 & 18 Gene enocarcinoma Patients Athaji elyuzar, Hidayat	ausal Age Aand the In XML 1 nented Dayak Wild ad Air Potato (Diosco uli Witono, Barnatal S XML 2 Identification In Plas Adam Malik General	Yam(Dioscor rea bulbifer: aragih, and I	ea hispida Der a L.) Flour as Enos Tangke An ical Squamous	

7/2019	Diaital	Donacitory	Page # 3	voitos lo	mbor	
	Abstract	Full Text PDF	Univer	<u>sitas Je</u>	mber	
	DOI : <u>http://dx.doi.o</u>	rg/10.20902/IJCTR.20	18.111144			
	Biological Evaluation of Nigella sativa L. Seeds cultivated in Saudi Arabia Basam H. Mashat, Ehab S. Elkhayat and Shawkat M.Fathi					
(392-397)						
	Abstract	Full Text PDF		XML		
	DOI : <u>http://dx.doi.o</u>	rg/10.20902/IJCTR.20	<u>18.111145</u>			
	Ki-67 Labeling Inde (TNBC)	ex Based on Clinicop	athological Ch	aracteristics in T	Triple Negat	ive Breast Carcinoma
(398-403)	Adeline Leo, Delyuz	zar, Betty				
	Abstract	Full Text PDF	KS	XML		
	DOI : <u>http://dx.doi.o</u>	rg/10.20902/IJCTR.20	<u>18.111146</u>	12		
	Modeling and Asses	ssment of Wind Energ	gy Potential in	the Department	of Nario Co	lombia
(404-413)	Ballesteros K, Solar	10 R, Campo E, Rodr	guez M			
	Abstract	Full Text PDF		XML		
	DOI : <u>http://dx.doi.o</u>	<u>rg/10.20902/IJCTR.20</u>	<u>18.111147</u>			
(414 427)		and optimization of L	entinus tuberr	egium (HM0605	786) Tamil N	adu, India
(414-427)	J.Manjunathan					//
	<u>Abstract</u>	Full Text PDF	10 1111 10	XML		1
	<b>DOI</b> : <u>http://dx.doi.org/10.20902/IJCTR.2018.111148</u>					
	<b>RP- HPLC Method Development and Validation for Simultaneous Estimation for Metformin and</b> Sitagliptin in Bulk and Tablet Formulation					
(428-435)	Sudhir Ads <mark>ul, J. S.</mark>	Bidkar, Sunil Harer, (	G. Y. Dama			
	Abstract	Full Text PDF		XML		
	DOI: http://dx.doi.org/10.20902/IJCTR.2018.111149					
	Evaluation of Tuberculosis Treatment Compliance in Smokers and Non-Smokers in Bengaluru Region					
(436-443)	S. Ghadami Dehkohneh, C. Suhas Reddy, K. K. Shyamala					
	Abstract	Full Text PDF		XML		
	DOI: <u>http://dx.doi.org/10.20902/IJCTR.2018.111150</u>					
		Next	1	<u>2</u> <u>3</u>		

(Back to Journal section)







#### International Journal of ChemTech Research CODEN (USA): IJCRGG, ISSN: 0974-4290, ISSN(Online):2455-9555 Vol.11 No.11, pp 369-378, 2018

### Physical and Chemical Characteristics of Fermented 'Dayak' Wild Yam(*Dioscorea hispida* Dennst), Purple Yam (*Dioscorea alata var. purpurea*) and Air Potato (*Dioscorea bulbifera* L.) Flour as Food Ingredient

Rudito<sup>1</sup>\*, Netty Maria Naibaho<sup>2</sup>, Suwarto<sup>2</sup>, Jayus<sup>3</sup>, Yuli Witono<sup>3</sup>, Barnatal Saragih<sup>4</sup>, and Enos Tangke Arung<sup>5</sup>

 <sup>1</sup>Graduate School of Forest Science, Faculty of Forestry, Mulawarman University and Samarinda State Agricultural Polytechnic, Samarinda, Indonesia
 <sup>2</sup>Samarinda State Agricultural Polytechnic, Samarinda, Indonesia
 <sup>3</sup>Department of Agricultural Product Technology, Faculty of Agricultural Technology, University of Jember, Jember, Indonesia.
 <sup>4</sup>Department of Agricultural Technology, Faculty of Agricultural, Mulawarman

University, Samarinda, Indonesia. <sup>5</sup>Dep<mark>artment of</mark> Forest Product Technology, Faculty of Forestry, Mulawarman

University, Samarinda, Indonesia.

**Abstract** : Indonesia has many kinds of tuber, especially in the Kalimantan. The kinds of tuber are Dayakwild yam(DioscoreahispidaDennst), purple yam (Dioscoreaalata var. purpurea) and air potato (Dioscoreabulbivera L). However, all these tubers are underutilized. Three types of Dioscoreaspp contain cynamic acid (HCN). It is dangerous to consume it directly. Thisresearchaimed to know the influence of drying temperatur as it impacts on the physical and chemical characteristics of Dayakwild yam, purple yam and air potato flours. The method used to produce the flour was by introducing heat drying. The experimental design in this research study used was the complete randomized design with about three replications. The drying temperatures in this research were 50, 60, and 70°C respectively. The data wereanalysed descriptivelly. The results showed that thehigher temperature thelower colour value,water content, and protein content. The lowest water content and protein content were the pupleyam flour (4.84%) and air potato flour (3.96%) of 70°C drying temperature. The air potato flour hadthe highest mineral and fat content with the valuesof 4.63% and 7.38% respectively. The carbohydrate had higher percentage than other components. The carbohydrate contents of Dayak wild yam flour with different drying temperatures were 78.15% (50°C), 82.02% (60°C), and 82.72% (70°C) respectively. The carbohydrate contents of purple yam flour with different

drying temperatures were 77.39% (50°C), 79.46% (60°C), and 81.36% (70°C) respectively. The carbohydrate content of air potato flour with different drying temperatures were 69.81% (50°C), 73.92% (60°C), and 74.34% (70°C) respectively. The research also showed that the heating with a temperature of 60 °C can affect the physical and chemical properties on three flours. The fermentation oftubers can remove the flour's HCN so it can be consumed and as a multi-function ingredient for food.

Keywords : Characteristics, dioscorea sp., fermented flour.

Rudito *et al* / International Journal of ChemTech Research, 2018,11(11): 369-378 DOI= <u>http://dx.doi.org/10.20902/IJCTR.2018.111142</u>

#### Introduction

Food is a human need which continues to increase in line with increasing population growth. Increasing population could lead to reduced food availability. One of the effort to meet the food supply is by improving the cultivation and agricultural products which exist in Indonesia such as tubers. Tubers can grow wild in the forest or yard, but still less than optimal utilization (Ndaru, 2012).

Tuber is one of the alternative source of carbohydrates due to the carbohydrate content in the tuber is quite high. Some tubers that can be used optimally are tubers of Dayak wild yam, purple yam and air potato tuber. These three tubers have relatively high carbohydrate content. Dayak wild yam tuber contain carbohydrates as much as 23.23 grams per 100 grams of material (Hariana, 2014), purple yam as much as 19.8 grams (Imanningsih, 2013) and air potato as much as 19.8 grams (Yuniar, 2010).

Tubers have toxic of cyanide acid (HCN), which if consumed in quantities not advisable will lead cyanide poisoning. A food should contain a maximum of 50 ppm or 5 mg / kg of cyanide acid levels that can be consumed by the body (Harijono and Erriyana, 2008). Based on preliminary research found early, HCN content in Dayak wild yam tuber was 34.61 mg/100g, purple yam of 32.16 mg/100g and air potatoof 27.8 mg/100g. HCN content of the three tubers is high so that the level is needed to be reduced in order to be consumed. Decreased levels of HCN can be done in various ways either by fermentation. Fermentation was carried out using fermented cassava yeast for 48 hours, because it is based on preliminary studies that fermentation with yeast is widely available to reduce HCN levels. Decreased levels of HCN from the three tubers were very drastic which was about 1-2 mg/100 grams, so the three tubers can be eaten because it has reached the threshold were safe for consumption.

Tubers have a low shelf life because they contain high waterandare easi to damage. High water level resulting microorganisms grow easily. One effort to reduce the damage is by making the tuber as an intermediate products such as flour. Tuber flour has low water content so that the shelf life time is longer and easier to use or consume. In addition, tuber flour can be used as raw material for the multi-functional food ingredients such as making bread, noodles, cake and so on. The process of making flour through the drying process by using a certain temperature. Drying process has several disadvantages such as changes in the shape, physical and chemical properties, degradation and so on. The drying process can be done in a natural way using sunlight or using the oven. The drying temperature used can not be determined certainty for each food, but depending on the type of foodstuffs to be dried (Novary, 1997). The biological value of dry material food depending on the method of drying (Rosidin*et al.*, 2012). Drying with the high temperatures will reduce the nutritional value contained in food, but if the drying temperature is too low, then the water content of the material is sufficiently high that flour produced has a low shelf life. Therefore, the study are needed to determine the effect of drying temperature on the physical and chemical properties of fermented Dayak wild yam, purple yam, and air potato tuberflour.

#### **Material and Method**

#### **Research Material**

Three research material used Dayakwild yam (*Discoreahispida*Dennst), purple yam (*Dioscoreaalata var. purpurea*) were obtained from Lempake, Samarinda, East Kalimantan and air potato (*Discoreabulbifera* L.) was obtained from Berau regency, East Kalimantan. Reagen were analitical grade, such as H<sub>2</sub>SO<sub>4</sub>, HCl, benzene, NaOH, AgNO<sub>3</sub>, Na<sub>2</sub>CO<sub>3</sub>, HNO<sub>3</sub>, ferric indicator, silenium, methyl red methyl blue (MMMB), tartaric acid, and distilled water.

#### **Research Design**

The method used to produce the flour was by introducing heat drying. The experimental design in this research study used was the complete randomized design with about three replications. The drying temperatures in this research were 50°C, 60°C, and 70°C respectively. Than the phisycal and chemical characteristics of flours were analysed by AOAC 2005. The data wereanalysed using descriptive analysis.

### Rudito et al /International Journal of ChemTech Research, 2018,11(11): 369-378.

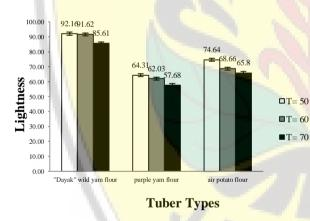
This study consisted of two stages, namely tubers chip fermentation (1<sup>st</sup> stage) and the process of making Dayak wild yam, purple yam and air potato tuber flour (2<sup>nd</sup> stage). The first phase of the study was to choose a good tuber type that is not deformed. The three types of tubers are then washed clean to remove dirt that was attached to the outer skin of the tuber. Dayak wild yam, purple yam and air potato were stripped to separate the skin with tuber meat. Tubers that were clean from the skin were cut and fitted to form a chip. Tubers that have shaped chips were then fermented for 48 hours using fermented cassava yeast to reduce toxins in the tubers. Comparison between ingredients with distilled water is 3: 4 with the use of the yeast as much as 10% of the weight of the material.

The next stage was making tuber flour. The fermentation results of the three types of tubers were dried with different temperatures of 50, 60 and 70°C for 24 hours. The difference in the temperature of the crusters was to determine the effect of temperature on the physical and chemical properties of Dayak wild yam tuber, purple yam and air potato. After that proceed with the grinding process to reduce the size of the tuber particles. Milling is the process of reducing the size of solid materials with mechanical force into various smaller size fractions. The milling results were then sieved using a 60 mesh sieve so that the flour produced was uniform. The resulting flour was then analyzed for physical and chemical properties.

#### Result

#### Lightness (L)

The average value of lightness of fermented Dayak wild yam, purple yam and air potato tuber flour as shown in Figure 1 below.

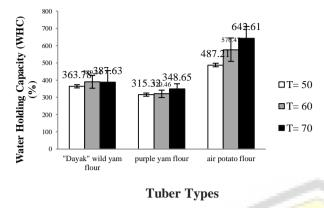


#### Figure 1. Lightness Value of Fermented DayakWild Yam, Purple Yamand Air Potato Tuber Flour

Figure 1 showed that the highest lightness level of fermented tubers were 92.16 which in 50°C of drying temperature and the lowest at 70°Cof drying temperature which was 85.61. It was also occured in fermented purple yam flour and air potatoflour. The fermented purple yam flour lightness level at 50°C was 64.31 and decreased to 57.68 at 70°C. Whereas the fermented air potatoflour was also decreased with increasing the drying temperature, at 50°C was 74.64 and the lightnesslevel at 70°C decreased to 65.8.

#### Water Holding Capacity (WHC)

The average of WHCof fermented Dayak wild yam, purple yam and air potato tuber flour as shown in Figure 2 below.

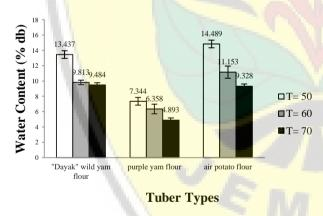


#### Figure 2. Water Holding Capacity of Fermented DayakWild Yam, Purple Yamand Air Potato Tuber Flour

Figure 2 showed that the fermented air potato which dried at 50°C have water holding capacity(WHC) of 487.21%, while the result of drying at 60°C, the WHC increased to 576.47% and at the 70°C the WHC increased to 642.61%. The fermented purple yam flour which was dried at 50°C has the WHCof 315.32%, while when dried at 60°C it increased to 320.46% and at 70°C it increased to 348.65%. Whereas the fermented Dayak wild yam flour at a drying temperature of 50°C has a WHCof 363.78%, while the drying result at 60°C increased to 389.44% then to387.63% at 70°C.

#### Water Content

The average of water content of fermented Dayak wild yam, purple yam and air potato tuber flour as shown in Figure 3 below.



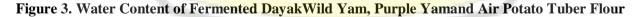
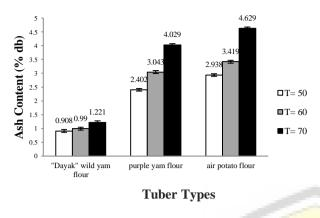


Figure 3 showed that the water content of fermentedDayak wild yam flour with drying temperature of  $50^{\circ}$ C was 13.437%; while the drying at  $60^{\circ}$ C the fermented tuberwas 9.813% and the drying temperature of  $70^{\circ}$ C it decreased to 9.484%. The water content of fermented purple yam flour at  $50^{\circ}$ C was 7.344%, at the drying temperature of  $60^{\circ}$ C the level decreased to 6.358 and to 4.893% at  $70^{\circ}$ C. Whereas the fermented air potatoflour with drying temperature of  $50^{\circ}$ C has a water content of 14.846%, then it decreased to 11.153% at  $60^{\circ}$ C and then to 9.328% at  $70^{\circ}$ C.

#### Ash Content

The average of ash contentof fermentedDayak wild yam, purple yam and air potato tuber flour as shown in Figure 4 below.

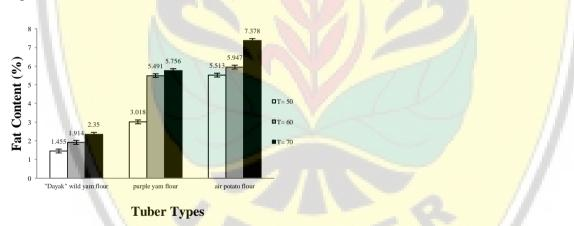


#### Figure 4. Ash Content of Fermented Dayak wild yam, Purple Yamand Air Potato Tuber Flour

Figure 4 showed that the fermented Dayak wild yam flour ash content at drying temperature of 50°C was 0.908%, then it increased to 0.99% at 60°C and to 1.221% at 70°C. The drying of 50°C, the fermented purpleyam flour hadash content of 2.402%, then it increased to 3.042% at 60°C and to 4.029% at 70 °C. The fermented air potato hasash content of 2.938% at 50°C, then it increased to 3.419% 60°C and become 4.629% at drying temperature of 70°C.

#### **Fat Content**

The average of fat content of fermentedDayakwild yam, purple yam and air potato tuber flour as shown in Figure 5 below.



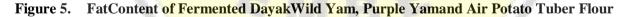
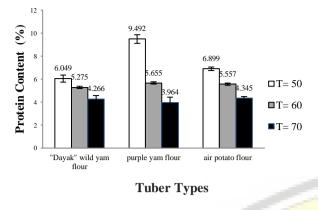


Figure 5 showed that the fermented Dayak wild yam flour fat content with drying temperature of 50°C was 1.455%, at 60°C it increased to 1.914% and then become 2.350% at 70°C. The fermented purple yam flour at 50°C of drying temperature was 3.018%, at the 60°C it increased to 5.491% and then become 5.756% at 70°C. The fat content of fermented air potato at 50°C of drying temperature was 5.513%, when dried at 60°C it increased to 5.947% and then become 7.378% at 70°C.

#### **Protein Content**

The average of protein content of fermented Dayak wild yam, purple yam and air potato tuber flour as shown in Figure 6 below.

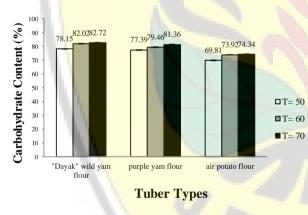


#### Figure 6. Protein Content of Fermented DayakWild Yam, Purple Yamand Air Potato Tuber Flour

Figure 6 showed that the protein content of fermented Dayak wild yam flour at 50°C of drying temperature was6.049%, while dried at 60°C it decreased to 5.275% and then to 4.266% at 70°C. Whereas the fermented purple yam flour with drying temperature of 50°C was9.492%, at the 60°C decreased to 5.655% and then become 3.964% at 70°C. The protein content of fermented air potato at 50°C of drying temperature was6.899%, at the 60°C decreased to 5.557% and then become 4.345% at 70°C.

#### **Carbohydrate Content**

The average of carbohydrate content of fermented Dayak wild yam, purple yam and air potato tuber flour as shown in Figure 7 below.

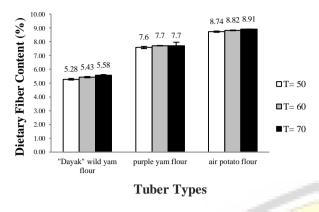


#### Figure 7. Carbohydrate Contentof Fermented Dayak Wild Yam, Purple Yamand Air Potato Tuber Flour

Figure 7 showed that the fermented Dayak wild yam flour carbohydrate content withdrying temperature of 50°C was78.15%, while dried at 60°Cit increased to 82.02% and then bocome 82.72% at 70°C. The fermented purple yam flour at 50°Cof drying temperature was77.39%, when dried at 60°C it increased to 79.46% and then bocome 81.36% at 70°C. The fermented air potato flour with drying temperature of 50°C was 69.81%, when dried at 60°Cit increased to 73.92% and then become 74.34% at 70°C.

#### **Dietary Fiber Content**

The average of dietary fiber content of fermented Dayak wild yam, purple yam and air potato tuber flour as shown in Figure 8 below.



#### Figure 8. Dietary Fiberof Fermented DayakWild Yam, Purple Yamand Air Potato Tuber Flour

Figure 8 showed that the dietary fiber of fermentedDayak wild yam flour at 50°C of drying temperature was 5.28%, when dried at the 60°C it increased to 5.43% and then bocome 5.58% at 70°C. The fermented purple yam flour at 50°C of drying temperature was 7.6%, when dried at the 60°C and 70°C it increased to 7.7%. The fermented air potato flour with drying of 50°C was 8.74%, when dried at 60°C it increased to 8.82% and then become 8.91% at 70°C.

#### Discussion

#### Lightness (L)

High drying temperature causes the brightness level of the fermented flour is low. This was caused by non-enzymatic browning reactions. Maillard reaction happened when the sugars and proteins in the material is heated, causing a brown color (Winarno, 1991). Browning caused by the formation of brown nitrogenous polymers called melanoidin (DeMann, 1999). The brown color causes the brightness level on flour decreased with increasing drying temperature. Temperature and drying time caused contact between reducing sugars with the amine group become longer. Melanoidin compounds that are formed increasee, causing the brightness decreases.

#### Water Holding Capacity (WHC)

Water absorption in food was influenced by the content of starch. Yuliasih*et al.* (2007) in her research said that starch component affects the absorption of water and swelling of the starch granules. Starch expands quickly at a high temperature so that water absorption is higher (Adebowale*et al.*, 2005). Dayak wild yam starch is 30.9% (Sibuea, 2002), and air potato starch is 38.1% (Shajeela, 2011). Water absorption of food depends on the amount of starch. Water absorption decreasing caused to decrease levels of starch in food (Widaningum, *et al.*, 2005). The ability of starch to absorb water caused large hydroxyl groups in starch (Winarno, 2002).

High drying temperature makes water absorption become high. High temperatures can break hydrogen bonds between molecules. Finally, water is more easily entered. The breaking of hydrogen bonds will form the hydroxyl groups. Hydroxyl group makes higher water absorption(Afrianti,2004). Hydroxyl group is able to pull water. Water absorption was influenced by the content of dietary fiber in the material. High dietary fiber content makes water absorption become high. Dietary fiber contains many hydroxyl groups. Polar free hidroxyl groups are capable of binding more water.

#### Water Content

High drying temperature causes water content getting low. High drying temperature causes heat energy increased and made fasting evaporation. Finally, water content getting low on highest drying temperature. The ability of foodstuffs to release water from the surface will increase at high temperatures (Fitriani, 2008).

#### Ash Content

Based on the experiment showed, the higher drying temperature used the ash content of flour was increased. According Darmajana (2007), the higher the drying temperature the ash content increases. It is inversely proportional to the moisture content decreased at high temperatures. The increasing drying temperature, the water content decreases as more and more residue left in the material. The moisture content of dried food stuffs will decrease and cause a higher concentration of materials left behind one mineral (Susanto and Saneto, 1994).

Along with increasing the drying temperature used would increase the ash content offermentedDayak wild yam, purple yam, and air potato flour. The higher drying temperature will increase the ash content due to evaporation of water (Asrawaty, 2011). In accordance opinions of Sudarmadji*et al.* (1997), that the ash content depending on the type of material, method, drying time and temperature used. Low temperatures will decompose less the components of ash. The process of heat transfer components potentially to decomposes ash content. Muchtadi (1997) states that the proportion or amount of ash content in food is influenced by several factors, including species, soil nutrient state, the state of maturity of the soil, the climate, the area where growing and planting treatment.

#### **Fat Content**

The fermentation process in tuber cause increased fat content. Increased levels of fat due to the microorganisms in 'NKL' yeast. Microorganisms are living cells that can produce lipids or fats. The resulting fat is referred to as a single cell oil (SCO), which is a euphemism similar to single cell protein that is used to indicate a protein from a single cell microorganisms (Wynn *et al.*, 2005).

The drying temperature influence on the fat content of flour. The higher drying temperature, the fat content of flour also increased. This is presumably the higher the drying temperature the more water-soluble components that lead evaporated fat percentage in the increase because fats cannot dissolve in water. Besides severing of ties lipoproteins that cause lipid loose with protein binding causes increased levels of fat (Almatsier, 2004).

#### **Protein Content**

The protein content of fermented Dayak wild yam, purple yam, and air potato tuber was different after the process of flouring. There is an increase from before and after flouring. The increase was due to the fermentation. According to research Kurniati*et al* (2012), the increase of protein content caused by ability of *Saccharomyces cerevisiae* and *Rhizopus orizae* to secrete several extracellular enzymes (proteins) into cassava during the fermentation process or the development of *Saccharomyces cerevisae* and *Rhizopusoryzae* into cassava in the form of single cell protein for the fermentation process.

The higher temperature of drying, the protein content of the flour was decreased. This happened on three types of flour. Decreased levels of protein due to Maillard reaction in high temperature that causes the loss of amino acid residues. The reaction between reducing sugars and protein is a declining source of nutritional protein value during heating.

Proteins are complex organic compounds that are formed from amino acids linked together by peptide bonds. Amino acids are the main constituent of the protein component. Amino acids are divided into two essential amino acids and non-essential amino acids. Amino acids are generally in the form of powder and easily soluble in water but soluble in nonpolar solvents (Sitompul, 2004), so it is suspected the drying temperature is higher than the water will evaporate and the protein was also more soluble in water also evaporates.

The results of Jacoeb*et al.* (2012) study shows that the steam may affect the content of amino acids in a food. Each amino acid has the characteristics and durability of different. Processing using heat may result in the shrinking amount of amino acids, so that the protein content decreased.

Thepurple yam and air potato flour with a temperature of 60 °C showed a significant decline from the levels of a protein that was purple yam flour from 9.492% to 5.655%. It is presumed at 50 °C the enzyme is still

#### **Carbohydrate Content**

Analysis of carbohydrates in the Dayak wild yam, purple yam, and air potato tuber flour use differently calculation method by using the residual value of the final calculation of the water content, ash, fat and protein. The carbohydrate content is influenced by the size of the proportion of water content, ash, fat, and protein. The smaller the proportion of water, fat, protein and ash the higher of carbohydrate.

#### **Dietary Fiber Content**

Dietary fiber contained in Dayak wild yam, purple yam, and air potato flour ranges from 5 to 8%. Dietary fiber in plants is composed of resistant carbohydrates to digestion and absorption in the human small intestine. Dietary fiber is the part that can not hydrolyzed by digestive enzymes (Muchtadi, 2001). Drying temperature does not affect the content of dietary fiber in Dayak wild yam, purple yam, and air potato tuber flour. Dietary fiber in the material will not change by temperature but change by acid and enzymatic hydrolysis.

#### Conclusion

Based and the result and discussion, it conclude that higher temperature of drying process was affected to decreased the lightness level and the protein content. But the ash content and fat content was increased through the high temperature of drying. When the drying temperature was 50 °C, the protein content from purple yam flour of 9.49% and was decreased to 3.96% when the temperature was 70 °C. The highest ash and fat content from air potato flour was 4.63% and 7.38% repectivelly.

#### **Aknowledgement**

Thanks are conveyed to the Directorate of Research and Community Service, the Indonesia Ministry of Research, Technology and Higher Education which has funded the implementation of this research.

#### References

- 1. Adebowale, K.O, Olu-Owolabi, Olayinka, and Olayide. 2005. Effect of Heat Moisture Treatment and Annealing on Physicochemical Properties of Red Sorghum Starch. *African Journal Biotechnology*, 4 (9): 923-933.
- 2. Almatsier, S. 2004. *Basic Principles of Nutrition*. PT. Gramedia Pustaka Umum. Jakarta.
- 3. AOAC. 2005. Official Methods of Analysis of the AOAC International. 16th ed. AOAC. Washington DC.
- 4. Darmajana. A.D. 2007. *Effect of Sodium Bisulfite Concentration on Quality of Flour Core Pineapple*. National Seminar on Chemical Engineering Gadjah Mada University. Yogyakarta.
- 5. Hariana, A. 2004. *Medicinal Plants and Benefits*. Spreading Self-Helpers. Jakarta.
- 6. Harijono, S.T.A and Erryana. 2008. Detoxification Tuber Wild Yam (*Dioscoreahispida* Dennst) with Limited Heating in Flour Mills Processing. *Journal of Agricultural Technology*, 9 (2), 75-78. Malang.
- 7. Imanningsih, N. 2013. Potential of Dioscorea (Dioscorea alata) Tuber Flour to Prevent Ateroschlorosis in Laboratory Rabbit.Bogor Agricultural University Repository. Bogor.
- 8. Jacoeb, A. M., Nurjanah, Lingga, Asnita, L. 2012. Characteristics of protein and amino acid crab meat due to steaming. *Journal of Fishery Products Processing*. 15 (2): 156-163.
- 9. Muchtadi, D. 2001. Vegetables as a Source of Food Fiber to Prevent Degenerative Disease. Journal of Technology and Food Industry, Vol XII, No. 1 Th 2001.
- 10. Ndaru, H. 2012. Article on Wild YamTuber (*Dioscoreahispida* Dennst). Diponegoro University. Semarang.
- 11. Rachmawan, O. 2001. Drying, Refrigeration and Packaging of Agricultural Commodities. Jakarta: Depniknas.

- 12. Rosidin, Kiki, Y., Siti, H. 2012. The Effect of Temperature and Drying Time on the Quality of Frozen Silage Waste Processing (Ranasp) Processing with Rice Addition of Rice. *Journal of* Study Program of Fishery Products Technology, 1 (1).
- 13. Sitompul, S. 2004. Analysis of Amino Acids in Fish Flour and Soybean Meal. Buletin of Agricultural Engineering. 9 (1): 33-38.
- 14. Widaningrum, Widowati S, and Soekarto, S. T. 2005. Soybean Flour Enrichment on Making Wet Noodles with Raw Flour Substituted Substitute Flour Flour. *Journal of Post Harvest*. 2 (1): 41-48.
- 15. Winarno, F.G. 2002. Food and Nutrition Chemicals.Gramedia Pustaka Utama. Jakarta.
- 16. Wynn, James P., and Ratletge, C. 2005. *Bailey's Industrial Oil and Fat Products*. Sixth Edition, Six Volume Set. Edited by Fereidoon Shahidi. Copyright John Wiley & Sons, Inc.
- 17. Yuniar, D.P. 2010. Characteristics of Multiple Ubi Bulbs (Dioscorea spp.) And Potential Study of Inulin Levels. UPN. Surabaya.

