

.

.

IJET Reviewers List

Dr.Prasanta Sahoo, PhD.

Professor, Department of Mechanical Engineering, Jadavpur University, Kolkata 700032, India.

ANAND SHARMA

Assistant Professor (CSE Deptt.) in MITS, Lakshmangarh, Sikar

Lai Khin Wee

Research Officer, Universiti Teknologi Malaysia, Skudai, Johor, Malaysia

Mahesh M Goyani

Lecturer, Department of Computer Engineering, G H Patel College of Engineering and Technology, India

HORNG YUAN SAW

School of Engineering and Advanced Technology Massey University, Palmerston North, New Zealand

Neetesh Gupta

Technocrats Institute of Technology-Bhopal (M.P.), India

T.Venkat Narayana Rao

Professor and Head, Department of C.S.E – Hyderabad Institute of Technology and Management, Kompally, R.R Dist. India

B.Vasavi

Associate Professor, Department of Computer Science and Engineering, Hyderabad Institute of Technology & Management, India

Rajesh K<mark>umar Vishwakarm</mark>a

Department of Electronics Engineering, Jaypee University of Engineering &Technology, A. B. Road Raghogarh, Dist.Guna, India

Adis Medić

EEE, ACM, Infosys ltd; Assist. Professor

Raj Gaurang Tiwari

Assistant Professor, Department of Computer Applications, Azad Institute of Engineering and Technology, Lucknow-226002, UP INDIA.

Avanish Kumar Singh

Asst. Professor, Department of Computer Science & Engineering, R.R. Institute of Modern Technology Unnao, U.P., India

VIVEK S. DESHPANDE

Assistant Professor, MIT College of Engineering, Pune, India

DENY.J

Assistant Professor in JOE SURESH Engineering College, Tirunelveli

Zairi Ismael Rizman

Senior Lecturer, Universiti Teknologi MARA (UiTM) (Terengganu) Malaysia

Sunny Narayan

Assistant professor & Departmental coordinator in Indus University, India.

G.Srinivas Reddy

Asst.Professor in Mahatma Gandhi Institute of Technology, Hyderabad

Shashank Singh

Senior lecturer and Head, Agricultural Engineering at Marathwada Institute of Technology, Bulandshahr

Mohammad Valipour Researcher, Sharif Energy Research Institute (SERI)

S.Sivanantham Assistant Professor, SENSE, VIT University, Vellore.

Hemant Kumar Gupta "Assistant Professor with SR Group of Institution Jhansi (U.P)-INDIA"

HORNG YUAN "School of Engineering and Advanced Technology Massey University, Palmerston North, New Zealand"

Vipan Kakkar Associate Professor and Director, SMVD University

Mr. Mahesh M Goyani Lecturer, G H Patel College of Engineering and Technology, Bakrol Gate, V.V.Nagar - 388 120. Anand, Gujarat, India.

ANAND SHARMA Assistant Professor, in MITS, Lakshmangarh, Sikar

Ms. B.Vasavi Associate Professor, Hyderabad Institute of Technology & Management, India

Avanish Kumar Singh Asst. Professor, R.R. Institute of Modern Technology Unnao, U.P.

R. Kavitha Assistant Professor, Aloysius Institute of Management and Information Technology (AIMIT), Mangalore

Saman Saleki Azad University, South of Tehran branch ,Tehran, Iran.

Sh Mohd Firdaus Bin Sh Abdul Nasir Lecturer, University Technology MARA Penang Campus

AMIT KUMA<mark>R CHAUHAN</mark> Associate Professor, Phonics School of Engineering, Roorkee, Haridwar, INDIA

Neetesh Gupta Sr. Lecturer, Technocrats Institute of Technology-Bhopal (M.P.)

ADRI JOVIN.J.J Assistant Professor, SriGuru Institute of Technology, Coimbatore.

SHASHIKANT SHANTILAL PATIL Associate Professor, SVKM'S NMIMS UNIVERSITY VILE PARLE MUMBAI MPSTME SHIRPUR CAMPUS

N.VIKRAM ASSOCIATE PROFESSOR in Jayaprakash Narayan college of Engineering

DURAIRAJ.R.B SRM University Chennai

Hemant Kuamr Gupta teaching, I.M.T College, Gwalior

ARUN AGARWAL Teaching, ITER college, Bhubaneswar.

Prof. Parikshit Gautam Jamdade

Assistant Professor, PVG's College of Engineering & Technology, 44, Vidyanagari, Parvati Darshan, Pune, Maharashtra, India - 411009

AMNESH GOEL


Software Engineer, Harbinger System Private Limited, Pune

VARADALA SRIDHAR

Assistant professor at vidya jyothi institute of technology

NEERAJ JINDAL

Assistant Professor, Chartered Institute of Technology, Mount Abu (Rajasthan)



IJET Editorial Board

EDITOR IN CHIEF

K.SivaKumar, KEJA Technologies, Singapore

Dr. S.S.RIAZ AHAMED

AMIE.,MCA.,M.Phil.,M.Tech.,MIEEE.,MACM.,Ph.D.,FIETE.,C.Engg. Principal, Sathak Institute Of Information Technology, Ramanathapuram, Tamilnadu, INDIA

ASSOCIATE EDITOR

A.Selvi, SIPS Technologies, India

Dr. Jingchao Zhang Holland Computing Center | University of Nebraska-Lincoln, Lincoln, NE 68588, USA.

Dr. Shuming Chen Ph.D.

Associate Professor of Vehicle Engineering College of Automotive Engineering Jilin University No. 5988 Renmin Street, Changchun, Jilin, 130022, China

Dr. G. Ayyappan

Bharath Institute of Higher Education and Research, Chennai, India.

EDITORIAL OFFICE

M.Azath Calicut university/Mets School of Engineering, Kerala, India.

Bilal Bahaa Zaidan Al- Nahrain University, Baghdad, Iraq

Dr. S. Abdul Khader Jilani

College of Computers & Information Technology, University of Tabuk, Tabuk, Ministry of Higher Education, The Kingdom of Saudi Arabia.

Dr. Vipan Kakkar

Associate Professor, Q. No. 6, Chanakya Marg, Shri Mata Vaishno Devi Univers Katra. J&K. 182 320. India.

Dr. DEBOJYOTI MITRA

Associate Professor & Head, Mechanical Engineering Department, Sir Padampat Singhania University,

Hill Villa Annexe, Opp. Hotel Hilltop Palace, Ambavgarh, Udaipur 313001, Rajasthan, India.

Dr.S.Sasikumar

Professor and head, Department of ECE., Hindustan college of Engg. and Tech., Coimbatore.

Dr. GOVINDARAJ THANGAVEL

Professor, Muthayammal Engineering College, Rasipuram, India

Dr. Vijay Srivatsan

Digitial Technology Lab. Corp. (Subsidiary of Mori Seiki), Davis, CA

Dr. Wang Yong-gang

School of Highway Chang'an University 901 Transportation Sci. & Tech. Building, Middle Section of Nanerhuan, Xi'an 710064, P. R. China

Dr. NAOUFAL RAISSOUNI

Professor of Remote Sensing and Physics at the National Engineering School for Applied Sciences, Abdelmalek Essaadi University, Tangier-Tetouan-Morocco

Dr. G. V. NAGESH KUMAR

Department of EEE Vignan's Institute of Information Technology Duvvada, Visakhapatnam, India

Dr. VELAYUTHAM .P

Adhiparasakthi Engineering College, Melmaruvathur, India

Dr DA<mark>NWE RAIDA</mark>NDI

Head of Mechanical Department, The College of Technology, University of DOUALA, Cameroon.

Dr. Bharat Raj Singh

Professor and Associate Director, School of Management Sciences, Technical Campus, India.

DR. SIVARAO SUBRAMONIAN

ASSOC. PROFESSOR, UNIVERSITI TEKNIKAL MALAYSIA MELAKA(UTeM), MELAKA, MALAYSIA.

Vijendra Singh

Assistant Professor, MITS, Lakshmangarh(sikar), Rajasthan-332311

Dr B.RUSHI KUMAR

Assistant Professor, VIT University, Vellore-632014, INDIA

Dr. Mueen Uddin

Senior Lecturer, Asia Pacific University of Technology and Innovation Kuala Lumpur Malaysia

Jian ian Liu R&D Engineer in Alcon La

R&D Engineer in Alcon Laboratories

R.NAVANEETHAKRISHNAN

"Associate Professor, Bharathiyar College of Engineering & Technology, Karaikal"

Varun.G.Menon Assistant Professor, SCMS School of Engineering and Technology, Karukutty, Kerala

T.R. Neelakantan Associate Dean (Research), SASTRA Deemed University, Thanjavur, TN, India

Mr.Harikishore Assistant Professor, KL University, Vijayawada, Andhra Pradesh, India.

Dr. Mohammad Israr Principal, Balaji Engineering College, Junagadh [Gujrat]

B.T.P.MADHAV Associate Professor, KLU

Bensafi Abd-El-Hamid Associate Professor, Abou Bekr Belkaid University of Tlemcen

Dr. M.Chithirai Pon Selvan Associate Professor, Amity University, Dubai.

Dr. SREENIVASA RAO BASAVALA Sr. Application Security Specialist, Yodlee InfoTech Pvt. Ltd, Bangalore.

DR. BRIJENDER KAHANWAL Associate Professor, Galaxy Global Imperial Technical Campus, Dinarpur, Ambala

D. Asir Antony Gnana Singh Assistant Professor, M.I.E.T Engineering College, Trichy-7, India.

Ahmed Nabih Zaki Rashed lecturer in Menoufia University

SEYEZHAI RAMALINGAM Associate Professor, SSN College of Engineering, Kalavakkam, Tamilnadu.

Shahryar Sorooshian Senior lecturer, University Malaysia Pahang (UMP), Malaysia

GOVINDARAJ THANGAVEL Professor, Muthayammal Engineering College , Rasipuram

Wang Yong-gang Chang'an University, Transportation Sci. & Tech. Building, Middle Section of Nanerhuan, Xi'an 710064, P. R. China

Dr. S. Abdul Khader Jilani

Lecturer in College of Computers and Information Technology, University of Tabuk, Tabuk, The Kingdom of Saudi Arabia.

Lai Khin Wee

Research Officer, Universiti Teknologi Malaysia

Vijay Srivatsan

Vision Team Leader, Digitial Technology Lab. Corp., Davis, CA

Mr. Kodge Bheemashankar G.

lecturer/Head, Swami Vivekanand College, Udgir Dist. Latur (MH) INDIA.

Dr.S.Sasikumar

Professor and Head, Hindustan College of Engineering and Technology, Coimbatore

Dr. DEBOJYOTI MITRA

Associate Professor & Head, Sir Padampat Singhania University, Hill Villa Annexe, Opp. Hotel Hilltop Palace, Ambavgarh, Udaipur 313001, Rajasthan, India.

Prof. T.Venkat Narayana Rao

Professor and Head, Hyderabad Institute of Technology and Management, Kompally, R.R. Dist.

Dr. NA<mark>OUFAL RAI</mark>SSOUNI

Professor, Abdelmalek Essaadi University, Tangier-Tetouan-Morocco

Rajesh Kumar Vishwakarma

Senior Lecturer, Jaypee University of Engineering & Technology A. B. Road Raghogarh, Dist.Guna 473226 (M.P) INDIA

Dr. G. V. NAGESH KUMAR

Associate Professor, Vignan's Institute of Information Technology, Duvvada, Visakhapatnam - 530046

Adis Medić

System and Network Engineer, Infosys Itd-Bosanska Krupa, Una-Sana Canton, Bosnia and Herzegovina

Raj Gaurang Tiwari

Assistant Professor, Azad Institute of Engineering and Technology, Lucknow-226002, UP INDIA

VELAYUTHAM .P

Associate Professor, Adhiparasakthi Engineering College, Melmaruvathur

M. DANWE Raïdandi

Head, The College of Technology, University of DOUALA, Cameroon.

VIVEK S. DESHPANDE Assistant Professor, MIT College of Engineering, Pune, India

Umbarkar Anantkumar Janardan Assistant Professor, Walchand College of Engineering, SANGLI.

Jifeng Wang University of Illinois at Urbana-Champaign

ANUJ K. GUPTA Associate Prof., RIMT - Institute of Engineering & Technology, Mandi Gobindgarh

SUKUMAR SENTHILKUMAR Post Doctoral Fellow, Universiti Sains Malaysia, Pulau Pinang-11800 [Penang], Malaysia.

Maniya Kalpesh Dudabhai Lecturer/ Asst. Professor, C.K.Pithawalla college of Engg.& Tech.,Surat

Harish Kumar

Scientist in Force & Hardness Standard Group of National Physical Laboratory, New Delhi

P.VELAYUTHAM

Assistant Professor, Adhiparasakthi Engineering College, Melmaruvathur

Prasenjit Chatterjee

Assistant Professor, MCKV Institute of Engineering, a Co-ed P.G. Degree Engineering College, Liluah, Howrah, West Bengal

Mariya P<mark>etrova Alek</mark>sandrova

Assistant Professor and Department Researcher, Technical University of Sofia, Faculty of Electronic Engineering and Technologies, Sofia, Kliment Ohridski blv, 8

Süleyman KORKUT

Associate Professor, Duzce University, Duzce-Turkey.

Sina Kazemian

Senior Geotechnical Engineer, SCG Consultant Company, Selangor, Malaysia

U C srivastava

Asst.Professor, Amity University, Noida, U.P-201301-India

Ch.V.Subbarao

Assistant Professor, University of Petroleum and Energy studies-Rajahmundry.

Antonella Petrillo

Contract Researcher in Industrial Plant with specific skills in Multicriteria Decision Analysis and Decision Support System, University of Cassino

Dr. Debasish Basak

Senior Principal Scientist, Central Institute of Mining and Fuel Research, Barwa Road, Dhanbad – 826015.

FAHIMUDDIN.SHAIK

Assistant Professor, Annamacharya Institute of Technology & Sciences, Rajampet, A.P.

DR. DEWAN MUHAMMAD NURUZZAMAN

Professor, Dhaka University of Engineering and Technology (DUET), Gazipur, Gazipur-1700, Bangladesh.

Dr V S GIRIDHAR AKULA

Professor and Principal At Vemu Inst of Tech, P Kotha Kota Chittor dist

Prasenjit Chatterjee

Assistant Professor, MCKV Institute of Engineering, a Co-ed P.G. Degree Engineering College, Liluah, Howrah, West Bengal

Amin Paykani

Lecturer in Goldis English Institute, Tabriz.

Dr. Sa<mark>meer Mahadeora</mark>o Wagh

Assistant Professor, Laxminarayan Institute of Technology, Rashtrasant Tukadoji Maharaj Nagpur University, Nagpur

Dhahri Amel

Research professor, Gafsa University-Faculty of Sciences

Dr.Waleed Khalil Ahmed

Instructor, United Arab Emirates University

DR. RAJN<mark>EESH KUMA</mark>R GUJRAL

Assoc. Professor, M.M. Engineering College, M.M university Mullana, Ambala-133 203, Haryana, India"

Ing. Norbert Herencsar

Contact person of the LLP Erasmus Bilateral Agreement, Czech Republic and Karadeniz Technical University, Trabzon, Turkey.

Dr.R.SATHISHKUMAR

Professor and Head, , Kodaikanal Institute of Technology, Dindigul Dist, India

Dr.V.Vaithiyanathan

Associate Dean - Research, School of Computing, SASTRA University, Thanjavur 613 401

SEDDIK BRI

Professor – Researcher, Materials and Instrumentations (MIN), Electrical Engineering Department, High School of Technology, Meknes - Morocco

Dr. Saurabh Pal Sr. Lecturer, VBS Purvanchal Univ. Jaunpur

R.MANIKANDAN Senior Assistant Professor, SASTRA University, Thanjavur, India

Professor.K.S.Zakiuddin Dean Academics (PG), Professor & Head, Dept of Mech Engg, Nagpur.

K.V.L.N.ACHARYULU Associate Professor, Bapatla Engineering College,Bapatla.

Dr. R. S. SHAJI Professor at Noorul Islam University, Kumaracoil.

Dr. Roli Pradhan Assistant Professor, Maulana Azad National Institute of Technology

Sunny Narayan Assistant professor & Departmental coordinator, Indus University, India.

Dr. A. SENTHIL KUMAR Professor, Velammal Engineering College, Chennai

Dr. C. LAKSHMI DEVASENA Assistant Professor, IBS, Hyderabad

Article #	Article Title & Authors (Volume 10 Issue 6 Dec 2018-Jan 2019)	Page
1.	Smart Real-Time Indoor Air Quality Sensing System and Analytics Dawit Uta Urku, Himanshu Agrawal	1484-1495
2	Influence of the Social Environment in Children in the Construction of the Imaginary of Cultural Diversity from	1496-1507
2.	 The Discourse Emérita Sofia Muñoz Estrada, Mirian Muñoz Estrada, Katy Cecilia Herrera, Victor Martelo Gómez, Lina Meza-Andrade PDF DOI : 10.21817/ijet/2018/v10i6/181006201 	1496-1507
3.	Eco-Etnoturism: An Option for Sustainable Environmental Management Emérita Sofía Muñoz Estrada, Mirian Muñoz Estrada, Katy Cecilia Herrera, Lina Meza-Andrade, Victor Martelo	1508-1514
	DF DOI : <u>10.21817/ijet/2018/v10i6/181006202</u>	
4.	Spaces of Social Action to Improve the Current Socioeconomic Situation of Venezuelan Immigrant Children in the Department of La Guajira Emérita Sofía Muñoz Estrada, Mirian Muñoz Estrada, Katy Cecilia Herrera, Lina Meza-Andrade, Javier Pinedo	1515-1519
5.	ANALYSIS OF FACTORS INFLUENCES THE PERFORMANCE AND THE COST OF BASIS OF CONSIDERATION DECISION- MAKING SYSTEM DIRECT APPOINTMENT IN THE CONTRACT OF FIXED UNIT RATE Agus Suroso Kristanto, Erry Rimawan	1520-1529
4	\mathbb{Z}_{PDF} DOI : <u>10.21817/ijet/2018/v10i6/181006212</u>	1520 1527
6.	Mechanisms for the protection of trademarks not registered in the legal system Dana Albany Puche Oliveros, Raul J. Martelo, Erika Vanessa Herrera Castro	1530-1537
7.	Electronic government in public institutions of the department of La Guajira-Colombia	1538-1542
7.	Luis Orcasitas, Raul J. Martelo, Diofanor Acevedo	1330-1342
8.	Appropria <mark>tion of Information and Communication Technologies in the indigenous communities of La G</mark> uajira, Colombia Crispulo De <mark>luque Díaz, R</mark> aul J. Martelo, Diofan <mark>or</mark> Acevedo	1543-1547
<u> </u>	DDF DOI : 10.21817/ijet/2018/v10i6/181006207	
9.	Estimation of financial fraud present in industrial and commercial companies Julio Maturana Padilla, Raul J. Martelo, Natividad Villabona	1548-1554
10	PDF DOI : 10.21817/ijet/2018/v10i6/181006208	
10.	Gabor Transform Based Glioma Brain Tumor Detection Using Neural Networks S. Deivasigamani, Vissakam Ganesan, Dhinakar Pazhani, Manickam Ramasamy, Umayal	1555-1561
11.	Methodology for the Simulation of Industrial Processes Using Embedded Systems Henry Montaña Quintero, Vicente Reyes Mozo, Holman Montiel Ariza	1562-1566
12.	Budget management of public Universities Doris Acuña, Raul J. Martelo, Zamir Martelo	1567-1571
	[™] PDF DOI : <u>10.21817/ijet/2018/v10i6/181006209</u>	
13.	Control system based on fuzzy logic for the positioning of a wind turbine Gelvis Melo-Freile, Esmerlis Camargo, Raul J. Martelo	1572-1579
	PDF DOI: 10.21817/ijet/2018/v10i6/181006210	
14.	Factors that Influence the Writing of Academic Documents Raúl J. Martelo, Maira Bastidas, Natividad Villabona	1580-1584
	DDF DOI : <u>10.21817/ijet/2018/v10i6/181006211</u>	
15.	Factors that Influence Undergraduate University Desertion According to Students Perspective Mayra Alban, David Mauricio	1585-1602
	DF DOI: 10.21817/ijet/2018/v10i6/181006017	
16.	Temperature Control on FPGA using SPI Protocol with Thermopar Max6675k Edwar Jacinto G, Fredy H. Martínez S, Holman Montiel A	1603-1610

	DF DOI: <u>10.21817/ijet/2018/v10i6/181006018</u>	
17.	Benchmarking of Algorithms to Forecast Spectrum Occupancy by Primary Users in Wireless Networks Cesar Hernández, Diego Giral, Fredy Martínez	1611-1620
4.0	\mathbb{Z}_{PDF} DOI : <u>10.21817/ijet/2018/v10i6/181006034</u>	4/24 4/25
18.	Contextualization of ICT Tools for Technological Surveillance Systems Associated with Innovation Processes Luz Andrea Gaviria Roa, Henry Hernández Martínez, Holman Montiel Ariza	1621-1625
10	DF DOI : <u>10.21817/ijet/2018/v10i6/181006036</u>	4/2/ 4/22
19.	Multivariate Wind Speed Forecasting with LSTMs for Wind Farm Performance Estimation Fredy H. Martínez S, César A. Hernández S, Fernando Martínez S	1626-1632
	[™] <u>PDF</u> DOI : <u>10.21817/ijet/2018/v10i6/181006025</u>	
20.	Radiation Potential of Extremely Low Frequency (ELF) Magnetic Field to Increase Tobacco Production Sudarti, Singgih Bektiarso, Sri Handono Budi Prastowo, Fatholla Fuad, Ita Jeny Trisnawati	1633-1640
	[™] <u>PDF</u> DOI : <u>10.21817/ijet/2018/v10i6/181006009</u>	
21.	Simultaneous Design Optimization of Semi-Rigid Plane Steel Frames with Semi-Rigid Bases Using Bees and Genetic Algorithms Osman Shallan, Hassan M. Maaly, Osman Hamdy	1641-1660
~~	[™] <u>PDF</u> DOI : <u>10.21817/ijet/2018/v10i6/181006003</u>	
22.	Approach for the Selection of the Shortest Navigation Path for Small Robots in Indoor Environments using Ant Colony Algorithm and Decomposition into Regions Fredy H. Martínez S., César A. HernándezS., Fernando Martínez S.	1661-1668
	[™] PDF DOI : <u>10.21817/ijet/2018/∨10i6/181006040</u>	
23.	Implementation of Lecture Scheduling Using Method - Auto Generate Timetable Hani DewiAriestanti, Ignatius Joko Dewanto, DwiSloriaSuharti, Muhamad Yusup	1669-1680
	[™] PDF DOI : <u>10.21817/ijet/2018/v10i6/181006038</u>	
24.	Using Alice Software with the Expository Method: A Pilot Study Joana Martinho Costa	1681-1686
	DE DOI : <u>10.21817/ijet/2018/v10i6/181006046</u>	
25.	The Effect of Industrial Revolution 4.0 on Social Entrepreneurship in Malaysia; Evidence of Neurocomputing Analysis on Contributing Factors Towards Tertiary Level Students' Readiness Norlinda Mohd Rozar, Mohd Nazri Zakaria, Muhammad Ashlyzan Razik, Aisyah Bahiah Aidul Bahrein, Saadi bin Ahmad Kamaruddin <u>PDF</u> DOI : <u>10.21817/ijet/2018/v10i6/181006043</u>	1687-1697
26.	MITIGATION OF SWITCHING FREQUENCY BY UTILIZING SINGLESTAGE ACTIVE POWER FILTER WITH A DOUBLE	1698-1711
	BAND HYSTERE <mark>SIS CONTROL</mark> BATHINI SREETEJA, VENKATARAMANA VEERAMSETTY	
	[™] <u>PDF</u> DOI : <u>10.21817/ijet/2018/v10i6/181006060</u>	
27.	The limit state of non-hinged arch with a cross-section in the form of an idealized Ibeam Mykola Soroka	1712-1718
	DF DOI : <u>10.21817/ijet/2018/v10i6/181006095</u>	
28.	Vehicular Adaptive Cruise Control Using Laguerre Functions Model Predictive Control Dileep K, Sreedeep Krishnan, Akhil Jose	1719-1730
20	DF DOI : <u>10.21817/ijet/2018/v10i6/181006042</u>	
29.	Binomial Tree based Key Establishment Schemes for Heterogeneous Wireless Sensor Networks Annapurna H.S, Siddappa M	1731-1743
20	$\frac{1}{2} \frac{\text{PDF}}{\text{PDF}} \text{DOI}: \frac{10.21817/\text{ijet/2018/v10i6/181006050}}{\text{Model}}$	4744 4750
30.	The Performance of Undershot Water Wheel On Irrigation with Four Steps Mechanical Transmission and A Flywheel Asral, Warman Fatra, Indra Yasri	1744-1750
	2 PDF DOI : <u>10.21817/ijet/2018/v10i6/181006045</u>	
31.	Breakdown Voltage SF6 Versus CF3CHCl2 Gas as Alternative for Gas Insulation Applied Tedy Juliandhy, T. Haryono, Eka Firmansyah, Indra Perdana	1751-1758
	[™] <u>PDF</u> DOI: 10.21817/ijet/2018/v10i6/181006071	
32.	Instructional Model Cognitive Strategies Based to Enhance Higher Order Thinking of the Students with	1759-1767

	Cognitive Expressing Difficulties Martini Jamaris	
33.	PR Controlled Hybrid Cuk Converter Inverter fed Induction Heating System S.Dinakar Raj, G. Angeline Ezhilarasi	1768-1777
	[™] <u>PDF</u> DOI : <u>10.21817/ijet/2018/v10i6/181006087</u>	
34.	Optimal Placement of Distributed Generation to Enhance BusVoltage Qualitative Index Shah Mohazzem Hossain, Abdul Hasib Chowdhury	1778-1786
	[™] PDF DOI : <u>10.21817/ijet/2018/v10i6/181006078</u>	
35.	Recovery of Lithium from Aqueous Solution using Protonated Potassium Polytitanate Maria Vikulova, Alexander Gorokhovsky, Elena Tretyachenko, Tatiana Blagova DF DOI : <u>10.21817/ijet/2018/v10i6/181006080</u>	1787-1792
36.	LCMFO: An Improved Moth-Flame Algorithm for Combinatorial Optimization Problems Heba AbdElhamid, Ahmed Helmi, Ibrahim Ziedan	1793-1800
37.	The Factor Analysis of the Antecedents of Dry Bulk Terminal for Port Operation Improvement in Malaysia Norlinda Mohd Rozar, Muhammad Ashlyzan Razik, Mohamad Hazeem Mohmad Sidik PDF DOI : <u>10.21817/ijet/2018/v10i6/181006097</u>	1801-1805



Radiation Potential of Extremely Low Frequency (ELF) Magnetic Field to Increase Tobacco Production

Sudarti¹, Singgih Bektiarso², Sri Handono Budi Prastowo³, Fatholla Fuad⁴, Ita Jeny Trisnawati⁵ ^{1,2,3,4,5,6} Physics Education Study Program, University of Jember, Indonesia ¹ sudarti.fkip@unej.ac.id ² singgih.fkip@unej.ac.id ³ srihandono.fkip@unej.ac.id ⁴ akhiifuad@gmail.com ⁵ 150210102053@students.unej.ac.id

Abstract — ELF magnetic field has many advantages, in addition to being a non-ionizing radiation, it is also able to penetrate almost any material. Several research results prove that exposure to ELF magnetic field can trigger the growth of tomato plants Ranti (Sari et al, 2015) and large chili plants (Handoko et al, 2017). The underlying mechanism for this is that exposure to ELF magnets can increase intracellular calcium, which can lead to increased cell proliferation. Excess magnetic field ELF is expected to be an alternative solution to the problems faced by tobacco farmers, which is the decline of the production of tobacco. Simple and inexpensive solutions need to be sought. Therefore, this study proves the effect of ELF magnetic field on increasing the leaf mass of tobacco. The sample of this research is tobacco seed exposed to ELF magnetic field after soaked in water for 24 hours. The variations in the intensity of the ELF magnetic field used in this study were 300μ T, 500μ T and 700μ T and variations of 45 minutes and 60 minutes of exposure time. The results of One Way Anova analysis of this research data proves that exposure to the ELF magnetic field significantly increases the wet mass of leaf tobacco production. The highest wet mass of tobacco leaf was obtained in the group exposed to the magnetic field ELF 500µT for 60 minutes. In conclusion, that exposure to ELF magnetic field has an effect on increasing wet mass of leaf tobacco production.

Extremely Low Frequency, Leaf Mass, Length of Exposure

I. INTRODUCTION

Extremely Low Frequency (ELF) magnetic field radiation is a component of the ELF electromagnetic wave spectrum at frequencies less than 300 Hz (Tarigan, 2013). When compared with gamma ray radiation, ELF magnetic field radiation has something in common. They both are able to penetrate almost any material. But they have a difference. The radiation of gamma rays are ionizing radiation and magnetic fields' radiation are non-ionizing radiation. This condition gives insight that ELF magnetic field radiation provides a lower risk of side effects than gamma rays but, the utilization of ELF magnetic field radiation to this day is not much compared to gamma rays.

Yalcin and Erdem (2012) report that the response of biological matter by exposure to the ELF magnetic field is through interaction with cell membranes, and has an effect on the change in cell membrane semipermeability characteristics and changes in lipid and protein configuration of the membrane, which has an impact on increase of intracellular calcium. Given the role of calcium is very important as a second massanger of the celluler process, intracellular calcium levels are needed in various cellular processes. An increase in intracellular calcium levels affects the increase of cell proliferation, but if the increase of intracellular calcium levels are very high it will have an impact on cell death (Sudarti, 2015).

Extremely Low Frequency (ELF) 500 μ T magnetic field exposure for 50 minutes affects the growth and weight of oyster mushrooms (Sudarti et al, 2017). While Handoko (2016) states that exposure of Extremely Low Frequency (ELF) 300 μ T magnetic field for 60 and 90 minutes has a positive effect on the height of big red chili (Capsicum annum L.) and the number of leaves produced by big red chili (Capsicum annum L.). Mardhika, 2017, proves that exposure to the μ T ELF600 magnetic field for 70 minutes can improve the growth of ear mushrooms

Based on these results, it is expected that ELF magnetic field radiation can be a useful alternative solution to the tobacco productivity declining problem. Therefore this study was conducted to prove that the radiation of the ELF magnetic field has an influence on the mass of tobacco leaf production.

ISSN (Print) : 2319-8613 ISSN (Online) : 0975-4024 Repositor Sudarti et al. / International Journal of Engineering and Technology (IJET)

II. RESEARCH METHOD

This research is a laboratory experimental study with Extremely Low Frequency (ELF) magnetic field radiation treatment. The sample of this research is seeds of tobacco seeds soaked in warm water for 36 hours. After being drained, they are placed in 7 saucers, each cup filled with 50 seeds of tobacco seed. Then, they are exposed to an ELF magnetic field with variations in intensity of ELF 300μ T, 500μ T, and 700μ T magnetic fields and with variations of exposure time for 45 minutes and 60 minutes. Tobacco seeds not exposed to the ELF magnetic field are treated as controls. Based on the variation of exposure of ELF magnetic field and the variation of exposure time, the sample of this study consisted of 7 groups, i.e. groups exposed to 300μ T magnetic field for 45 minutes (E-300,45), group exposed to 300μ T magnetic field for 60 minutes (E-300,60), group exposed to magnetic field 700μ T for 45 minutes (E-700,45), the group exposed to 700μ T magnetic field for 60 minutes (E-700,60), and the control group (K).

Independent variable in this research is Extremaly Low Frequency (ELF) magnetic field. The radiation source of ELF magnetic field in this research is ELF-Sources. The ELF magnetic field exposure mechanism is performed by dropping the tobacco seed sample plate into the ELF-Sources exposure space. Furthermore, a strong current and voltage regulation is made by rotating the regulator panel, the voltage value is made as small as possible and the electric current is magnified to produce the intensity of radiation of the more dominant ELF magnetic field and the ELF field radiation is set to approximate the natural electric field of about 4 V / cm, as shown in the picture as follows.

The process of exposure of the magnetic field in the ELF-Source exposure space is as shown in the following figure.



Fig 1. ELF Magnetic Field Exposure Process on Tobacco Seeds (source: author)

After all samples of tobacco seeds are exposed to ELF magnetic field, then they were sowed in the seedbed medium for 7 days (1 week). Then on the 8th day, the tobacco seeds were planted in the plantback and the growth was observed. Measurement of tobacco leaf production was done by measuring wet mass and dry mass of tobacco leaf production at the end of week 7 (49th day) after sowing.

The result data of this research were then analyzed descriptively and statistically analyzed by using One Way Anova analysis to determine the intensity and the duration of ELF magnetic field exposure that gives the most influence on the increase of wet mass and dry mass of tobacco leaf production on 49th day.

III. RESULT AND DISCUSSION

Measurement of tobacco leaf production was done by measuring the wet mass and dry mass of tobacco leaf on tobacco plants at the 49th day after the sowing. Each group was randomly picked from 10 tobacco trees, and each plant was selected for the three widest leaves for wet mass mass and leaf dry mass using the Ohauss Balance. The average results of wet tobacco leaf mass measurements in the 7 sample groups are presented in Table 1. as follows.

ISSN (Print) : 2319-8613 ISSN (Online) : 0975-4024

Group	Ν	Mean (gram)	Std. Deviation
Kontrol	10	1,5670	0,01494
E-300,45	10	1,7800	0,01491
E-300,60	10	1,8300	0,02625
E-500,45	10	1,8990	0,01370
E-500,60	10	2,0300	0,03432
E-700,45	10	1,8050	0,03028
E-700,60	10	1,7550	0,03028

Table 1 Descriptives Mean of the Wet Mass of the Tobacco Leaf

Repositor Sudarti et al. / International Journal of Engineering and Technology (IJET)

(source: author)

Based on Table 1, it descriptively shows the average wet mass of tobacco leaf and standard deviation in 7 groups of research samples. The average wet mass of tobacco leaf in the control group was 1.5670 grams lower than the other groups. The highest wet mass of tobacco leaf occurs in the group of plants which were exposed to the magnetic field ELF 500 μ T, for 60 minutes i.e. 2.0300 grams,

Furthermore, to be more clear in describing the result data of wet leaf mass measurement in 7 research groups, a graph is presented as follows.

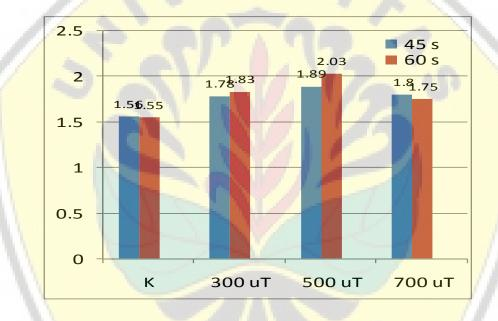


Fig 2. Everage Wet Mass (gram) of Tobacco Leaf at the age of 49 days (source: author)

The data presented in Table 1 and Graph 1 appear consistent. Wet tobacco leaf masses in the group whose seeds exposed to the ELF intensity field of 300μ T, 500μ T, or 700μ T were greater than the control group. The wet mass of tobacco leaves in the group exposed to the magnetic field ELF 500 μ T for 45 minutes or 60 minutes is greater than in the other groups. The largest tobacco leaf mass was obtained in the group exposed to the magnetic field ELF of 500 μ T for 60 minutes. This suggests that descriptively there appears to be an increase in the wet mass of tobacco leaf production in the six research groups exposed to the ELF magnetic field compared to the control group.

Furthermore, to ascertain whether the increase of wet tobacco leaf mass in the group exposed to the ELF magnetic field occurred significantly, a One Way Anova statistical analysis was performed. Normal distribution test results using Kolmogorov-Smirnov Test, proved that the data of wet tobacco leaf mass measurements in 7 study groups were normally distributed with p > 0.05. Furthermore the results of One Wway Anova analysis are presented in Table.2 as follows.

	Sum of Squares	df	Mean Square	F	Sig.
Between Groups	1,197	6	0,200	322,317	0,000
Within Groups	0,039	63	0,001		
Total	1,236	69			

Table 2 One Way Anova Analysis of Wet Mass of Tobacco Leaf in 7 Sample Groups

(source: author)

Table. 2 One Way Anova analysis results on the wet mass of 7 groups of research samples yield significant value p = 0,000. This proves that the average of wet tobacco leaf mass among 7 groups of research samples is significantly different.

Furthermore, to know which groups differ significantly, the Post Hoc Tests analysis is performed, as presented in the following Table 3.

(I) Group	(J) Group	Mean Difference (I-J)	Std. Error	Sig.
Kontrol	E-300,45	-0,21300*	0,01113	0,000
	E-300,60	-0,26300*	0,01113	0,000
	E-500,45	-0,33200*	0,01113	0,000
	E-500,60	-0,46300*	0,01113	0,000
1.00	E-700,45	-0,23800*	0,01113	0,000
	E-700,60	-0,18800*	0,01113	0,000

Table 3 Post Hoc Tests Analysis Result

The mean difference is significant at the 0.05 level. (source: author)

Based on Table.3 it is proved that the average wet mass of leaf tobacco production in 6 groups of research samples in ELF field exposure is significantly (p < 0.05) greater than control group. This proves that exposure to the ELF magnetic field can significantly increase the production of wet tobacco leaf mass. The measurement result of tobacco leaf dry mass of 7 groups sample is presented in Table 4. as follows.

1				
	1	-	N/m	
	Group	Ν	Mean	Std. Deviation
	K	10	0,1520	0,02974
	E-300,45	10	0,1400	0,01826
	E-300,60	10	0,1620	0,02616
	E-500,45	10	0,1830	0,02908
	E-500,60	10	0,1900	0,02582
	E-700,45	10	<mark>0,22</mark> 00	0,02582
	E-700,60	10	0,1740	0,02171
			-	

Table 4 Desciptives Mean of the Dry Mass Tobacco Leaf

(source: author)

Table 4 shows descriptively the average dry mass of tobacco leaf and standard deviation in 7 groups of research samples. The average dry mass of tobacco leaves in the control group was 0.1520 gram lower than the other research groups. The highest dried tobacco leaf mass occurred in the plant group where the germination was exposed to the magnetic field ELF of 500 μ T, for 60 minutes i.e 0.2200 gram.

Furthermore, to be more clear in describing the measurements data of leaf tobacco dry mass in 7 research groups, a graph is presented as follows.

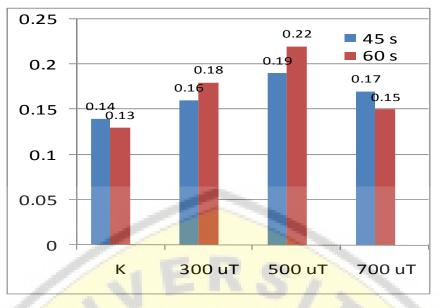


Fig. 3. Everage Dry Mass of (gram) Tobacco Leaf at the age of 49 days (source: author)

Descriptive analysis was conducted based on data from the results of the research in Table 4, and Graph 2. It appears that the dry mass of tobacco leaves in the group whose seeds were exposed to the ELF intensity field of 300μ T, 500μ T, and 700μ T are greater than the control group. The tobacco leaf dry mass in the group exposed to the ELF of 500μ T magnetic field for 45 minutes and 60 minutes was greater than in the other groups, but the dryest mass of the largest tobacco leaf was obtained in the group exposed to an ELF 500 μ T magnetic field for 60 minutes.

This indicates that descriptively it appears that there is an increase of dry mass of tobacco leaf production in 6 groups of study which is exposed to ELF magnetic field compared to control group.

Furthermore, to determine whether the increase of dry mass of tobacco leaf production in groups exposed to ELF magnetic field occurs significantly, then One Way Anova statistical analysis was done. Normal distribution test results using Kolmogorov-Smirnov Test, proved that the data of dry leaf tobacco mass measurements in 7 study groups were normal with distribution p>0,05. Furthermore the results of One Wway Anova analysis are presented in Table.5 as follows.

	Sum of Squares	df	Mean Square	F	Sig.
Between Groups	0,042	6	0,007	10,856	0,000
Within Groups	0,041	63	0,001		
Total	0,083	69	N		

Table 5 One Way Anova	Analysis Result on the Dr	y Mass of Tobacco Leaf
-----------------------	---------------------------	------------------------

(source: author)

Table 5 One Way Anova analysis results on the dry mass of 7 groups of research samples yielded significant value p = 0,000. This proves that the average dry mass of tobacco leaves between 7 groups of research samples is significantly different.

Furthermore, to know which groups differ significantly, then Post Hoc Tests analysis was done as presented in the following Table 6.

(I) Group	(J) Group	Mean Difference (I-J)	Std. Error	Sig.
Kontrol	E-300,45	-,02200	0,01140	0,058
	E-300,60	-,04300*	0,01140	0,000
	E-500,45	-,05000*	0,01140	0,000
	E-500,60	-,08000*	0,01140	0,000
	E-700,45	-,03400*	0,01140	0,004
	E-700,60	-,01200	0,01140	0,297

The mean difference is significant at the 0.05 level. (source: author)

Based on Table 5, the results of Post Hoc Tests analysis showed that the dry leaf of tobacco leaf in the 6 groups that at the time of seeding was exposed to ELF magnetic field was significantly different (p < 0.05) than the control group.

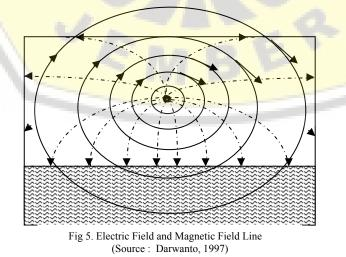
If confirmed with Graph 2, it appears that the tobacco leaf in the group exposed to a 500 μ T intensity ELF magnetic field for 60 minutes yields the largest dry leaf mass compared to the other groups. This proves that exposure to the 500 μ T ELF magnetic field can increase the production of tobacco leaf.

The growth of 7 tobacco research groups on the 49th day is presented in picture 2 below.



Fig 4. Growth at day 49th (source: author)

Magnetic fields and electric fields are components of electromagnetic waves that have different characteristics. The magnetic field is capable of penetrating almost any material, but the electric field is not capable of such a thing. Just as described in Picture 3 below.



While the ELF magnetic field is able to penetrate almost any material, the effect is not ionizing. This is the characteristic that allows the ELF magnetic field to have a very large benefit.

ISSN (Print) : 2319-8613 ISSN (Online) : 0975-4024 Repositor Sudarti et al. / International Journal of Engineering and Technology (IJET)

The biophysics mechanisms that underlie the interaction of the ELF magnetic field with biological matter are through direct interaction with the cell membrane and will induce cell response in the form of increased intracellular calcium. Intracellullar calcium at the appropriate level plays an important role in various celullar processes, especially the proliferation cell process. Therefore, the ELF magnetic field affects cell proliferation and breeding of variety of plants including tobacco plants.

According to Faraday's law, if the human body or any other organism is exposed to a magnetic field changes over time (alternating magnetic fields) it can generate an electric field that is perpendicular to the magnetic field, causing an eddy current flow. The relation of the electric field (E) it produces and the magnetic field (B) is expressed by the formula:

$$\mathbf{E} = \mathbf{\pi} \mathbf{r} \mathbf{f} \mathbf{B} \tag{1}$$

Note :

r = the radius distance of material exposed to the conductor of the magnetic field exposure source (m)

f = frequency (Hz)

B = intensity of the magnetic field (T = tesla, G = gauss, 1 T = 104 G)

 $\pi = \text{constants} = 3,14$

Calculation of the current density by induction of the magnetic field on the human body can use ellipsoidal model. Based on the value of the average human body conductivity of 0.2 S / m, the maximum induced current density is:

 $Jm \sim 0.25 f B$ (2)

Note :

Jm = electric current density (A / m^2)

f = frequency of magnetic field (Hz)

B = intensity of magnetic field (T)

Based on the estimation using the formula above, the magnetic field at frequency 60 Hz (f), with intensity 500 μ T (B) can produce current density (J) of 0.03 A/m2.

It was reported that the current density of 10-3 A/m2 and 1 A/m2 is a range of minimum values of current density that can stimulate the cell. In relation to the possible biological effects, the intensity of the ELF magnetic field is classified as a weak field i.e the intensity of the magnetic field at an intensity of less than 100 μ T as non-thermal intensity, and the intensity of the high magnetic field is magnetic field intensity $\geq 1000 \mu$ T.

Valberg PA, 1997, reports that the mechanism of electromagnetic field interaction physics of ELF may include:

- 1. Electromagnetic field transfer of ELF energy can change the velocity of the ion or the charge of cell membrane proteins and receptor proteins, even though the energy is far below the biomolecules in the cell itself.
- 2. The electric field gives force to the charge and the moment of electricity, although the force is very small than the biological force itself.
- 3. The magnetic moment of ferromagnetic particles and free radical molecules interact with the magnetic field, but the sensors of the cell's magnets are not found in humans, and the modification of radical recombination rates by EMF in biological systems is a major problem.
- 4. Theoretically the interaction of electromagnetic fields of ELF is through oscillation or transfer of biomolecule ion orbits, but some experimental tests did not find a predicted effect.

Several studies have shown that exposure to the ELF magnetic field can increase cell proliferation or growth in plants. Exposure to ELF magnetic field with 50μ T intensity for 50 minutes in oyster mushroom seeds can increase the production of oyster mushroom wet mass, but seeds exposed for 70 minutes resulted in the decrease of the wet mass of the production of oyster mushrooms (Sudarti, 2017).

In accordance with the concept of biophysics and the results of previous studies, this study provides a new scientific discourse, that the relatively cheap, easy to get, and safe 500 μ T ELF magnetic field radiation is proven to be very useful to trigger the growth of tobacco plants safely.

IV. CONSCLUSION AND SUGGESTION

Based on the results of statistical analysis and discussions that have been described, it can be concluded that magnetic field radiation Extremely Low Frequency (ELF) can increase the production of tobacco leaves, both wet and dry mass. The results of this research found that an effective dose of ELF magnetic field to increase the productivity of tobacco leaves is magnetic field radiation with intensity of 500µT for 60 minutes.

Important thing that needs to be understood based on the result of this research is that radiation of magnetic field is a safe, cheap, and easy to get.

Based on the results and discussion then suggestions that can be given are as follows; 1) Need to do further research on tobacco plants with productivity measurement until harvest time. 2) It is necessary to conduct further research on various potential crops for the industry.

REFERENCES

- [1] Alonso, M., and E. J. Finn. 1992. Basics of University Physics (vol. 2) Field and Wave. Translation by Lea Prasetyo and Kusnul Hadi. Jakarta: Erlangga.
- [2] Belyvaskaya, N.A. 2004. Bological Effects Due To Magnetic Field on Plants. Adv Space res, 34 (7): 66-7.
- [3] Bernhart, J.H., J. Brix, and E. Vogel. 2017. Esabilished Viological Effects of Extremely Low Frequency (ELF) Fields, Current Protection Concepts, and Research Needs.
- [4] El-Ghizawi et al. 2016. Effect of Magnetic Field Treatments on Germination of True Potato Seeds, Seedlings Growth and Potato Tubers Characteristics. Middle East Journal of Agriculture Research. Vol 05 No. 01 Page74-81.
- [5] European Health Risk Assessment Network on Electromagnetic Field Exposure (EFHRAN). 2010. Risk Analysis Of Human Exposure To Electromagnetic Fields. European Health Risk Assessment Network on Electromagnetic Fields Exposure.
- [6] Fauziah, Annisa'ul. 2015. The Influence of Magnetic Field Exposure on Germination of Majol Seed Dates. Malang.
- [7] Fernando R.M et al. 2014. Effects Of Magnetic Field Irradiation On Broccoli Seed With Accelerated Aging. Jurnal Acta Agrophysica. Vol 21 No. 1 Page. 63-67.
- [8] Hozayn et al. 2015. Effect of Magnetic Field on Germination, Seedlings Growth and Cytogenetic of Onion. African Journal of Agriculture. Vol 10. Page 850-859.
- [9] Jedlička, J., Paulen, O. and Ailer, Š. 2014. Influence Of Magnetic Field On Germination, Growth And Production Of Tomato. Scientific Journal for Food Industry Potravinarstvo, 8(1): 150-154.
- [10] Khurram Zias et al. 2015. Magnetic Field Can Improve Germination Potential and Early Seedling Vigor of Cabbage Seeds. Annual Research & Review in Biology. Vol 6 No. 6 Page 391-340.
 [11] M. Ayyoub Tanvir et al. 2012. Exploring the Groeth Potential of Albizia Procera and Leucaena Leucocephala as Influenced by
- [11] M. Ayyoub Tanvir et al. 2012. Exploring the Groeth Potential of Albizia Procera and Leucaena Leucaena Leucaena as Influenced by Magnetic Fields. Turk Journal Agric. Vol 36 Page 757-763.
- [12] Mardhika, Wulansari et al. 2017. Effect of Magnetic Field Induction Extremely Low Frequency ELF Against Growth of Ear Mushroom Heat. Jurnal Pembelajaran Fisika. Vol 6 No. 2 page 181-188.
- [13] Nimmi, V. and Madhu, G. 2009. Effect Of Pre-Sowing Treatment With Permanent Magnetic Field On Germination And Growth Of Chilli (Capsicum annum. L.). Internasional Agrophysics, 2009(23): 195-198.
- [14] Răcuciu, M., Creangă, D. dan Horga, I. 2006. Plant Growth Under Static Magnetic Field Influence. Rom. Journ. Phys, 53(1-2): 353-359.
- [15] Reza Emilia et al. 2015. Application of Magnet Field Extremely Low Frequency (ELF) 100μT and 300μT On Ranti Tomato Plant Growth. Jurnal Pendidikan Fisika. Vol. 4 No. 2 page 164-170.
- [16] Saragih, H., J., and Silaban, O. 2010. Increasing the Growth Rate of Soybean Growth With The Aided Magnetic Proceedings of the National Seminar on Physics. UAI : Bandung.
- [17] Shabrangi, A., Majd, A., Sheidai, M., Nabyouni, M., and Dorranian, D. 2010. Extremely Low Frequency Electromagnetic Fields on The Antioxidant Enzymes Activity of C3 and C4 Plants, Progress In Electromagnetics Research Symposium Proceeding, Cambridge, USA.
- [18] Sudarti dan Heliatin. 2005. The Effect Of Alteration 11-10 To The Immune Modulation Response On Bul/C Mice Exposed Extremely Low Frequency Magnetic Field 20 MT. jurnal saintifika, 6(1):46-44. Jember: Universitas Jember.
- [19] Sudarti et al. 2017. Analysis of Extremely Low Frequency (ELF) Magnetic Field Effect to Oyster Mushroom Productivity. International Jurnal of Advanced Engineering Research and Science, Vol. 4(10). IJAERS.
- [20] Tarigan, T. R. P. 2013. Study of Radiation Levels of Electromagnetic Fields Generated by Phones.
- [21] Seluler. Electric Tehnic Journal Tanjungpura University. 1(1).
- [22] Valberg PA, Kevet R, Rafferty CN, 1997, Can low-level 50/60 Hz electric and magnetic fields cause biological effects ?, Published erratum appears in radiat Res 1997 N0v;148(5):528. Radiat Res Jul:148(1):2-21.
- [23] Winandari,O.P. 2011. Germination and Growth of Tomato (Lycopersicum esculentum Mill.) Under the Old Influence of Different Magnetic Field Exposure. Thesis. Bandar Lampung: Universitas Lampung.
- [24] World Health Organizaion (WHO). 2014. Environmental Health Criteria Extremely Low Frequency Field. Geneva: WHO Press.
- [25] Yalcin, S. dan Erdem, G. 2012. Biological Effect of Electromagnetic Fields (Review). African Journal of Biotechnology vol. 11(17):3933-3941.
- [26] Young, H.G. 2012. College Physics 9th Edition. San Fransisco: Person Education, Inc.