SURABAYA **INTERNATIONAL** 2017 PHYSIOLOGY SEMINAR

PROCEEDINGS OF THE SURABAYA **INTERNATIONAL PHYSIOLOGY** SEMINAR

Surabaya, October 12-14, 2017

Editors: Soetjipto Muhammad Miftahussurur

Ferry Efendi Purwo Sri Rejeki **Bambang Purwanto**












SIPS 2017

Proceedings of the Surabaya International Physiology Seminar



Surabaya - Indonesia

October 12 - 14, 2017

Copyright © 2018 by SCITEPRESS – Science and Technology Publications, Lda. All rights reserved

Edited by Soetjipto, Muhammad Miftahussurrur, Ferry Efendi, Purwo Sri Rejeki and Bambang Purwanto

Printed in Portugal ISSN: 2184-3678 ISBN: 978-989-758-340-7 Depósito Legal: 446682/18

http://sipsfk.conference.unair.ac.id sipsiaifi2017@gmail.com

JE

ER

BRIEF CONTENTS

INVITED SPEAKERS	IV
ORGANIZING COMMITTEES	V
Foreword	
CONTENTS	XI



INVITED SPEAKERS

Cheng Hwee Ming University of Malaya Malaysia

Daniel John Green University of Western Australia Australia

Fadzil Hamzah Sport Center of Changi General Hospital Singapore

> Deanne Helena Skelly Griffith University Australia

VEI


ER

ORGANIZING COMMITTEES

SCIENTIFIC COMMITTEE

Cheng Hwee Ming, Department of Physiology, Faculty of Medicine, University of Malaya, Malaysia Daniel John Green, University of Western Australia, Australia Fadzil Hamzah, Changi Sports Medicine Centre, Changi General Hospital, Singapore Deanne Helena Skelly, University of Western Australia, Australia R. Soedarso Djojonegoro, Universitas Airlangga, Indonesia Paulus Liben, Universitas Airlangga, Indonesia Elyana Asnar STP, Universitas Airlangga, Indonesia Choesnan Effendi, Universitas Airlangga, Indonesia Harlina, Universitas Airlangga, Indonesia Tjitra Wardani, Universitas Airlangga, Indonesia Gadis Meinar Sari, Universitas Airlangga, Indonesia Purwo Sri Rejeki, Universitas Airlangga, Indonesia Lilik Herawati, Universitas Airlangga, Indonesia Bambang Purwanto, Universitas Airlangga, Indonesia Kristanti Wanito Wigati, Universitas Airlangga, Indonesia Hayuris Kinandita Setiawan, Universitas Airlangga, Indonesia Irfiansyah Irwadi, Universitas Airlangga, Indonesia Sundari Indah Wiyasihati, Universitas Airlangga, Indonesia Eka Arum Cahyaning Putri, Universitas Airlangga, Indonesia Misbakhul Munir, Universitas Airlangga, Indonesia

FR



FOREWORD

Dean of Faculty of Medicine, Universitas Airlangga

Assalamu'alaikum Wr. Wb.

Distinguished Guests, all the Participants, Ladies and Gentlemen

On behalf of Faculty of Medicine, Universitas Airlangga, it is my great pleasure to welcome all the speakers, moderators, and participants on **Surabaya International Physiology Seminar 2017** (SIPS 2017), which will be held from today, October 12th until October 14th, 2017. I would like to express my hearty welcome to all the international speakers, **Prof. Cheng Hwee Ming**, from University of Malaya, Malaysia; **Prof. Daniel John Green**, from University of Western Australia; **Dr. Fadzil Hamzah**, from Sport Center of Changi General Hospital, Singapore and **Dr. Deanne Helena Skelly**, from Griffith University, Australia.

The aim of SIPS 2017 is to provide a platform for academicians, educators, researchers, practitioners, undergraduate and postgraduate students to share and discuss the knowledge of the recent issues, opinions, researchers about the development and innovation of physiology in medical science, dentistry, veterinary, plants and agriculture, sports and sciences.

I believe this event is a great purpose in order to develop knowledge, experiences and best practices that can be applied for the good, especially in the field of healthcare as a whole.

Finally, I would like to express my sincere acknowledgements to those who take part and especially for Department of Medical Physiology, Faculty of Medicine, Universitas Airlangga for their effort in holding this event and wishing all to have success.

FR

Was<mark>salamu'alaikum W</mark>r. Wb.

Prof. Dr. Soetojo, MD.

Faculty of Medicine, Universitas Airlangga

Chair of Committee / Head of Physiology Department, Faculty of Medicine, Universitas Airlangga

Assalamu 'alaikum Wr. Wb

Greetings,

On behalf of SIPS committee and Physiology Department, Universitas Airlangga, we are welcoming to Surabaya, City of Heroes.

This year, the annual meeting of Indonesian Physiology Society (IAIFI) is hosted at Surabaya, entitled **"Surabaya International Physiology Seminar Workshop (SIPS)"**. We present some update workshop and lectures in order to bring physiology research from basic to clinical application on humanities, animal welfare and good environment. All participants have opportunities to publish their research in presentation, poster and ISBN proceeding. Selected papers will be submitted to SCOPUS indexed proceeding/ journal and awarded as Best Poster and Best Oral Presentation.

We hope that all participants will get some interesting experiences for next 3 days, 12-14 October 2017. Enjoy our lectures and workshops, taste the culinary and take your time to sightseeing around Surabaya.

Wassalamu 'alaikum wr. wb.

Dr. Bambang Purwanto

Chairman of Committee / Head of Physiology Department Faculty of Medicine, Universitas Airlangga

JE

Welcome Address - Surabaya International Physiology Seminar Workshop (SIPS)

Dear fellow Physiologists and Participants,

On Behalf of the Indonesian Physiological Society (IAIFI) and the Physiology Department Faculty of Medicine Universitas Airlangga, I would like to welcome you all to Surabaya International Physiology Seminar (SIPS), held on 12-14 of October 2017.

Finally after long-awaited Surabaya gets a turn again to host and organize the International Physiology Seminar. Hence the Steering– and Organizing Committee consisting of young energic physiologists are determined to make the Seminar a successful one. The theme of the seminar is:

"The Role of Physiology in Translation Research: From Basic to Application"


This annual meeting covers a wide range of topics of Physiology on Medicine, Dentistry, Veterinary, Plants and Agriculture, Sports and Sciences. We sincerely hope that SIPS 2017 enable to provide a platform for academicians, educators, researchers, practitioners and postgraduate students to present and discuss researches, development and innovations in wide range of topics as mentioned above. It will provide all participants to share knowledge, exchange new ideas and their experiences in many research topics, for then it will enhance future collaborations.

With great interest and enthusiasm I look towards the success of this Seminar, and wish all of you every success and a pleasant stay in Surabaya.

FR

May Allah Swt. bestow upon us His Blessings.

On Behalf of the Steering and Organizing Committee Senior Physiologist, **Prof. R. Soedarso Djojonegoro**



CONTENTS

PAPERS

FULL PAPERS	
-------------	--

The Dominant Personality Type in Vertigo Patients Nanda Rizky FS, Netty Herawati, Nyilo Purnami, Nining Febriyana and Abdurachman	5
The Role of Osteocytes in Alveolar Bone During Tooth Movement Agni Febrina Pargaputri1 and Noengki Prameswari	10
Body Movement and Islamic Energy Psychology Acupressure to Improve the Future Orientation In A Person With HIV Ambar Sulianti and Fenti Hikmawati	15
White Matter Changes in Neurodegenerative and Global Cortical Atrophy Scale Correlation in Older Patients Using Magnetic Resonance Imaging Anggraini Dwi Sensusiati	21
The Influence of Mass Basic Life Support Training on The Skills and Attitude in Undertaking Life Support Using the Method of the Faculty of Medicine, Universitas Airlangga Arie Utariani, Teguh Sylvaranto, April Poerwanto Basoeki, Prananda Surya Airlangga, Windy Ari Wijaya, Soni Sunarso Sulistiawan, Bambang Pujo Semedi, Christrijogo Sumartono, Hamzah, Kohar Hari Santoso, Philia Setiawan and Eddy Rahardjo	26
Refle <mark>ctions of a Physiology Teacher</mark> Cheng Hwee Ming	30
Does S <mark>equential Diabe</mark> tes Dance Improve on Glucose Level and Glucose Tolerance? Cynthia Wahyu Asrizal and Bambang Purwanto	33
Antioxidant Effect of Dayak Onion Extract (Eleutherine Americana Merr.) on Serum MDA Levels in Mice (Mus Musculus) Exposed by Lead Acetate Daeng Agus Vieya Putri, Gadis Meinar Sari and Tjitra Wardani	37
Exercise as Cardiovascular Medicine: Early Detection and Optimal Prevention Danny Green and Raden Argarini	40
The Effect of Circadian Rhythm on Hematopoietic Stem Cell Mobilization in Peripheral Blood as a Result of Submaximal Physical Exercise Dhoni Akbar Ghozali, Harjanto and Agung Dwi Wahyu Widodo	48
The Effect of Intermitten Fasting Vs Low Calorie Diet to Insuline Like Growth Factor-1 (IGF-1) Concentration, Fat Mass and Lean Mass of Rattus Norvegicus Obesity Model Dian Wijayanti, Sunarjati Sudigdo Adi, Achadiyani, Gaga Irawan Nugraha, Reni Farenia and Adi Santosa Maliki	53
Uphill 10° Inclination Angle of Treadmill Concentric Exercises Improves Blood Glucose Levels and Glut-4 Levels in Diabetes Mice Model Dini Surya Noviyanti, Bambang Purwanto and Choesnan Effendi	56

Variability in The Response to Low Impact Aerobic Exercise in Women Abdominal Obese With the Polymorphism of Uncoupling Protein-1 Gene D Mukhtar, Siagian M, N Ibrahim, Neng Tine, T Ahmad, M Suryaatmadja, SW Jusman, AS Sofro, M Abdullah, S Waspadji and S Sugondo				
The Effect of an Aluminium Foil Shield on Reducing The Strength of Electromagnetic Radiation of Mobile Phones Reaching the Oculi of Adult Male Rats <i>Dion K. Dharmawan, Viskasari P. Kalanjati and Abdurachman</i>	67			
The Effect of Osteocyte Signalling on Osteocyte Apoptosis Dwi Setiani Sumardiko, Purwo Sri Rejeki and Gadis Meinar Sari	72			
Intermittent Physical Training Decreases Peak of Blood Glucose Level after Meals in Rats Eka Arum Cahyaning Putri, Raden Argarini, Bambang Purwanto and Lilik Herawati	76			
The Effect of Cantaloupe Extract on Sperm Quality of Adult White Rats (Rattus Novergicus) Strain Induced by Ciproteron Acetat Elyna Mahruzza Putri, Achadiyani, Sunarjati, Sudigdoadi, Oki Suwarsa and Adi Santosa Maliki	80			
Correlation Between Academic Stress, Sleep Quality, Circadian Misalignment, Cortisol Concentration and Heart Rate Value at the First Year Medical Student at the State Islamic University Maulana Malik Ibrahim of Malang Ermin Rachmawati, Muhammad Farid Wafi and Ira Resmi Melani	84			
PIGF as Predictor of Preeclampsia Complication Ernawati E, Manggala PS, Khanisyah Erza, Rozi Aditya, Cininta M, MI Aldika Akbar, Budi Wicaksono, Agus Sulistyono, Hermanto TJ, Nadir Abdulah, Erry Gumilar and Adityawarman A	91			
Aluminum Foil Shield Diminishes the Electromagnetic Radiation of Mobile Phones in the Cerebellum of Adult Male Rats Etha Rambung, Viskasari P. Kalanjati and Abdurachman	97			
Sauropus Androgynus for Increasing Uterine Weight in Menopausal Women: An Experimental Study Using Animal Models Exma Mu'tatal Hikmah and Retno Susilowati	101			
Exercise And Swimming in Pregnancy - Physiological Considerations Fadzil Hamzah	106			
The Comparison Effect Between Bodyweight and Sprint Interval Exercises Using Tabata Method Towards Heart Rate Frequency, Lactate Blood and Physical Fatigue Perception Fengki Aditiansyah, Elyana Asnar and Choesnan Effendi	112			
Detection of COMT ^{Val} 158 ^{Met} Gene Polymorphism in Chronic Schizophrenic Patients at Psychiatric Unit of DR. Soetomo Hospital Surabaya, East Java, Indonesia Gwenny Ichsan Prabowo, Margarita Maria Maramis, Erikavitri Yulianti, Afrina Zulaikah, Zain Budi Syulthoni, Citrawati Dyah Kencono Wungu, Hendy Muagiri Margono and Retno Handajani	117			
Hyperbaric Oxygen (HBO) Heals Cell Through Reactive Oxygen Species (ROS) Handi Suyono and Guritno Suryokusumo	123			
Correlation of Fat Free Mass and Skeletal Muscle Mass with Left Ventricular Mass in Indonesian Elite Wrestlers and Dragon Boat Rowers Henny Tantono, Mohammad Rizki Akbar, Badai B. Tiksnadi, Triwedya Indra Dewi, Sylvie Sakasasmita, Maryam Jamilah, Daniel Womsiwor, Ambrosius Purba, Augustine Purnomowati and Toni Mustahsani Aprami	128			

Decrease of Homocysteine Plasma Degree in Smokers by Low Intensity Weight Training and Supplementation of Folic Acid and Cyanocobalamin <i>HS Muhammad Nurfatony, Damayanti Tinduh and Tjitra Wardhani</i>	133
The Role of Physiology in Ergonomics - Empowerment Human Resources for Nations Competitiveness I Putu Gede Adiatmika	137
Influence of Use of Insole on Blood Glucose Rate Diabetes Mellitus Type-2 Ignatius Heri Dwianto, Bambang Purwanto and Sony Wibisono	143
The Profile of Endothelin-1 (Et-1), Receptor ET _A , And Receptor ET _B in Young and Adult Obese Wistar Rat Irfan Idris, Aryadi Arsyad, A. Wardihan Sinrang and Syarifuddin Alwi	147
Characteristics of Glucose Tolerance, Energy Expenditure, Lactic Acid Level, and Oxygen Saturation in Indonesian Diabetes Dance Version 6 <i>Irfiansyah Irwadi and Bambang Purwanto</i>	151
The Effect of Aluminium Foil Shielding in Hampering Electromagnetic Radiation Emitted from A Mobile Phone as an Oxidative Stressor in The Cerebra of Adult Male Rats Irmawan Farindra, Viskasari P. Kalanjati and Ni Wajan Tirthaningsih	154
Effect of Exercise on Learning Capability and Memory of Mice (Mus Musculus) Exposed to Monosodium Glutamate (MSG) Husnur Rofiqoh, Kristanti Wanito Wigati and Suhartati	159
Low, Moderate, and High Intensity Swimming Exercise Has No Negative Effect on Semen Analysis Test in Male Wistar Rats Kristanti Wanito Wigati, Sundari Indah Wiyasihati and Misbakhul Munir	165
High- <mark>Calorie Diet Re</mark> duces Neuroglia Count Nilam Anggraeni, Kristanti Wanito Wigati, I Lukitra Wardani and Lilik Herawati	169
Three Weeks of High-Intensity Interval Training (HIIT) Decreases Visfatin Level on Overweight Men Amal A. H <mark>idayat, Mohammad Budiarto and Lilik Herawati</mark>	174
VO2MAX of Ergocycle Astrand Test Differs from 12-Minutes Cooper Running Test on Medical Students' Physical Fitness Level Bella Anggi Afisha, Atika and Lilik Herawati	178
Non-Invasive Method on Slow-Twitch Quadriceps Muscle Fibers Dominate a High Level of Fitness Yuannita Ika Putri, Andre Triadi Desnantyo and Lilik Herawati	182
Genotype Hepatitis B Virus Among Intravenous Drug Users with Occult Hepatitis B Infection in Surabaya, Indonesia Lina Lukitasari, Lilik Herawati, Edhi Rianto, Indri Safitri, Retno Handajani and Soetjpto	186
Anopheles Vagus Larval Midgut Damage as an Effect of Areca Catechu L. Seed Extract Majematang Mading, Yeni Puji Lestari, Etik Ainun Rohmah, Budi Utomo, Heny Arwati and Subagyo Yotopranoto	192
The Effect of Mozart's Music on Mus Musculus Balb/C Spermatozoa's Quantity and Motility Exposed by Lead Acetate Maria Selviana Joni, Paulus Liben and Hermanto Tri Joewono	198

The Lactid Acid's Decrease After Submaximal Exercise Due to Zamzam Water Treatment Compared the Packed Water <i>Moh. Tomy Yusep, Elyana Asnar STP and Harlina</i>	201
The Correlation of Lung Vital Capacity, VO ₂ Max, and Heart Rate Recovery With Changes in Blood Lactate Levels in Young Male: Cross Sectional Study in Provoked By Repeated Sprint Sessional-3 <i>Mustofa, Susiana Candrawati, Khusnul Muflikhah, Tiara Dwivantari, Rahardita Alidris and Dessy Dwi Zahrina</i>	204
Fgf 21 Secretion as Acute Response to Exercise in High Fat Diet Fed Rats Nafi'ah, Imelda Rosalyn Sianipar, Nurul Paramita, Rabia and Neng Tine Kartinah	208
The Miracle of Stichopus Hermanii Noengki Prameswari	212
Effect of Chemical Exposure on Endocrine System Disorder (Article Review) Nurul Mahmudati and Husamah	220
The Effect of Acute Exercise of Basic Breathing Motion on Breathing Skills Retention in Swimming Okky Sinta Dewanti and Choesnan Effendi	226
Correlation Between Body Mass Index and Medial Longitudinal Arch of The Foot in Children Aged 5–6 Years <i>Purwo Sri Rejeki, Irfiansyah Irwadi, Widiarti and Misbakhul Munir</i>	230
Corr <mark>elation Between Agility and Flat Feet in Children 5–6 Years Old</mark> Anita Faradilla Rahim, Miftahul Nur Amaliyah, Irfiansyah Irwadi and Purwo Sri Rejeki	234
Correlation Between Hand Grip and Achievement in Indonesian Female Floorball Athletes Loren Fibrilia Perangin-angin, Siti Maesaroh, Irfiansyah Irwadi and Purwo Sri Rejeki	238
Maternal Anthropometrics as a Predictor of Preeclampsia Risk Factor Putri Wulan Akbar, Florentina Sustini, Hermanto Tri Juwono and Handayani	241
Correlation Between Activity Level and Circadian Rhythmicity of Medical Students (Class Of 2014) at the Faculty of Medicine, Airlangga University <i>Qurrota Ayuni Novia Putri, Irfiansyah Irwadi, Agustina Salinding and Sundari Indah Wiyasihati</i>	244
Exercise Fo <mark>rmula to Induce Beiging Process: A Study Based on Acute Response of Irisin</mark> Rabia, Neng Tine Kartinah, Nurul Paramita, Nafi'ah and Imelda Rosalyn Sianipar	248
Effects of the 6th Series of Senam Diabetes Indonesia on Energy Expenditure Riza Pahlawi, Harjanto JM and Dwikora Novembri Utomo	252
The Difference of B-Endorfin Level in Brain Tissue and Testicular Tissue on Wistar Rats Given Once a Week Aerobic and Anaerobic Exercise Rostika Flora, Lisna Ferta Sari, Muhammad Zulkarnain and Sukirno	256
The Effectiveness of Ultrasound-Guided Injection for Pain Management in Indonesia Soni Sunarso Sulistiawan, Dedi Susila, Belindo Wirabuana, Herdiani Sulilstyo Putri, Yusufa Fil Ardy, Ferdian Rizaliansyah, Noryanto Ikhromi, Bambang Pujo Semedi, Arie Utariani, Hamzah and Nancy Margarita Rehatta	261
Effects of Moderate Intensity Aerobic Exercise on MMP-9 Level, NOx Plasma Level and Resting Blood Pressure in Sedentary Elderly Women With Overweight <i>Suhartini SM, Gusbakti R and Ilyas EII</i>	265

Correlation Between Oxidative Stress Level with Plasma Beta Endorphin Level of Male Laboratory Rats Given Aerobic and Anaerobic Exercise Sukirno, Herlia Elvita, Mohammad Zulkarnain and Rostika Flora	271
Bone Age Estimates the Onset of the Adolescent Growth Spurt Among Male Basketball Players Sundari Indah Wiyasihati, Bambang Purwanto and Agus Hariyanto	277
The Correlation Between Haemoglobine and Body Mass Index With The Changes of Blood Lactate Levels in University of Jenderal Soedirman's Medical Students - A Study at Repeated Sprint Sessional 3	280
Susiana Candrawati, Wiwiek Fatchurohmah, Ahmad Agus Faisal and Hana Khairunnisa	
Laughter Therapy Lowers Blood Pressure and Heart Rate in Hypertensive Balinese Patients at Ambarashram Ubud Bali Suyasning HI and Adi Pratama Putra P	284
The Different Effects of Contrast Water Immersion and Warm Water Immersion on Blood Lactic Acid Levels After Submaximal Physical Activity Among Basketball Athletes Taufan Reza Putra, Elyana Asnar STP and Dwikora Novembri	288
Diabetes Sprague-Dawley Model Induced With Fat Diet And Streptozotocin Thressia Hendrawan, Nurul Paramita, Dewi Irawati and Ani Retno Prijanti	292
The Difference of Heart Rate and Blood Pressure in Aerobic and Anaerobic Predominant Athlete Koni West Java Year 2016 <i>Titing Nurhayati, Hafiz Aziz and Nova Sylviana</i>	294
Effect of Exhaustive Exercise on Blood Lymphocyte Count and Diameter of Splenic White Pulp in Rats Tri Hartini Yuliawati, Dewi Ratna Sari, Rimbun, Atika, Iskantijah and Ari Gunawan	298
The Use of Purple Sweet Potato (Ipomoea Batatas L.) to Decrease Levels of Mda and Recover Muscle Damage Utami Sasmita Lestari, Elyana Asnar and Suhartati Soewono	304
Risk Fact <mark>ors of Low Back Pain Among Tailors in Kramat Jati, East Jakarta Vivi Anisa Putri, Leli Hesti and Nurfitri Bustamam</mark>	310
The Correlation of Norovirus Infection to Severity Degree of Acute Diarrhea in Children Under Five Years Old in Mataram City, Lombok Warda Elmaida, Juniastuti and Soetjipto	316
Malaria Prevalence in Alor District, East Nusa Tenggara, Indonesia Yeni Puji Lestari, Majematang Mading, Fitriah, Avia Putriati Martha, Didik Muhammad Muhdi, Juniarsih, Zainal Ilyas Nampira, Sukmawati Basuki and Florentina Sustini	321
The Potential Role of 25-Hydroxycholecalciferol on Calcium Regulation in Young Sedentary Women With Goat's Milk Intervention <i>Yusni</i>	326
Hemoglobin A1C as the Strongest Influencing Factor in relation to Vascular Stiffness in Type 2 Diabetes Mellitus - Metabolic Syndrome Patients Deasy Ardiany, Soebagijo Adi, Ari Sutjahjo and Askandar Tjokroprawiro	331
Thyroid Crisis and Hyperosmolar Hyperglycemic State in a Hyperthyroid Patient Yudith Annisa Ayu Reskitha, Rio Wironegoro, Hermawan Susanto, Soebagijo Adi and Ari Sutjahjo	336

Effect of Growth Hormone Deficiency on the Cardiovascular System Irma Magfirah, Soebagijo Adi Soelistijo, Hermina Novida and Deasy Ardiany	342
Metformin, Effects Beyond Glycemic Control Soebagijo Adi Soelistijo and Askandar Tjokroprawiro	349
The Correlation of Initial CD4 Cell Count with Increased Alanine Aminotransferase in Patients with Human Immunodeficiency Virus Who Have Received Nevirapine <i>Abdur Rokhim, Usman Hadi and Erwin Astha Triyono</i>	356
Profile of Bacteraemia and Fungemia in HIV/AIDS Patients with Sepsis Sajuni Widjaja, Erwin Astha Triyono and Arthur Pohan Kawilarang	363
The Association between Cryptococcal Antigenemia and CD4+ T lymphocyte Count in HIV/AIDS Patients with Suspected Cryptococcus Infection Sajuni Widjaja, Erwin Astha Triyono and Arthur Pohan Kawilarang	370
Impact of Music on Sport Intensity (Allegro) and on Levels of Left Ventricular Myocardial Damage in Wistar Rats Faris Pamungkas Wicaksono, Sugiharto, Rias Gesang Kinanti, Paulus Liben, Suhartono Taat Putra and Purwo Sri Rejeki	378
Association of Topical Capsaicin Exposure Dosage and Its Influence on Macrophages and Neutrophils in Periodontal Tissue Ratna Mustriana, Haryono Utomo and Purwo Sri Rejeki	383
Pharmacological Therapy of Portal Hypertension Mukhammad Burhanudin, Iswan Abbas Nusi, Poernomo Boedi Setiawan, Herry Purbayu, Titong Sugihartono, Ummi Maimunah, Ulfa Kholili, Budi Widodo, Muhammad Miftahussurur, Husin Thamrin and Amie Vidyani	389
Chron <mark>ic Constipation</mark> Management in Adults Erliza Fatmawati, Iswan Abbas Nusi, Poernomo Boedi Setiawan, Herry Purbayu, Titong Sugihartono, Ummi Maimunah, Ulfa Kholili, Budi Widodo, Husin Thamrin, Amie Vidyani and Muhammad Miftahussuru	397
Diagnosis and Management of Ulcerative Colitis Rendy Revandana Bramantya, Iswan Abbas Nusi, Poernomo Boedi Setiawan, Herry Purbayu, Titong Sugihartono, Ummi Maimunah, Ulfa Kholili, Budi Widodo, Amie Vidyani, Muhammad Miftahussurur and Husin Thamrin	405
The Diagnosis and Management of Achlorhydria Dicky Febrianto, Iswan Abbas Nusi, Poernomo Boedi Setiawan, Herry Purbayu, Titong Sugihartono, Ummi Maimunah, Ulfa Kholili, Budi Widodo, Amie Vidyani, Muhammad Miftahussurur and Husin Thamrin	413
Acute Liver Failure Troy Fonda, Iswan Abbas Nusi, Poernomo Boedi Setiawan, Herry Purbayu, Titong Sugihartono, Ummi Maimunah, Ulfa Kholili, Budi Widodo, Husin Thamrin, Amie Vidyani and Muhammad Miftahussurur	421
Transient Elastography as Non-Invasive Examination of Hepatic Fibrosis Satyadi, Iswan Abbas Nusi, Poernomo Boedi Setiawan, Herry Purbayu, Titong Sugihartono, Ummi Maimunah, Ulfa Kholili, Budi Widodo, Amie Vidyani, Muhammad Miftahussurur and Husin Thamrin	426

Termination of Antiviral Administration in Chronic Hepatitis B Edward Muliawan Putera, Iswan Abbas Nusi, Poernomo Boedi Setiawan, Herry Purbayu, 4 Titong Sugihartono, Ummi Maimunah, Ulfa Kholili, Budi Widodo, Husin Thamrin, Amie Vidyani and Muhammad Miftahussurur					
Management for a Patient with Barret's Esophagus: A Case Report Muhammad Miftahussurur, Iswan Abbas Nusi, Poernomo Boedi Setiawan, Herry Purbayu, Titong Sugihartono, Ummi Maimunah, Ulfa Kholili, Budi Widodo, Husin Thamrin and Amie Vidyani	438				
Thrombocytopenia in Chronic Hepatitis C Arvi Dian Prasetia Nurwidda, Poernomo Boedi Setiawan, Iswan Abbas Nusi, Herry Purbayu, Titong Sugihartono, Ummi Maimunah, Ulfa Kholili, Budi Widodo, Amie Vidyani, Muhammad Miftahussurur and Husin Thamrin	446				
Short Bowel Syndrome: Review of Treatment Options Nina Oktavia Marfu'ah, Herry Purbayu, Iswan Abbas Nusi, Poernomo Boedi Setiawan, Titong Sugihartono, Ummi Maimunah, Ulfa Kholili, Budi Widodo, Muhammad Miftahussurur, Husin Thamrin and Amie Vidyani	453				
Problematic Diagnosis of a Patient with Tuberculosis Peritonitis Elieza L. Pramugaria, Iswan Abbas Nusi, Poernomo Boedi Setiawan, Herry Purbayu, Titong Sugihartono, Ummi Maimunah, Ulfa Kholili, Budi Widodo, Husin Thamrin, Amie Vidyani and Muhammad Miftahussurur	462				
Pathophysiology of Irritable Bowel Syndrome Rastita Widyasari, Iswan Abbas Nusi, Poernomo Boedi Setiawan, Herry Purbayu, Titong Sugihartono, Ummi Maimunah, Ulfa Kholili, Budi Widodo, Husin Thamrin, Amie Vidyani and Muhammad Miftahussurur	470				
Recent Pathophysiology and Therapy for Paralytic Ileus I Putu Surya Pridanta, Ulfa Kholili, Iswan Abbas Nusi, Poernomo Boedi Setiawan, Herry Purbayu, Titong Sugihartono, Ummi Maimunah, Budi Widodo, Amie Vidyani, Muhammad Miftahussurur and Husin Thamrin	477				
A Case Report of a Patient with a Rare and Aggressive Plasma Cell Leukemia Ugroseno Yudho Bintoro, Putu Niken Amrita, Raharjo Budiono, Made Putra Sadana and Ami Ashariati	482				
Decreased Triglyceride and Protein Levels in Diabetic Rat Muscle Following Physical Exercise Susi Anggawati, Bambang Purwanto and Sutji Kuswarini	487				
Abnormal Uterine Bleeding with Three Different Doses and Intervals of Hormonal Contraceptive Injection Ananda Febina Kimresti A, Ashon Sa'adi, Lilik Djuari and Maftuhah Rochmanti	491				
Hypertrophic Scars Cause Burn Injuries Assessed by the Vancouver Scar Scale Ardea Ramadhanti Perdanakusuma, Iswinarno Doso Saputro and Diah Mira Indramaya	497				
Description of Body Mass Index Changes in Emergency Patients at the Intensive Observation Room–Emergency Installation Galang Damariski Lusandi, Prananda Surya Airlangga and Ariandi Setiawan	501				
Laboratory Profile of Acute Diarrhea and Chronic Diarrhea in Children Mochammad Nasrulloh, Alpha Fardah Athiyyah and Arifoel Hajat	505				

Effect of Ethanol Extract of Ruellia tuberosa L. Leaves on Total Cholesterol Levels in Hypercholesterolemia Model of Mus Musculus L 512 Nurin Kusuma Dewi, Siti Khaerunnisa and Danti Nur Indriastuti

Combination of Aerobic and Resistance Exercise in Lowering Blood Glucose Levels Compared to
Aerobic or Resistance Exercises in a Male Wistar Rat Model with Diabetes Mellitus517Sahrul Latif, Dwikora Novembri Utomo and Purwo Sri Rejeki517

AUTHOR INDEX

523



The Effect of an Aluminium Foil Shield on Reducing The Strength of Electromagnetic Radiation of Mobile Phones Reaching the Oculi of Adult Male Rats

Dion K. Dharmawan^{1,2}, Viskasari P. Kalanjati³ and Abdurachman³

¹Master in Basic Medical Science Degree Program, Faculty of Medicine, Universitas Airlangga, Jl. Mayjen Prof. Dr. Moestopo 47, Surabaya, Indonesia.

²Department of Anatomy and Histology, Faculty of Medicine, Universitas Jember, Jember, Indonesia. ³Department of Anatomy and Histology, Faculty of Medicine, Universitas Airlangga, Indonesia. dion.fk@unej.ac.id

Keywords:

s: Aluminium Foil, Electromagnetic Radiation, Malondialdehyde, Mobile Phones, Oculi.

Abstract:

Mobile phones produce electromagnetic radiation (EMR) whilst transmitting data. The EMR can generate the oxidative stressors that might affect the oculi of the mobile phone users. Aluminium foil (AF) has been proposed as a shield against EMR because it has the potential to cause absorption loss and reflection loss. This study investigates whether the AF can reduce the mobile phone's EMR as an oxidative stressor to the subjected rat oculi by measuring the malondialdehyde (MDA) levels and comparing these to the controls. Thirty-two adult male rats were divided equally into 4 groups (n=8). Groups K1 and K2 were the control groups with and without AF by respectively, as were study groups in groups P1 and P2. The rats in the study groups were exposed to EMR from a mobile phone with specificity absorption rate 0.84-1.86 W/kg in standby mode and connected to Wi-fi for 4 hours daily for 30 days. The MDA levels of the right oculus were measured using spectrophotometry. Data was analysed by Kruskal-Wallis test (SPSS v.23). The MDA levels in groups III and IV was higher than in groups I and II; it was significantly highest in group III compared to the others with significance level of p < 0.05. Groups I and II had no significant modulation in the MDA levels. This study demonstrated that AF could be a shield against EMR, and that was shown by the lower levels of the MDA in the shielded subjects.

1 INTRODUCTION

Electromagnetic radiation (EMR) has been known to have adverse effects on biological tissue through the formation of free radicals. Cell phones use electromagnetic waves for data transmission purposes (Hamada, Singh and Agarwal, 2011). Today, telecommunication service providers use higher frequencies bandwidth (up to gigahertz) for fast internet data transmission in telecommunication (Kumar, 2013). The higher frequency band usage in electromagnetic waves tends to generate more energy radiation. The energy of electromagnetic waves absorbed by biological tissue can lead to formation of reactive oxygen species (ROS) that can damage lipids, proteins, and DNA (Hamada, Singh and Agarwal, 2011). ROS that bind to lipids in the form of polyunsaturated fatty acids (PUFAs) will

result in residual products, one of which is malondialdehyde (MDA). MDA is often used as an indirect oxidative stress reaction marker because it is the one of end-products of oxidative stress and it has non-toxic properties (Ayala and Muñoz, 2014).

The amount of energy of electromagnetic wave radiation received by biological tissue is called the specific absorption rate (SAR) (Hasan Sallomi, 2012). The eyes (*oculi*) comprise a primary vision sensory organ that has a high electrical conductivity (Gandhi, Lazzi and Furse, 1996). The energy of electromagnetic wave radiation that is received by biological tissue is directly proportional to the electrical conductivity (Sallomi, 2012). In addition, human oculi were irreversible to tissue damage, so they become sensory organs whose high risk of hazard from the radiation of electromagnetic waves (Cejka and Cejkova, 2015).

ISBN: 978-989-758-340-7

K. Dharmawan, D., P. Kalanjati, V. and Abdurachman,

The Effect of an Aluminium Foil Shield on Reducing The Strength of Electromagnetic Radiation of Mobile Phones Reaching the Oculi of Adult Male Rats. In Proceedings of Surabaya International Physiology Seminar (SIPS 2017), pages 67-71

SIPS 2017 - Surabaya International Physiology Seminar

Several previous studies have proved that exposure to electromagnetic wave radiation can lead to thinning of the cornea and corneal epithelium thickness in mice and cataracts on the oculi of dogs and rabbits (Elder, 2003), as well as increased oxidative stress in macular degeneration of the retina (SanGiovanni and Chew, 2005).

Aluminium foil (AF) is a mild, thin and low-cost conductor material that can be considered to be a shield against electromagnetic wave radiation (Pratap *et al.*, 2014). The effectiveness of the shield is determined by the amount of reflection loss, absorption loss, and internal reflection loss proportional to the high electrical conductivity and low magnet permeability (Cheung, 2009). AF has an electrical conductivity of 0.63 S/m and a magnet permeability of 1 H/m (Cheung, 2009). The effectiveness of AF against electromagnetic wave radiation is still not known.

2 METHODS

The type of this study is laboratory experimental research which has been approved by Bioetik Unit and Humanities Faculty of Medicine Universitas Airlangga (No. 167/ EC/ KEPK/ FKUA/ 2017). This research was conducted in July-August 2017 at Animal Laboratory of Medical Faculty of Universitas Airlangga. This study used 32 white rats (Rattus norvegicus) Wistar strains, whose weight was 200-300 grams and aged 2-3 months. A total of 32 rats were divided into 4 groups with each group consisting of 8 rats (n=8). Group I (negative control) was a group of male Wistar rats that were not given exposure to EMR nor shielding AF. Group II (positive control) was a group that was not given exposure to EMR but was given shielding AF. Group III was a group given EMR exposure but not given shielding AF. Group IV was a group given exposure to EMR and given shielding AF. Prior to conducting the study, the 4 groups were acclimatized for 7 days in both the care cage and the exposure cage. Food and drink were given to male Wistar rats ad libitum in equal amounts for each group.

The source of electromagnetic wave radiation was cell phone GSM 2100 (frequency 2100 MHz) (Taiwan) with SAR 0.84-1.86 W/Kg in standby mode and connected to Wi-fi (wireless fidelity). The influence of AF on the electric field and magnetic field of the mobile phone was measured before conducting research using GM 3120-EN-00 Electromagnetic Radiator Tester (Benetech, China). The thickness of the AF coating fold was determined to reduce EMR by half of the initial doses. The duration of daily radiation was 4 hours continuously for 30 days. During the radiation of electromagnetic waves, the rats were placed in a plastic container measuring 20 x 16 x 9 cm, which was covered by a wood-framed fencing wire. A mobile phone was taped to the inner floor of this plastic box container and covered with a plastic bag, which was coated with plastic mica. In group IV, AF was placed under the plastic mica and above the phone to prevent damage to the AF.

After 30 days, the rats were prepared to be harvested. The rats were anesthetized using ketamine. After anesthetization, the right oculi of the rats were removed by surgery and then transferred into the Eppendorf tube. The examination of MDA levels began with the calibration of standard solutions. Fresh eye tissue was homogenized using mortar and stamper with added PBS buffer. Then homogenate was sentrifuged on 3000 rpm for 15 minutes. A supernatant (4 mL) of homogenate was added by 1 mL TCA 15% and 1 mL of 0.37% TBA in 0.25 N HCl. Then, the preparation was heated at 80° C for 15 min. After that, the preparation was cooled for 1 hour. Then the preparations are confused (concentrated) at 3000 rpm for 15 minutes. After that, the supernatant was measured using spectrophotometry at 532 nm wavelength.

The reading of results used UV-VIS U-2810 Spectrophotometer Model: 122-000 No: 1819-011a (Hitachi, Japan). Measurement of MDA level was done twice. The absorbance data was converted to MDA concentration and tested statistically by comparative method using SPSS software version 23.

3 RESULTS

The results of measurements of MDA average levels in groups I, II, III and IV on spectrophotometers with wavelength 532 nm 2 repetitions are shown in table 1 and figure 1.

 Table 1: Descriptive data of mean MDA level examination results.

Groups	Absorbance (OD)	MDA concentration level (ng/mL)
K1	$0,062 \pm 0,015$	$0,111 \pm 0,051$
K2	$0,082 \pm 0,024$	$0,177 \pm 0,078$
P1	$0,148 \pm 0,029*$	$0,395 \pm 0,094*$
P2	$0,085 \pm 0,022$	$0,\!188 \pm 0,\!073$
*1·1 ·	1.	

* highest results

The Effect of an Aluminium Foil Shield on Reducing The Strength of Electromagnetic Radiation of Mobile Phones Reaching the Oculi of Adult Male Rats

(data: mean ± standard deviation)

The result of the normality test using the Shapiro-Wilk test shows that group II has abnormal data distribution (p value < 0,05). The results of the Kruskal-Wallis test and post hoc Mann-Whitney test showed that there were significant differences between group III and other groups (table 2 and table 3).




Figure 1: Bar chart of absorbance and MDA levels.

Table 2: Kruskal-Wallis test results of MDA level in rats' oculi.

Variable	<i>p</i> value	Explanation	
Mean of MDA level	0,000***	Significant	
n value is significant $*n < 0.01$			

p value is significant *p < .001

Table 3: Mann-Whitney test results of MDA levels in rats' oculi between groups.

Groups (I)	Groups (J)	<i>p</i> value of MDA concentrations mean	Explanation
K1	K2	0.058	Not significant
	P1	0.001**	Significant
	P2	0.046*	Significant
K2	K1	0.058	Not significant
	P1	0.003**	Significant
	P2	0.529	Not significant
P1	K 1	0.001**	Significant
	K2	0.003**	Significant
	P2	0.001**	Significant
P2	K1	0.046*	Significant
	K2	0.529	Not significant
	P1	0.001**	Significant

p value is significant *p value < .05; **p value < .01.

4 **DISCUSSION**

The results of this study indicate that the highest MDA levels are present in the group receiving

electromagnetic wave radiation without AF, which is significantly different from that of the other groups. MDA is one of the markers of oxidative stress through the lipid peroxidation process, especially in unsaturated fatty acids (polyunsaturated acids) found in cell membranes (Ayala and Muñoz, 2014). The oculi comprise one of the high-risk organs that interact directly with the EMR produced by the phone especially during the calling mode (Hamada, Singh, and Agarwal, 2011). The oculi have higher electrical conductivity and permittivity than other head organs, increasing the risk of damage caused by EMR exposure (Gandhi, Lazzi, and Furse, 1996). In the oculi, lipid peroxidation has an important role in degenerative oculi disease (age-related macular degeneration, cataracts, glaucoma, diabetic retinopathy) (Njie-Mbye et al., 2013).

Electromagnetic wave radiation triggers an increase in the activity of the mitochondria so that it will form an amount of free radicals or ROS that are more excessive than the antioxidant enzymes formed in the oculi (De Iuliis et al., 2009). This unbalanced increasing of ROS will lead to oxidative stress conditions that result in lipid peroxidation, protein denaturation, and DNA damage (Ayala and Muñoz, 2014). The exposure to cell phone radiation with a frequency of 900 Megahertz (MHz) and SAR of 1.2 W/kg at 4 x10 minutes per day in standby conditions and resting phases for 30 days could lead to oxidative stress on corneal and lens oculi tissue by increasing oxidative stress markers significantly, such as MDA, superoxide dismutase (SOD), glutathione peroxidase (GSH-Px), and catalase (CAT) (Balci, Devrim and Durak, 2007).

Continuous exposure to EMR over long periods of time will lead to changes in the structure and function of the oculi tissue, which can lead to decreased thickness of the anterior corneal epithelial layer and corneal stroma; increased oxidative stress biomarkers in the cornea, lens and retina; and changes in the clarity of the lens (Balci, Devrim and Durak, 2007; Akar *et al.*, 2013; Nita and Grzybowski, 2016).

In addition, the results of this study prove that AF can reduce oxidative stress due to EMR radiation. There is a significant difference between group III with group IV in MDA levels. The shielding effectiveness is determined by its potential to cause absorption loss (α A), and reflection loss (α R) for electric field and magnetic field. The conductivity factor and the electrical permeability and magnetization of an insulating material are directly proportional to the results of reflection losses (α A), and internal

SIPS 2017 - Surabaya International Physiology Seminar

reflection losses (aIR) (Cheung, 2009). AF has good relatively magnetic permeability and electrical conductivity as conductor material, that is, 1 H/m and 0.63 S/m (Cheung, 2009) respectively. The effectiveness of the shield depends on the depth of the skin. At 1 sheet of AF depth, electromagnetic wave radiation will lose about 63% of the energy (Pratap et al., 2014). To increase the effectiveness of the insulation against the magnetic field, AF must be arranged into several layers of depth (Pratap et al., 2014). AF does not effectively weaken magnetic fields (Pratap et al., 2014). This study proves that 1 layer of AF can reduce the electric field more than 1/100 times from the initial value while to reduce the magnetic field by ¹/₂ times from the initial value, it requires 10 layers of AF. It also proves that AF is more effective to insulate an electric field than a magnetic field. Further research is needed to study AF as an insulating material and why it cannot be a magnetic field baffle at microwave frequencies.

5 **CONCLUSIONS**

EMR from cell phones can cause oxidative stress. This process increases lipid peroxidation processes (especially in PUFAs) that can be measured by elevated MDA levels. This study has proven that the groups of rats exposed to EMR without an AF shield had the highest levels of MDA due to lipid peroxidation process compared with other groups. The groups of rats exposed to EMR that used AF as shields had lower MDA levels. In this study, AF has been shown to reduce electromagnetic wave radiation through the potential of reflection loss, absorption loss, and internal reflection loss.

ACKNOWLEDGMENTS

Thank you to all lecturers in The Department of Anatomy and Histology, Faculty of Medicine, Universitas Airlangga, Surabaya, Indonesia, especially to Chairul Anwar, drh., MS., PA. Vet. (K); Dr. Ni Wajan Thirthaningsih dr., MS., PA. (K); and Dr. Joni Susanto, M. Kes for the guidance, encouragement and advice, and also my colleagues Dr. Irmawan Farindra and Dr. Etha Rambung for teamwork given during the study. Thank you to Faculty of Medicine, Universitas Jember, for study permission and assisting in the administration of scholarships.

REFERENCES

- Akar, A. *et al*, 2013. 'Effects of low level electromagnetic field exposure at 2.45 GHz on rat cornea', *International Journal of Radiation Biology*, 89(4), pp. 243–249. doi: 10.3109/09553002.2013.754557.
- Ayala A, Muñoz MF, A. S, 2014. 'Lipid Peroxidation: Production, Metabolism, and Signaling Mechanisms of Malondialdehyde and 4-Hydroxy-2-Nonenal', *Oxidative medicine and cellular longevity*, 2014, p. 360438. doi: http://dx.doi.org/10.1155/2014/360438.
- Balci, M., Devrim, E. and Durak, I, 2007. 'Effects of mobile phones on oxidant/antioxidant balance in cornea and lens of rats', *Current Eye Research*, 32(1), pp. 21–25. doi: 10.1080/02713680601114948.
- Cejka, C. and Cejkova, J., 2015. 'Oxidative stress to the cornea, changes in corneal optical properties, and advances in treatment of corneal oxidative injuries', *Oxidative Medicine and Cellular Longevity*, 2015. doi: 10.1155/2015/591530.
- Elder, J. A., 2003. 'Ocular Effects of Radiofrequency Energy', *Bioelectromagnetics*, 24(SUPPL. 6), pp. 148–161. doi: 10.1002/bem.10117.
- Gandhi, O. P., Lazzi, G. and Furse, C., 1996. 'EM Absorption in the Human Head and Neck for Mobile Telephones', *IEEE Transactions on Microwave Theory and Techniques*, pp. 1884–1897.
- Hamada, A. J., Singh, A. and Agarwal, A., 2011. 'Cell Phones and their Impact on Male Fertility: Fact or Fiction', *The Open Reproductive Science Journal*, 3(216), pp. 125–137. doi: 10.2174/1874255601103010125.
- Hasan Sallomi, A., 2012. 'A Theoretical Approach for SAR Calculation in Human Head Exposed to RF Signals', *Journal of Engineering and Development*, 16(164), pp. 1813–7822.
- De Iuliis, G. N. *et al.*, 2009. 'Mobile phone radiation induces reactive oxygen species production and DNA damage in human spermatozoa in vitro', *PLoS* ONE, 4(7). doi: 10.1371/journal.pone.0006446.
- Kumar, A., 2013. 'Comparision of 3G Wireless Networks and 4G Wireless Networks':, 6(1), pp. 1–8.
- Nita, M. and Grzybowski, A., 2016. 'The Role of the Reactive Oxygen Species and Oxidative Stress in the Pathomechanism of the Age-Related Ocular Diseases and Other Pathologies of the Anterior and Posterior Eye Segments in Adults', *Oxidative Medicine and Cellular Longevity*, 2016. doi: 10.1155/2016/3164734.
- Njie-Mbye, Y. F. *et al.*, 2013. 'Lipid peroxidation: Pathophysiological and pharmacological implications in the eye', *Frontiers in Physiology*, 4 DEC(December), pp. 1–10. doi: 10.3389/fphys.2013.00366.
- SanGiovanni, J. P. and Chew, E. Y., 2005. 'The role of omega-3 long-chain polyunsaturated fatty acids in health and disease of the retina', *Progress in Retinal* and Eye Research, 24(1), pp. 87–138. doi: 10.1016/j.preteyeres.2004.06.002.
- Pratap, S. Khatri, J. Jain, P. dan Banga, D., 2014. 'Electromagnetic Stress – A Danger to Human

Digital Repository Universitas Jember The Effect of an Aluminium Foil Shield on Reducing The Strength of Electromagnetic Radiation of Mobile Phones Reaching the Oculi of

Adult Male Rats

Health', International Journal of Emerging Technologies in Computational and Applied Sciences, 14-832: 305-309.

Cheung, C. S., 2009. 'Shielding Effectiveness of Superalloy, Aluminum, and Mumetal Shielding Tapes'. Sunnyvale, California. The Faculty of California Polytechnic State University at San Luis Obispo.

