ISSN: 2349-6495(P) | 2456-1908(O)

Five New Ways to Prove a Pythagorean **Theorem**

Nurul Laily, Hobri, Dafik

Department of Matehamtics Education, University of Jember, Indonesia

Abstract— Pythagoras is one of the mathematicians who developed the basic theories of mathematics. One of his taunts that are well-known even by primary school students is a Pythagorean Theorem. This theorem states that in a right-angled triangle, the square of the hypotenuse is equal to the sum of each other sides square. There are many proofs which have been developed by a scientist, we have estimated up to 370 proofs of the Pythagorean Theorem. In this paper, we are trying to develop five new proofs of Pythagorean Theorem by using algebraic-geometric proof. The first proof is proven by the trapezoidal shape constructed by five right triangles. The second and third Proofs are proven by using the constructed parallelograms consisting four right triangles and two isosceles trapezoids. The fourth proof is proven by trapezoidal shape constructed of three pieces of a congruent trapezoid, and the fifth proof is proven by using a rectangle constructed by congruent square. Thus, we conclude that the proof of the Pythagorean Theorem can be proven by using the construction of flat trapezoid, parallelogram, square, and rectangular by means of a right-angle triangle.

Keywords—Pythagoras theorem, right-angle riangle, Trapezoid, Square, Rectangle...

INTRODUCTION I.

Pythagorean Theorem becomes an important base in the calculation of the length side of the flat straight sides with the help of right-angled triangles, because the Pythagorean Theorem is a fundamental theorem in mathematics. The Pythagorean Theorem has been introduced to students from elementary school until secondary school. Pythagoras discovery in the field of music and mathematics remains alive today. Pythagorean Theorem is taught in schools and used to calculate the distance a side of a right triangle. Before Pythagoras, there were no proofs or assumptions underlying on right triangle systematic. Pythagoras was the first person who coined that axioms, postulates outlined in advance in developing geometry.

The famous Pythagorean Theorem states that the square of the hypotenuse of a right triangle is equal to the sum of each other sides square. Although the development of the various version of other proofs has been widely known

before Pythagoras, all proof related to the right triangle is still addressed to the Pythagorean Theorem, because he was the first to prove the observation mathematically in a right triangle.

One of the benefits of this theorem is as a tool in the calculation of the natural phenomena. The Pythagorean Theorem was a base of proving Fermat's theorem in 1620: xn + yn = zn, which was firstly proven by Sir Andrew Wiles in 1994. After that, some math calculations in a quite complicated technique were resolved.

The book: The Pythagorean Proposition written by ES Loomis, second edition published since 1940 is a major collection of proofs of Pythagoras theorem. This book has been collected as many as 370 different proofs of Pythagorean Theorem. A proof given by Euclid, as well as a modern mathematician like Legendre, Leibniz and Huygens, also ex-president of the United States (James Garfield) have enriched the collection of that book.

In that book, Loomis classify all evidence into four categories. Most evidence are categorized in algebraic or geometric proof. In algebra, the proof of this theorem is shown by the number of squares of the two legs lengthswhich are equal to the length of the hypotenuse. While the geometrical proof is indicated by the box area developed from two foot square areas that are equal, to that, produced on the hypotenuse. That book consists of 109 algebraic proof and 255 geometric proof geometric. (There are also 4 "quaternionic" evidences and two "dynamic" evidences). Futhermore, the total calculation of all category, the proff is reaching 370. In addition there are five journaled latest evidences, such as the evidence in the category of geometry-trigonometry. Therefor, the total is 375 evidentiary proof.

The spread of Pythagoras Theorm is very fast. So many books and internet portals review this theorem and its proof. Since the days of Pythagoras, many different proofs of the Pythagorean Theoremare published. In the second printed book: "The Pythagorean Proportion" Lomis ES 370 has collected and classified the evidence of this famous theorem.

Proofs of Pythagoras that have been found by researchers are a five-proof algebraic - geometric proof. The first proof is given in a trapezoidal ABGD constructed of five pieces of a right triangle, there are two pairs of right-

Page | 132 www.ijaers.com

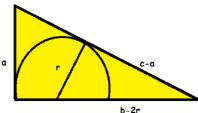
https://dx.doi.org/10.22161/ijaers.4.7.21 ISSN: 2349-6495(P) | 2456-1908(O)

angled triangles congruent with the side of the base a and (ba) to the height of each b and (a + b). Then, the triangle elbow with a base and height c, is a way to apply $a^2 + b^2 =$ c^2 . The second Proof is known in parallelogram ABCD. It is constructed of four right-angled triangle, two of which are congruent triangle with each pedestal is a,c, (ba) and the height b, c, and (b + a). This is a way to apply a^2 + $b^2 = c^2$. The third Proof is in parallelogram AELH which is constructed of two pieces of congruent isosceles trapezoid, each trapezoid constructed by six right-angled triangle, two pairs of which are congruent right-angled triangles with base a and height b, the two others are a right triangle with the base length and height is c. It is a way to apply $a^2 + b^2 = c^2$. The fourth proof is given in trapezoidal of ABIH square which is constructed from ABCD trapezoid and DCIH square. ABCD is made of EHGFsquare with sides c and four congruent right-angled triangles with the pedestal a and high b. Trapezoid DCIH is formed from three pieces of right-angled triangles, two of which is a right triangle with base a and height b, and a right triangle with base and height c. In proving the fifth, rectangle ABDE is constructed of two congruent square, each square constructed of square PQRS with sides (ba) and four right-angled triangle with the base a and b. Itapplies that $a^2 + b^2 = c^2$. The next Pythagorean Theorem comes from the 20th president of US, J.A Garfield in 1876. The area of the trapezoid below can be calculated in two ways, so that the Pythagorean theorem can be proven by trapezoid coincides extension with the three rightangled triangle, then $a^2 + b^2 = c^{2...}$

On the Square ABCD, in which it creates four right-angled triangle with sides *a*, b, and *c*as the hypotenuse and unknown *a*, *b*, as the triangular straightener.

Is it proven that square ABCD equals the number of extensive third-angled triangle and square PQRS, then apply $a^2 + b^2 = c^2$.

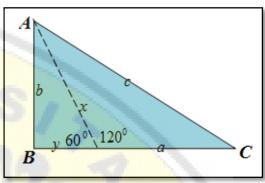
The next theorem was proven by J. Molokach, on May 19, 2015 by writing a half-circle to the right-angled triangle. r is the radius of the semicircle. This is determined by the proportion of (the equality of two triangles).



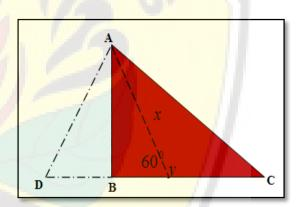
Proof of J. Molokach

To prove the Pythagorean Theorem, it is applied to the intersection of two chords in a circle equation, then apply $a^2 + b^2 = c^2$.

The Evidence of Pythagoras made by Burkard Polster and Marty Ross published in Mathematics Magazine (VOL. 89, No.1, February 2016 pages:47-54). The Pythagoras proof discovery is an evidence of the cosines law with angles of 60⁰ and 120⁰. The evidence depends on the Pythagorean Theorem and the general law of cosines.



Pythagoras Burkard Polster- Matty Ross



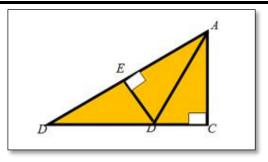
Pythagoras Burkard Polster- Matty Ross

In this case, the evidence refers to the van floor Lamoen discovery derived from the general statement of the Pythagorean Theorem of right isosceles triangle case. Pythagorean Theorem through an angle of 60° and 120° , any right-angled triangle can be divided into one angle of 60° and the other 120° angle. Using the notation in the diagram refers to the results of the Polster and Ross. Pythagorean Theorem through 60° and 120° obtained: $b^2 + a^2 = c^2$.

Proofs of Pythagoras have been published in *the American Mathematical Monthly Magazine*, with an editor record (vol.116 2009, October 2009, p 687) Although this evidence does not appear and known, it is the rediscovery of the evidence, which first appeared printed, and the evidence has been presented by Sang Woo Ryoo, a student of Carlisle High School, Carlisle, PA. Loomis took credit for evidence. Figure AD, angle bisector of the angle A, and DE is perpendicular to AB.

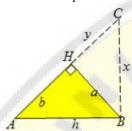
www.ijaers.com Page | 133

https://dx.doi.org/10.22161/ijaers.4.7.21



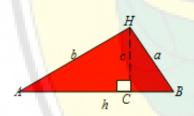
Evidence by Ryoo Sang Woo

the proof leads to (cb) $(c + b) = A^2$ and to the Pythagoras identity. Thus it obtains the equation: $b^2 + c^2 = A^2 \square$.



Loomis evidence to 16

Given HB is perpendicular to the air conditioner to form three right-angled triangles namely: $\triangle ABC$, $\triangle AHB$, and \triangle BCH. So it uses: $b^2 + a^2 = h^2$.



HC is perpendicular to AB. So, to form three right-angled triangle need: ΔACH, ΔBCH, ΔAHB, using the ratio of AC: AH = AH: AB. then it uses; $h^2 = a^2 + b^2$.

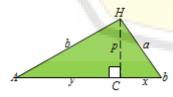
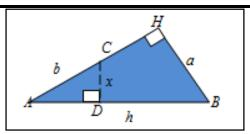


Fig.1: Trapezoid ABDG

By using the ratio: $x^2 + p^2 = x^2 + xy = x (x + y) = a^2$ it applies, $h^2 = a^2 + b^2$



An ABC triangle with the elbows in H uses the comparison:

$$\frac{a}{x} = \frac{b}{h-a}; \frac{b}{h-a} = \frac{h}{b-x};$$

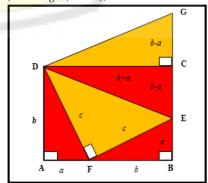
then is obtained: $a^2 + b^2 = h^2$.

There are still many ways that can be served to motivate new verification techniques to prove this Pythagorean Theorem.

II. RESULTS AND DISCUSSION

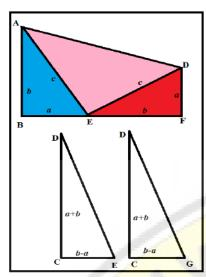
The following will be presented new evidence in the Pythagoras theorem. Proof of the Pythagorean Theorem developed in this article is categorized in the form of evidence algebraic geometry, wherein each is accompanied by a proof of the theorem, evidence and geometry images to get easier in its presentation. There are four new theorems that found new evidences related to the Pythagoras theorem.

Theorem 1: an ABCD trapezoid with a ABDG rectangular and DCG triangle, the ABCD square <mark>constructed by ∆ DAF with right-ang</mark>led at A with a pedestal, height b, and hypotenuse c. Pulled straight line segment from point F to point B with side lengths b, draw a line segment perpendicular to AB, from point B to point E with a side length. Connect the dots from point E to F with side length c, and from point D to point E, so ΔDFE is <mark>a ri</mark>ght tria<mark>ngle. Pull straight lin</mark>e segment from point E to point C with a long ba. Connect the line segment from point D to point C, draw a line segment from point C to point G with the long side (ba), draw a line segment from point D to point G, so that ABGC is a trapezoid with a base (3b-a) and high (b + a), then shows $a^2 + b^2 = c2$.



Page | 134 www.ijaers.com

Proof:



https://dx.doi.org/10.22161/ijaers.4.7.21

Fig.2: Parallelogram ABCD

The rectangle ABCD is composed of four right-angled triangle that is ΔDAF , ΔFBE , ΔDFE , ΔDCE . On board a $\Delta DAF \cong \Delta FBE$ length and height b, ΔDCE have a high pedestal and c, and $\triangle AFD \cong \triangle FBE$ have a side length and height b. Line segment drawn from point C to point to point G sided (b a) and a line segment drawn from point G to point D. As such DCG triangle is a right triangle in C with the length of the base (ba) and high (b + a), then apply $a^2 + b^2 = c^2$.

Trapezoid broad *ABGD* are:

$$= Area \quad \Delta_{1} + Area \quad \Delta_{2} + Area \quad \Delta_{3} + Area \quad \Delta_{4} + Area \quad \Delta_{5}$$

$$\frac{1}{2} \cdot (3b-a) \cdot (b+a)$$

$$= \frac{ab}{2} + \frac{ab}{2} + \frac{c^{2}}{2} + \frac{b^{2} - a^{2}}{2} + \frac{b^{2} - a^{2}}{2}$$

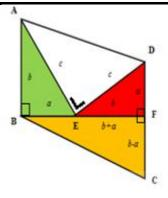
$$= \frac{ab}{2} + \frac{ab}{2} + \frac{c^{2}}{2} + \frac{b^{2} - a^{2}}{2} + \frac{b^{2} - a^{2}}{2}$$

$$= \frac{ab}{2} + \frac{ab}{2} + \frac{c^{2}}{2} + \frac{b^{2} - a^{2}}{2} + \frac{b^{2} - a^{2}}{2}$$

$$= 2ab + c^{2} + 2b^{2} - 2a^{2}$$

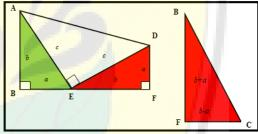
$$= c^{2}$$

Theorem 2: a triangle ABE is a right triangle in B, drawn segment of the straight line from point E to point F with the long side b, drawn the line segment perpendicular to BF, from point F to point D with length a, connect line segment from point A to point D and from point D to point E with a length c, draw a line segment perpendicular to BF with point F to point C of length (ba), connect the line segment from point B to point C, such that ABCD is a parallelogram with base (b + a) and b high, then apply $a^2 + b^2 = c^2$.



Proof:

<mark>a parallel</mark>ogram ABCD consists of trapezoidal ABFD and right-angled triangle BFC. The length of the side AB = b, the DF = a, and high BF = (a + b). Trapezoid ABFD has two pairs of right-angled triangles with the △ABE and **AADF high pedestal a and** b, and a right triangle with sides of length ∆AED high pedestal and is c. Two line segments drawn from point F to point C with side lengths (b a) and from point B to point C on the side BF. $\triangle CFB$ is <mark>such that the right-angled triangle in</mark> F with the high pedestal of a and b, then apply $a^2 + b^2 = c^2$.



The vast of parallelogram ABCD =

Area
$$\Delta_1$$
 + Area Δ_2 + Area Δ_3 + Area Δ_4

$$\frac{1}{2}(a+b)(a+b) + \frac{1}{2}(a+b)(b-a) = \frac{1}{2}ab + \frac{1}{2}c^2 + \frac{1}{2}ab + \frac{1}{2}(b+a)(b-a)$$

$$\frac{a^2 + 2ab + b^2}{2} + \frac{b^2 - a^2}{2} = \frac{ab}{2} + \frac{c^2}{2} + \frac{ab}{2} + \frac{b^2 - a^2}{2}$$

$$\frac{a^2 + 2ab + 2b^2 - a^2}{2} = \frac{c^2 + 2ab + b^2 - a^2}{2}$$

$$a^2 + 2ab + 2b^2 - a^2 = c^2 + 2ab + b^2 - a^2$$

$$a^2 + b^2 = c^2$$

Theorem 3: right triangles ABF and FBC with the base a, height b and hypotenuse c, drawn straight line segments from the point F to the point I with a side length b, drawn the line segment perpendicular to AB, from the point F to point I to the length of the side b. Pull the line segment perpendicular to the IF, from the first point to duck H and from point I to point J with a side length. Line segment drawn from point A to point H and F sides with side length c. Line segment drawn from point H to point A and from point A to point. Connect both isosceles trapezoid ACJH and CELJ to trapezoidal AELH, such

Page | 135 www.ijaers.com

ISSN: 2349-6495(P) | 2456-1908(O)

that trapezoidal ACJH \cong CELJ, then come into force a^2+

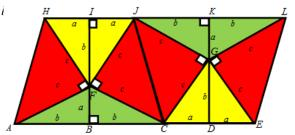


Fig.3: Parallelogram AEHL

Proof:

In a parallelogram AELH constructed from two congruent trapezoids ACJH and CELJ. In trapezoid ACJH consists of three pairs of right-angled triangles are congruent ie $\triangle ABF \cong \triangle CBF$ and $\triangle HIF \cong \triangle JIF$ which has a high pedestal of a and b, and $\triangle AFH \cong \triangle CFJ$ which has a high pedestal and c, such a parallelogram AELH has eight right-angled triangles are congruent with the high pedestal of a and b, and four congruent right-angled triangle with the base and the height is c, then come into force $a^2 + b^2 = c^2$.

Area AELH = $\frac{4 \times \text{Area FHI}}{4 \times \text{Area AFH}} + \frac{4 \times \text{Area}}{4 \times \text{Area}}$

$$2(\frac{1}{2}(2a+2b)(a+b)) = 4\frac{1}{2}ab + 4\frac{1}{2}c^2 + 4\frac{1}{2}ab$$

$$2a^2 + 2ab + 2ab + 2b^2 = 2ab + 2c^2 + 2ab$$

$$2a^2 + 4ab - 4ab + 2b^2 = 2c^2$$

$$2a^2 + 2b^2 \qquad = 2c^2$$

$$a^2 + b^2 = c^2$$

Theorem 4: a trapezoid ABIH constructed of ABCD square and DCIH trapezoid. On the square ABCD constructed from EBJ right triangle with the base a, height b and hypotenuse c, drawn straight line segment from point J to point C to length b and from point E to point A with a side length. Pull the line segment perpendicular to AB from point A to point F with the length b, connect the line segment from point E to point F. Pull the line segment perpendicular to BC from point C to point G with length a and from the point G to point D with a length b. Pull the line segment with a length c from point J to point G and point F to point G, draw a line segment perpendicular to BC, from point D to point H and from point C to point I. Connect the line segment from point H and I to point G, and, I point to point H, such that ABHF \cong HCDE DCIH then come to form a^2 + $b^2 = c^2.$

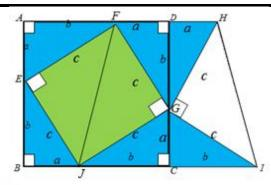


Fig.4: Trapezoid ABIH

Proof:

A square ABCD constructed of four right-angled triangles with a pedestal length and height b, and two right-angled triangles with a base and height c. In the wake square ABCD, drawn a line segment from point D to point H to the base a, and drawn a line segment from point C to point I with a side length b and retractable segment line from point G cut CD at point H and I each had side length c. Line segment drawn from point H to the point I with the length $\sqrt{2}$ c, so that $\Delta EBJ \cong \Delta EAF$ $\cong \triangle EDG \cong \triangle JCG \cong \triangle HDG \cong \triangle ICG$ and △FEH≅ $\Delta FGH \cong \Delta HGI$, then apply $a^2 + b^2 = c^2$.

Area of rectangle ABCD + Area of rectangle CDHI = <mark>6. area triangle Area AEF + 3 Area of t</mark>riangle EFH

 $=6ab+3c^2$

$$(a+b)(a+b) + \frac{1}{2}(a+b)(a+b) = 6 \cdot (\frac{1}{2}ab) + 3 \cdot (\frac{1}{2}c^2)$$
$$\frac{2a^2 + 4ab + 2b^2 + a^2 + 2ab + b^2}{2} = \frac{6ab + 3c^2}{2}$$

$$\frac{2}{2} = \frac{2}{2}$$

$$3a^2 + 6ab + 3b^2 = 6ab + 3c^2$$

$$3a^2 + 3b^2 \qquad = 3c$$

$$a^2 + b^2 = c^2$$

Area ABIH = 6. Area AEF + 3. Area EFH

$$\frac{1}{2}(a+2b)(2a+b)(a+b) = 6.(\frac{1}{2}ab) + 3.(\frac{1}{2}c^2)$$

$$\frac{3a}{2} = \frac{6ab + 3c^2}{2}$$

$$3a^2 + 6ab + 3b^2 = 6ab + 3c^2$$

$$3a^2 + 3b^2 \qquad \qquad = 3c^2$$

$$a^2 + b^2 = c^2$$

Theorem 5: an ABDE rectangle is constructed from two square pieces ABCF and CDEF. Each square constructed of four right-angled triangles are congruent with the base a and height b, and a square PQRS with

Page | 136 www.ijaers.com

sides (b-a), drawn line segment from point F and point C, such that ABDE form a rectangle with a length 2c and width c, then apply $a^2 + b^2 = c^2$.

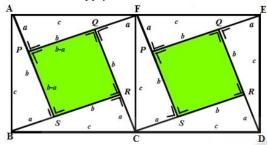


Fig.5: Rectangle ABDE

Proof:

A rectangle a b d e of two square pieces is congruent. ABDC square with sides c. ABDC square have the four right-angled triangles are congruent with the high pedestal of a and b, and square PQRS with sides (b-a). Such that AP = BS = RC = FQ = a, and AS = CQ = FP =BR = b, then apply $a^2 + b^2 = c^2$.

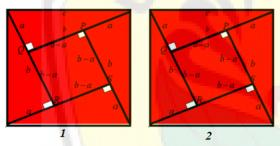


Fig.6: Rectangular ABCD

To prove the Pythagorean theorem above note the following:

Area Rectangle = 2.(4. Area of triangle ARB + Area of rectangle PQRS)

$$p.l = 2\left(4.\frac{1}{2}ab + (b-a)^{2}\right)$$
$$2c.2c = 2\left(2ab + b^{2} - 2ab + a^{2}\right)$$

$$2c^2 = 2.(b^2 + a^2)$$

$$2c^2 = 2a^2 + 2b^2$$

$$c^2 = a^2 + b^2$$

III. **CONCLUSION**

The above discussion has discovered the five new ways of proving Pythagoras Theorem. The fifth way is quite effective in a very famous proving and rewarding theorem. However, the five new evidences above are pretty easyy to be understood by teachers and students in the school.

ACKNOWLEDGEMENTS

We gratefully acknowledge the support from FKIP-University of Jember

REFERENCES

- [1] G Leonardo da Vinci (April 15, 1452 May 2, 1519)
- [2] Loomis, E., S. The Pythagorean Proportion of 1927.
- [3] Maor, E., The Pythagorean Theorem, A 4,000-Year History, Princeton University Press, Princeton, N.J., 2007, p. xii..
- [4] Maor, E., The Pythagorean Theorem, A 4,000-Year History, Princeton University Press, Princeton, N.J., 2007, p. 5.
- [5] Maor, E., The Pythagorean Theorem, A 4,000-YearHistory, Princeton University Press, Princeton, NJ, 2007, p. 17.
- [6] Paulus Gerdes, Zum erwachenden geometrischen Denken, Dresden, Maputo, 1985.
- [7] Wagner, Donald B, 2004.A proof Pythagorean Theorem by LiuHui. [Online].http://donwagner.dk/Pythagoras/Pythagoras .html

Page | 137 www.ijaers.com