

# THE ANALYSIS OF THE VIII A STUDENTS' GRAMMATICAL ERRORS OF USING SIMPLE PRESENT TENSE IN WRITING DESCRIPTIVE PARAGRAPH AT SMPN 2 BONDOWOSO

**THESIS** 

By:

SARAHTUSTA PUTRI IMANIAR NIM. 120210401073

ENGLISH LANGUAGE EDUCATION STUDY PROGRAM

LANGUAGE AND ARTS DEPARTMENT

FACULTY OF TEACHER TRAINING AND EDUCATION

THE UNIVERSITY OF JEMBER

2017



# THE ANALYSIS OF THE VIII A STUDENTS' GRAMMATICAL ERRORS OF USING SIMPLE PRESENT TENSE IN WRITING DESCRIPTIVE PARAGRAPH AT SMPN 2 BONDOWOSO

## **THESIS**

Composed to fulfill one of the requirements to obtain S1 Degree at the English Education Study Program, Language and Arts Department, Faculty of Teacher Training and Education, The University of Jember

By:

SARAHTUSTA PUTRI IMANIAR NIM. 120210401073

ENGLISH LANGUAGE EDUCATION STUDY PROGRAM
LANGUAGE AND ARTS DEPARTMENT
FACULTY OF TEACHER TRAINING AND EDUCATION
THE UNIVERSITY OF JEMBER
2017


# **DEDICATION**

This thesis is honorably dedicated to:

- 1. My beloved parents, Imam Hariyanto and Djuhariyah who never stop to take care of me and pray for me;
- 2. My beloved husband, Gifanda Manandi and my little prince, Fathuragam who always support me;
- 3. My beloved friend, Nur Laila Oktarita, who always motivates and supports me to finish my study.

# **MOTTO**

"Take chances, make mistakes. That's how you grow. Pain nourishes your courage. You have to fail in order to practice being brave."



(Source: www.brainyquote.com)

#### STATEMENT OF AUTHENTICITY

I certify that this thesis is an original and authentic piece of work made by the author herself. All materials incorporated from secondary sources have been fully acknowledged and referenced.

I certify that the content of this thesis is the result of work which has been carried out since the official commencement date of the approved thesis title; this thesis has not been submitted previously, in a whole or in a part, to quality for any other academic award; ethic procedures, and guidelines of the thesis writing from the university and the faculty have been followed.

I am aware of the potential consequences of any breach of the procedures and guidelines, e.g cancelation of academic award.

I hereby grant the University of Jember the right to archive and to reproduce and to communicate to the public my thesis or my project in a whole or in part in the University/ Faculty libraries in all forms of media, now or here after known.

Jember, May 2017
The Writer

Sarahtusta Putri Imaniar 120210401073

## **CONSULTANTS' APPROVAL**

# THE ANALYSIS OF THE VIII A STUDENTS' GRAMMATICAL ERRORS OF USING SIMPLE PRESENT TENSE IN WRITING DESCRIPTIVE PARAGRAPH AT SMPN 2 BONDOWOSO

#### THESIS

Composed to fulfill one of the requirements to obtain S1 Degree at the English Education Study Program, Language and Arts Department, Faculty of Teacher Training and Education, The University of Jember

Name : Sarahtusta Putri Imaniar

**Identification Number**: 120210401073

Level : 2012

Place, Date of Birth : Bondowoso, June 23<sup>rd</sup>, 1994

Department : Language and Arts Education

Program : English Education

Approved By:

Consultant I Consultant II

Drs. Bambang Arya Wija Putra, Ph.D.

NIP. 19601231 1988021 002

<u>Eka Wahjuningsih, S.Pd, M.Pd.</u> NIP. 19700612 199512 2 001

#### APPROVAL OF THE EXAMINATION COMMITTEE

#### **THESIS**

This thesis entitled "The Analysis of the VIII A Students' Grammatical Errors of Using Simple Present Tense in Writing Descriptive Paragraph at SMPN 2 Bondowoso" is approved and received by the examination committee of the Faculty of Teacher Training and Education of Jember University.

Day: Friday

Date : May 19th, 2017

Place: Faculty of Teacher Training and Education, Jember University

**Examination Committee** 

Chairperson, Secretary,

<u>Drs. Bambang Arya Wija Putra, Ph.D.</u> NIP. 19601231 1988021 002 <u>Eka Wahjuningsih, S.Pd, M.Pd.</u> NIP. 19700612 199512 2 001

Members,

Member 1, Member 2,

 Drs. Bambang Suharjito, M.Ed.
 Asih Santihastuti, S.Pd.,M.Pd.

 NIP. 19611025 198902 1 004
 NIP. 19800728 200604 2 002

The Dean,

The Faculty of Teacher Training and Education

Prof. Drs. Dafik, M.Sc., Ph.D. NIP. 19680802 199303 1 004

#### ACKNOWLEDGEMENT

First and foremost, I would like to express my gratitude to Allah SWT, the most Gracious and the most Merciful. Because of his countless blessing, Mercy and Grace, I can accomplish the writing this thesis.

I do realize that this thesis would not be finished without the people to whom I owe the great deal of support, motivation, and suggestion. I would like to express the deepest and sincerest thanks to:

- 1. The Dean of the Faculty of Teacher Training and Education, Jember University;
- 2. The Chairperson of the Language and Arts Department;
- 3. The Chairperson of the English Language Education Study Program;
- 4. The first consultant and my academic advisor, Drs. Bambang Arya Wija Putra, Ph.D., for the guidance and valuable suggestions that led me compile and finish my thesis;
- 5. The second consultant, Eka Wahjuningsih, S.Pd., M.Pd., for the guidance and valuable suggestions;
- 6. The examination committee, especially for examiners, Drs. Bambang Suharjito, M.Ed and Asih Santihastuti, S.Pd., M.Pd., for critics and suggestions;
- 7. The lecturers of English Language and Arts Department for valuable knowledge, guidance, and advices during the years of my study;
- 8. The Headmaster and the English teachers of SMP Negeri 2 Bondowoso for giving me an opportunity, help, and support to conduct this research;
- 9. The VIII A students at SMP Negeri 2 Bondowoso;

Finally, I hope this thesis will be useful and present valuable information to readers. Therefore, any constructive suggestion and criticisms will be respectfully welcomed and appreciated for better further.

Jember, May 10<sup>th</sup>, 2017

#### **SUMMARY**

The Analysis of the VIII A Students' Grammatical Errors of Using Simple Present Tense in Writing Descriptive Paragraph at SMPN 2 Bondowoso. Sarahtusta Putri Imaniar, 120210401073; 2017; English Education Program of Language and Arts Department, the Faculty of Teacher Training and Education, the University of Jember.

The teaching of English in the eighth grade students of Junior High School covers four language skills. From those four skills, writing is an important skill to learn by the students because they will produce the writing by using a new language. However, the students still make many grammatical errors in writing English texts like the errors of using simple present tense in writing descriptive paragraphs. There must be some causes that make students produce errors that need to be known. Errors are usually made by English learners because they do not use English in their daily life and they are still in the process of learning the language. Based on the preliminary study conducted on August 26<sup>th</sup> 2016, it was found that the students make many grammatical errors on the use of simple present tense in writing descriptive paragraphs.

This research deals with grammatical errors analysis. The objectives of the research were to describe the grammatical errors on the use of simple present tense made by the VIII A students at SMPN 2 Bondowoso and to know what causes the errors.

Purposive Sampling was used in this research to select 39 students of VIII A Class as the research respondents from the total number of the 238 population. The consideration of choosing the respondents was because the class has the lowest score in English Writing subject. The average English score of this class is 65. The data were taken from a writing test in which the students had to write a descriptive paragraph based on the topic given that was "My Pet". Besides, interview and documentation were also applied to get the data on the process of teaching and learning of English Writing in the eight grade classes.

From the result of data analysis, it was found that the students made 183 errors which consisted of 86 omission errors, 31 addition errors, 58 misformation errors and 8 misordering errors. From the result, it was found that the most common errors made by the students was omission. The omission errors occured around 47% of the total errors made by the students. Each type of errors has the subtypes of errors. They are: omission (to be, suffix -s/-es to the third singular person's verb, verb, subject), addition (double to be, to be, suffix -s/-es to the verb), misformation (inappropriate form of to be, inappropriate use of singular and plural form, inappropriate use of verb and inappropriate use of subject) and misordering. The most frequent error found in the data analysis was the subtype of omission errors that is omission of suffix -s/-es for the third singular person's verb.

It was also found that the errors were caused by interlanguage errors and intralanguage errors. In interlanguage cause, the students made errors because they still thought of their first language when they produced a writing in another language (English) and because some items in the new language they learned did not exist in their native language. Meanwhile, in term of intralanguage cause, the students had known the system or the rule in the new language but they could not develop it well.

Finally, the writer proposes some suggestions to the English teacher and to future researcher. It is suggested to the English teacher to have more effective strategy/ technique in teaching students to use tenses correctly in their writing like by collecting errors and listing the common errors from students' works. The teacher can show the common errors to students and ask them to make error-correction in order to lead them to review independently and be aware of the same errors which may occur. In so doing, they can overcome their errors in omitting suffix *-s/-es* for the verb of singular person subject. For the future researchers who are interested in discussing the same topic, it is suggested to have a different method of investigation to find the cause of errors by conducting interview to students or by delivering questionnaires to students in order to get in depth data analysis of why actually the students made errors.

# TABLE OF CONTENTS

| TITLE  |  | i    |
|--------|--|------|
|        | ATION  |      |
|        | O  |      |
|        | MENT OF AUTHENTICITY   |      |
| CONSU  | JLTANTS' APPROVAL  | v    |
|        | OVAL OF THE EXAMINATION COMMITTEE                            |      |
|        | OWLEDGEMENT  |      |
|        | ARY  |      |
| TABLE  | E OF CONTENTS  | X    |
| LIST C | OF TABLES  | xiii |
| LIST C | OF APPENDICES  | xiv  |
|        | TER 1. INTRODUCTION  |      |
|        | Background of the Research                                   |      |
|        | Problems of the Research                                     |      |
| 1.3    | Objectives of the Research                                   | 4    |
|        | Significance of the Research                                 |      |
|        | The scope of the Study                                       |      |
| CHAP   | TER 2. REVIEW OF RELATED LITERATURE                          | 6    |
| 2.1    | The Definition of the term Errors And Mistakes               | 6    |
| 2.2    | The Differences between English and Indonesia Language Rules | 7    |
| 2.3    | Types of Errors  | 10   |
|        | 2.3.1 Omission   | 11   |
|        | 2.3.2 Addition   | 12   |
|        | 2.3.3 Misformation   | 14   |
|        | 2.3.4 Misordering  | 16   |
| 2.4    | Errror Analysis  | 17   |
|        | 2.4.1 Error Analysis Defined                                 | 17   |

|    |     | 2.4.2 The Cause of Errors                                  | 18 |
|----|-----|--|----|
|    | 2.5 | Grammatical Errors   | 20 |
|    | 2.6 | Definition of Writing Skill                                | 21 |
|    | 2.7 | Descriptive Paragraph Writing                              | 22 |
|    | 2.8 | Simple Present Tense                                       | 23 |
|    |     | 2.8.1 Definition of Simple Present Tense                   | 23 |
|    |     | 2.8.2 The Form of Simple Present Tense                     | 24 |
|    |     | Previous Studies   | 27 |
| CH |     | TER 3. RESEARCH METHODOLOGY                                |    |
|    | 3.1 | Research Design  | 29 |
|    | 3.2 | Area Determination Method                                  | 30 |
|    | 3.3 | Respondent Determination Method                            | 30 |
|    | 3.4 | Data Collection Method                                     | 31 |
|    |     | 3.4.1 Writing Test   | 31 |
|    |     | 3.4.2 Interview  |    |
|    |     | 3.4.3 Documentation  | 33 |
|    | 3.5 | Data Analysis Method                                       | 33 |
|    | 3.6 | Operational Definitions of Key Terms                       | 34 |
| CH | APT | CER 4. RESULTS OF DATA ANAYSIS AND DISCUSSION              | 36 |
|    | 4.1 | Interview  | 36 |
|    | 4.2 | Documentation  | 36 |
|    | 4.3 | The Result of Writing Test                                 | 37 |
|    | 4.4 | The Analysis of the Students Grammatical Errors            | 37 |
|    |     | 4.4.1 The Types of Grammatical Errors Made by The Students | 37 |
|    |     | 4.4.2 The Analysis of the Cause of Errors                  | 45 |
|    | 4.5 | Discussion   | 49 |
| CH | APT | TER 5. CONCLUSIONS AND SUGGESTIONS                         | 54 |
|    | 5.1 | Conclusions  | 54 |
|    | 5.2 | Suggestions  | 54 |

| REFERENCES | 50 |
|------------|----|
| APPENDICES | 6  |



# LIST OF TABLES

|  | Tables   | Pages |
|--|--|-------|
| Table 4.1  | Table 4.1 The Frequency and Percentage on Each Grammatical |       |
|  | Error Types  |       |
| Table 4.2 The Frequency and Percentage on Each Grammatical |  | 39    |
|  | Errors Subtypes  |       |



# LIST OF APPENDICES

| A. Research Matrix   | 60 |
|--|----|
| B. The Guide of Interview                                  | 62 |
| C. The English Teacher Lesson Plan                         | 64 |
| D. Students' Score on Writing                              | 69 |
| E. A Coding Guide  | 70 |
| F. Writing Test  | 72 |
| G. The Identification and Evaluation of Grammatical Errors | 73 |
| H. The Tabulation of Grammatical Errors                    | 81 |
| I. The Statement Letter for Accomplishing The Research     | 82 |
| J. The Students' Works on Descriptive Paragraph Writing    | 83 |

#### **CHAPTER 1. INTRODUCTION**

This chapter presents some aspects related to the reason of conducting the research. They are background of the research, problems of the research, objectives of the research, significance of the research, and the scope of the study.

# 1.1 Background of the Research

English language teaching in Indonesia especially in junior and senior high school includes four skills namely listening, speaking, reading, and writing. In Kurikulum 2006 or KTSP those English skills become the basic competences of English subject since the main goal of teaching English is that students are able to develop their communicative skills in both written and spoken English. From the four skills, writing is important because it is a way to communicate in written form.

Harmer (2001:79) defines writing as the form of communication which has the goal to convey the writer's feeling through written language. It is an activity of expressing messages, ideas and information in written form. When we are writing, it is not only simply about organizing idea but also making our writing sensible and understandable by using correct structure.

Based on the Curriculum of 2006, the writing lesson in Junior High School includes some genres of text like procedure text, descriptive text, narrative text and recount text. The descriptive text is taught in the odd semester of the eighth grade. Hutchinson (2005:4–10) in her writing guide-book proposes that descriptive writing should use vivid nouns, vivid verbs, and vivid adjectives to draw a vivid image to the readers. It should focus on one subject and give detail information like the appearance and the characteristics to make readers know and understand what the writer says in the writing.

Writing a descriptive text makes the students use various vocabularies and apply the English structure which will improve their writing skill. Cahyono and Widiati (2006:139) state that writing is the most complex skill compared to the other

three ones. As a language skill, writing reinforces grammar, vocabulary, the mechanic and reading as well as the social function as a means of communication.

Unfortunately, writing does not get enough attention in secondary schools. The students are given exercises in writing correct sentence and organizing paragraph. Therefore, it is not easy for Indonesian students to use correct structure or good grammar in English. They still make errors in writing a description like the errors in using simple present tense that is used in descriptive text.

Kroeger (2005:2) describes grammar as the explanation of why language users regard a certain language form is correct while others are incorrect. In other words, it is about how to make the form of the language itself useful and appropriate in communication. Brown (2000:362) states that:

Grammatical competence occupies a prominent position as a major component of communicative competence. **Organizational** competence is an intricate, complex array of rules, some of which govern the sentence (grammar), while others govern how we string sentence together (discourse). Without the structure that organizational constraints impose on our communicative attempts, our language would simply be chaotic.

In grammar, there will be structural properties of word structure, phrase structure, sentence structure and text structure. Thus, using correct structure in writing is needed to make the writing itself readable and understandable.

Errors frequently occur in students' writing because they are in the process of writing in English as the target language. They still lack of knowledge about the target language especially on the structure. Other factor is because they still think of their first language when they are learning or acquiring the new language structures. The condition deals with the concept of Language Transfer as a phenomenon in language learning situation when the learners have to switch their own language into the foreign language (Arabski, 2006:12). It can be said that the learners are unsuccessfully applying the language transfer.

In addition, it is necessary to discuss error analysis in teaching English as a foreign language. English teachers should know error analysis because it becomes a useful key to understand the process of a foreign language acquisition. They should

know how the target language is learnt or acquired and the best strategy that the learners have to employ in order to master the target language. By conducting a systematic study of error, they may improve their teaching method and attempt to find some answers or solutions to solve some problems faced by their students.

Indonesian students are facing difficulty in learning English because they are still strongly affected by their mother tongue rules. Kellerman and Smith (1986:2) state that the learner's native language has constraint role in the second language acquisition. The two language differences will make the acquisition of second language not easy. The condition is termed as shortsighted transfer. The differences between their mother tongue (Indonesian) and English make the students face difficulties on grammar, vocabulary, spelling, and pronunciation. The students often find difficulty in using correct English grammar like arranging words into correct utterances or sentences whereas in communicating with others it is a must to have good vocabulary and correct grammar which will enable people to understand what is being communicated. Therefore, grammar is an important aspect to be mastered in using language.

Based on the preliminary study by interviewing the eighth grade English teacher it was found that the students of the eighth grade have many difficulties in writing. The teacher said that the students did not have enough competence to write. She teacher found errors like the inappropriate use of to infinitive, verb+ing, and be or auxiliary. The most common error is the use of verbs. That is why in writing a paragraph they still make many grammatical errors. The information from the teacher shows that it is difficult for the students to apply the grammatical rules of English.

There were some similar studies conducted previously on the topic of error analysis (Ratnah, 2103; Hidayah, 2013; Ulfa, 2014; Ambawani, 2104). Ratnah in her journal classified the errors in students' translation based on the classification of surface strategy taxonomy, the sources of errors and the causes of errors on the use of four tenses. Meanwhile, Hidayah in her journal entitled *Error Analysis on the Use of Simple Present Tense and Simple Past Tense in Writing Essays Among TESL College* 

*Students*, analyzed the Malaysian college students' writing focusing on the use of simple present tense and simple past tense. Furthermore, Ulfa in 2014 analyzed the grammatical errors made by the students in writing a descriptive text. Finally, Ambawani in 2014 analyzed the grammatical errors on google translation.

The four studies above analyzed grammatical errors. Ratnah's research and Hidayah's research describe the errors on the use of more than one tenses. Meanwhile, Ulfa and Ambawani conducted the study on grammatical errors that did not only focus on the use of tenses but also the other elements of grammar like the use of preposition, articles, to be and pronoun.

It can be seen that none of the previous studies focused on the use of simple present tense only in the form of a paragraph. The researcher wants to have a deeper analysis only on the simple present tense that is applied in the teaching of English text writing in the eighth grade and to find out the causes of errors. That is why the researcher is interested in conducting a research entitled "The Analysis of the VIII A Students' Grammatical Errors of Using Simple Present Tense in Writing Descriptive Paragraph at SMPN 2 Bondowoso."

#### 1.2 Problems of the Research

Based on the background, the research problems are formulated as follows:

- a) what are the types of grammatical errors on the use of simple present tense made by the VIII A students in writing a descriptive paragraph at SMPN 2 Bondowoso?
- b) what are the causes of grammatical errors on the use of simple present tense made by the VIII A students in writing a descriptive paragraph at SMPN 2 Bondowoso?

#### 1.3 Objectives of the Research

In relation to the research problems, the objectives of the study are as follows:

- a) to describe the types of grammatical errors on the use of simple present tense made by the VIII A students in writing a descriptive paragraph at SMPN 2 Bondowoso.
- b) to find out the causes of grammatical errors on the use of simple present tense made by the VIII A students in writing a descriptive paragraph at SMPN 2 Bondowoso.

# 1.4 Significance of the Research

The writer expects that the results of the research are useful input for:

a) English teachers of junior high school The result of this study will be useful for the English teachers in anticipating students' errors in writing by using the pattern of simple present tense and to help the teachers know the causes of errors.

## b) Future Researcher

The research is only focusing on students' grammatical errors on the use of simple present tense in writing descriptive paragraph. The result of this research would be a reference for other researchers that will conduct a research of grammatical error analysis by using different tense, genre or methodology.

#### 1.5 The scope of the Study

In this study, the discussion was limited on the students' errors in using the simple present tense in writing a descriptive paragraph and the cause of errors.

There are three levels of Junior high school students. They are the students of seventh year, the eighth year and the ninth year. The writer selected only the VIII A class students of SMP N 2 Bondowoso in the 2016/2017 academic year and conducted a study on their performance of using simple present tense in witing descriptive paragraph and the cause of errors was discussed based on interlingual and intralingual errors..

#### **CHAPTER 2. REVIEW OF RELATED LITERATURE**

This chapter contains the dicussion of the theories related to the research problems. They are the definition of the term errors and mistakes, the differences between English and Indonesia language rules, types of errors based on surface strategy taxonomy, error analysis, grammatical errors, definition of writing skill, descriptive paragraph, simple present tense and previous studies.

#### 2.1 The Definition of the term Errors And Mistakes

The term "Errors" and "Mistakes" are differently defined. According to Brown (2000:217), mistakes are the unsuccessful or the slip of using language either in native language or second language. It reflects occasional lapses in performance which occur because the learner is unable to perform what he or she knows (Ellis, 1997:17. The example of mistakes is like in the sentence *Its snowing outside* and *The car is great with it's new color*. In the first sentence, "its" is actually the slip of the use of "it's" the short for "it is" so it should be *It's snowing outside*. In the second sentence, the word "it's" in "it's new color" actually refers to the expression of belonging "its". Therefore, the second sentence should be *The car is great with its new color*. From the sentences, it can be seen that there were the slip of using the expression "its" and "it's".

Meanwhile, errors which are commonly made by the second or foreign language learners are defined as the failure of using correct language system which is caused by the low competence of the language users. The sentence "Do you can walk?" reflects the speaker's insufficient knowledge about the English language system. The writer of the sentence wants to express "Dapatkah kamu berjalan?" and he has already known the English words of dapat, kamu, and berjalan so he writes the sentence that way. Unfortunately, the way to ask someone's ability in English is by directly putting the modal "can" in the beginning of the sentence and followed by

the subject and the verb. So, the correct sentence should be "Can you walk?". Here, the writer's knowledge is not sufficient enough to write in English.

Dulay et al.(1982:138) note errors as the the deviation of certain language system both in conversation and composition which happen mostly in a language learning. It is also said that learners' errors are the phenomena when the learners use the systematic language which is not correct yet.

In conclusion, errors are the deviation of certain language system made by the language learners who do not have enough language competency or knowledge. On the contrary, mistakes are the "slip" or imperfection of language system use that can be made by either native language or second language users. Thus, mistakes are not caused by the deficiency of language competency.

# 2.2 The Differences between English and Indonesia Language Rules

It is already known that every language has its typical language system. Robins (2015) states that different communication systems conform different languages. Therefore, English and Indonesian have differences on their systems especially in grammar. One simple example of Indonesian-English differences is that in English the verb changes according to tenses. When the verb is used to express present activities the infinitive verb is used, e.g *I work everyday*. However, when the verb is used to tell about past activity, verb 2 is used, e.g *I worked yesterday*.

The differences between Indonesian and English on the aspect of grammar vary. The following differences are related to Contrastive Analysis .

#### 1. Noun Phrase

Sneddon (1996:129) notes that nouns have a role as the heads of great variety of various phrase structure. The modifiers of nouns can be demonstrative, quantifiers, and adjective. The formation of Noun Phrase in Indonesian is in contrast to English. Indonesian noun phrase puts the noun before the modifier. In contrast, in English, the modifier comes first and is followed by the noun.

| Indonesian |            | En         | glish     |
|------------|------------|------------|-----------|
| Head word  | Modifier N | Modifier N | Head word |
| Pensil     | saya       | My         | pencil    |
| Bunga      | cantik     | Beautiful  | flower    |
| Anjing     | besar      | Big        | dog       |

#### 2. Personal Pronoun

In Indonesian personal pronoun is known as "kata ganti orang". According to Sneddon (1996:160) personal pronouns draw the social relations between the people. It represents the personal role in a language form like in sentence. There will be personal pronoun and possesive pronoun as well as the as a subject and as an object. A personal pronoun becomes a subject when it is used to replace a common or proper noun as a subject of a sentence like "I like apples" in which I as the subject. As an object, personal pronoun is affected by the action taken by the subject in a sentence, for example the use of object pronoun me in "My father really loves me." Meanwhile, possesive pronouns which demonstrate ownership or possession like mine, yours, hers, his, ours and theirs can also function as subject like in "You and I have books. Mine is blue." As an object, a possesive pronoun is like in sentence "My teacher asks the classs to make a painting, fortunately she likes mine."

Aghna (2012) states that in Indonesian the structure of personal pronoun and possesive pronoun are not different. In English, personal pronoun and possesive pronoun are different. Indonesian still uses the word "saya" for both personal pronoun and possesive pronoun. Meanwhile, English uses "I" as the personal pronoun and "Mine" to express the possesive pronoun.

| Indonesian                 | English                                     |
|----------------------------|---|
| Saya mahasiswa             | I am a student (personal pronoun)           |
| Buku itu milik <u>saya</u> | The book is <u>mine</u> (possesive pronoun) |

Moreover, Bennu (2013) in his research finds that the personal pronoun of English and Indonesia are different. The differences he finds are as follows:

1) The first singular person pronouns in Indonesia are "saya, aku, ku" can be used as a subject and as an object. In English, the subject of the first singular person is "I" and the objective case is "me".

| Indonesian     |              | English             |
|----------------|--------------|---------------------|
| Saya suka apel | I like apple | ("I" as a subject)  |
| Dia suka saya  | He likes me  | ("me" as an object) |

2) The first person plural in Indonesia termed as "kita" or "kami" is used as a subject as well as an object. English uses "we" to present the first person plural as subject and "us" as an object.

| Indonesian                 | English                                    |
|----------------------------|--|
| Kami orang Indonesia       | We are Indonesian ("We" as a subject)      |
| Ayah memberi kita semangat | Father gives us spirit ("us" as an object) |

3) The term "dia, ia, or beliau" in Indonesian represent the singular third person for both masculine and feminine in the position of a subject as well as an object in a sentence. On the contrary, English has different pronouns of the third person singular according to gender. For males it uses "he" and for females it uses "she". Each of the pronoun has different form in subjective and objective case.

| Indonesian                 | English   |
|----------------------------|---|
| <u>Dia</u> seorang guru    | She is a teacher ("She" as a subject)           |
| Mawar itu untuk <u>nya</u> | The rose is for <u>her</u> ("her" as an object) |

## 3. The Idea of Plural

Plurals are the expression of more than one. Indonesian represents plurality in reduplication of the word of the noun but English has the patterns of adding suffix "-s" or "-es" to the last alphabet of the noun. The other pattern of English plural is irregular plural like the noun "ox" is pluralized into "oxen" and the noun "knife" is pluralized into "knives"

| Indonesian                           | English                            |
|--------------------------------------|------------------------------------|
| Buku dipenuhi kata – kata            | A book is full of words (adding s) |
| Ibu mempunyai pisau – pisau di dapur | Mother has knives in the kitchen   |
|                                      | (irregular plural)                 |

## 2.3 Types of Errors

Some kinds of taxonomies are commonly used in analyzing errors. Dulay et al. (1982:146-189) proposed the four taxonomies to classify errors, examine errors or analyze errors descriptively. The first taxonomy is error type based on Linguistic Category which classifies errors based on either or both language component and the particular linguistic constituent the errors affects. The second error is based on Surface Strategy Taxonomy which concerns the identification of cognitive process that underlies the learners' reconstruction of the new language. The third is based on Comparative Taxonomy which compares the structure of the second language errors and certain other types of constructions, and the fourth error is based on Communicative Effect Taxonomy which deals with errors from how the errors affect the language listeners or readers.

The errors in this study will be analyzed based on Surface Strategy Taxonomy. It identifies the errors dealing with how the learners acquire new language cognitively and produce something with the new language.

Dulay et al. (1982:150) mentioned that surface strategy taxonomy focuses on the ways of altering the surface language structure. The students' errors in using simple present tense can be appropriately classified using the types of errors based on surface strategy taxonomy rather than the other three types of taxonomies because the errors reflect the students' imperfection in learning English grammar and constructing a text with the correct grammar. It can determine how far the learners' ability is in mastering English grammar. The second or foreign language users like Indonesian students, sometimes, make errors in the categories of addition, omission, misformation, and misordering.

#### 2.3.1 Omission

According to Dulay et al. (1982:154) the errors of omission occur when an item that must exist in a good utterance is absent. In this case, the learners do not include an item needed like a morpheme or a word in a sentence. For example grammatical morphemes *is, am, are, the, and of* which has minor roles in conforming sentence meaning. Moreover, the omission of words such as article, to be, noun or verb will cause the failure of constructing a good utterance. For examples:

- We students
- I am reading book

The two above sentences have omission errors. In the first sentence, the to be "are" does not exist between the subject and the adjective. The omission error on the second sentence is the omission of the article "a" before the noun "book". The correction of the errors are "We are students" and "I am reading a book".

Meanwhile, the errors of omission analyzed in this study are:

#### 1. Omission of Be

In this kind of errors, the sentences do not have "to be" (is, am, are) in the nominal sentences. For example "The kitten's name Penny." The sentence is incorrect because there is no to be "is" after the subject. So, the sentence should be "The kitten's name is Penny."

#### 2. Omission of Suffix -s/-es of the verb for third singular person verb

In this error, the presence of the suffix -s/-es from the verb of the third singular person is omitted, for example "My rabbit sleep." The sentence is incorrect because Azar (2002:84) stated that "a final -s/ es is added to a simple present tense verb if a singular noun or third singular pronoun". Therefore, the verb needs to be added by -s/-es/-ies. So, the correction is "My rabbit sleeps."

### 3. Omission of Verb

In this case, the students' sentences does not have any verb. The order of words in a sentence is basically the subject comes first followed by verb and the object comes after the verb (Kroeger, 2005:56). For example "Penny usually to bath." This sentence is incorrect because there is no verb after the subject. So, the correct sentence should be "Penny usually takes a bath."

## 4. Omission of Noun/ Subject

In this type of error, the subject in the sentence is absent, for example "When I get home, *usually play with Penny*." It can be seen that in the italized clause there was no subject which expresses who does the action and what the sentence talks about (Kroeger, 2005:55). Therefore, the unexistence of subject makes the sentence incomplete and it does not make sense. The correct sentence is "When I get home, *I usually play with Penny*."

#### 2.3.2 Addition

Dulay et al. (1982:156) defined addition errors as the existence of unnecessary item in a well-performed sentence or utterance. The learners make errors on this category when they add an item which is not needed in the utterance. Addition errors are classified into double marking, regularization and simple addition.

## a. Double marking

Most of addition errors are the unsuccessful effort of erasing unnecessary items in some linguistic construction but being needed in some other linguistic construction. For example:

- The rabbit does not jumps (incorrect)
- The rabbit does not jump (correct)

There is a double marker "does" and "jumps" in the first sentence so that it is incorrect. The sentence uses simple present tense in which the negative sentence is marked by the auxiliary "does". If the auxiliary "will" occurs, the verb "jumps" will turn into the infinitive one "jump". The learners are commonly making this double marking.

## b. Regularization

In addition errors, a regularization may occur. Main verb and nouns are usually used as typical rule but in English linguistic class, there are some rule exceptions dealing with grammar which is called as irregular form. For example:

- He eated a bar of chocolate (incorrect)
- He ate a bar of chocolate (correct)

The first sentence is judged as an incorrect sentence because the learners generalize the irregular verb like the regular verb which in English system is characterized by adding –ed at the end of the word when the verbs are changed into V2 and V3. Meanwhile, the irregular verb does not have typical rule in changing the verb.

## c. Simple addition

A simple addition is one other addition error besides double marking. There is no definite characteristic of simple addition error. It is only defined as the use of an unnecessary item which should not be there in a correct utterance. For example:

- An elephants walks (incorrect)
- An elephant walks (correct)

The morpheme "-s" in the subject "elephant" makes the first sentence incorrect. The article "an" and the verbs "walks" indicate that the subject must be singular so that the subject "elephant" does not need any morpheme "-s".

Addition errors analyzed in this study are:

## 1. Addition of To Be (before and after verb)

It occurs when students add unnecessary "to be" in their sentences. It appears after the subject before the verb. For example "I am like my cat." In the structure of positive sentence of simple present tense, it is not necessary to add "to be" before the verb. The sentence will be ambiguous because in Indonesian the sentence means aku seperti hewan kucingku instead of what the students mean by aku suka kucingku. So, the sentence should be "I like my cat."

#### 2. Double To Be

The use of double "to be" in sentences make the sentence incorrect. For example "Its *is* name is Hippo." The "to be" *is* after the subject is unnecessarry so the correct sentence is "Its name is Hippo."

#### 3. Addition of Suffix -s/-es of the Verb

It happens when the students add suffix -s/-es to the verb of first singular person, for example "I *gives* Hippo meat." Murphy (1994:4) gave the example of simple present tense like "I/you/they/we drive/work." And "He/she/it drives/works." It can be seen that the verb for the first singular person does not need suffix -s/-es. Therefore, the sentence should be "I *give* Hippo meat."

#### 2.3.3 Misformation

Errors of misformation are described by Dulay et al. (1982:158) as the incorrect use of morpheme or structure. For examples:

- I live in front of an dormitory
- She likes this flowers

The occurence of misformation errors are seen in those two sentences. In the first sentence, the article should be "a" because the word dormitory that comes after

the article has consonant sound. The second sentence has misformation error because of the use of wrong morpheme. The morpheme "this" is used instead of "these" in expressing plural marker.

Misformation also occurs in the regularization. Main verb and nouns are usually used as typical rule. In English linguistic class, there are some rule exceptions dealing with grammar which is called as irregular form. For example the verb "hit" has the same form as "hit" in past form and "hit" in past participle form instead of being changed into "hitted". The same case occurs in the plural form of "knife" that is "knives" rather than "knifes". The learners overgeneralize the grammatical rule so that they make such kinds of errors.

The subtypes of misformation erros are:

# 1. Inappropriate use of To Be.

The error happens when "be" according to singular and plural subjects are used inappropriately. For example "My cats is funny." Murphy (1994:156) stated that plural nouns take plural verb of be. It means that when plural nouns occur in simple present tense, the appropriate be is "are".

From the sentence, it can be seen that the students inappropriately use the singular and plural forms. The sentence represents plural form "cats" but the "to be" used "is" is inappropriate because the tobe for plural noun is "are".

## 2. Inappropriate use of Singular and Plural Form.

The incorrect form of singular and plural form may occur. For example "Its ear are long." The sentence shows the inappropriate plural form of "ear" because the ears are always a couple. So, it is necessary to add suffix -s after the noun. Therefore, the correct one is "Its ears are long."

#### 3. Inappropriate use of Verb

The error happens when the choice of verbs are inappropriately used in sentences, for example "I usually *ready* carrot for my rabbit."

In the sentence, the verb used is incorrect because the word *ready* is not a verb. Therefore, the sentence should be "I usually *prepare* carrot for my rabbit."

# 4. Inappropriate form of Modal Auxiliary.

The error happens when the auxiliary verbs of simple present tense *do* and *does* are used inappropriately. Like in the sentence "Hippo *do* not like fish." The sentence is incorrect because the auxiliary verb for third singular person subject is *does*. Therefore, the correct sentence is "Hippo *does* not like fish."

# 5. Inappropriate use of Subject

Kroeger (2005:45) said that the subject in a sentence can be a pronoun, proper names and noun phrases. The error occurs when there is an inappropriate use of subject which makes the sentence incorrect.

### For examples:

- *It* fur is soft.
- When *him* is angry, he will bark.

The phrase "it fur" in the first sentence made the sentence incorrect because the phrase should represent a noun belongs to someone. So, the word "it" should be changed into the form of possesive adjective "its". Meanwhile, in the second sentence, the object pronoun "him" was incorrect because it should represent the position of the third singular person as a subject. Therefore, the correct sentences are:

- *Its* fur is soft.
- When *he* is angry, he will bark.

# 2.3.4 Misordering

Misordering errors typically occur when a morpheme or group of morpheme in a sentence is placed inccorectly (Dulay et al, 1982:162). It can be defined as the learners' inappropriate placement of the items in a sentence. Misordering occurs when the learners make direct translation of their native language into the target language. For examples:

- They are students dilligent
- What you are watching?

In the noun phrase of the first sentence, the learners put the words in inappropriate order. It is written "students dilligent" instead of "dilligent students". In Indonesian noun phrase, the modifier should come after the head noun while in English the modifier comes before the head noun. The first sentence should be "They are dilligent students". So, in Indonesian that sentence is bias. In the second sentence, the misordering error happens when be "are" is placed after the subject "you". In a correct interogative sentence, the "to be" or in this case "are" should be placed before subject. The correction of the second sentence must be "What are you watching?".

## 2.4 Errror Analysis

# 2.4.1 Error Analysis Defined

According to Ellis (1997:17), errors reflect gaps in a learners' knowledge; they occur because the learner does not know the correct one. Indonesian students as EFL learners still make errors in using English grammar because their competence in mastering English language is still insufficient. It is a sign that students have not yet mastered the rules of the language being learned. To cope with this problem, one of the strategies widely used by linguist is error analysis. Ellis (1997:15-19) also proposed the step of analysing errors as the process of identifying errors, describing errors, explaining errors and evaluating errors.

Brown (2000:166) says that error analysis is the study of students' error which can be observed, analyzed, and classified to reveal something of the system operating within the learners. According to Richard (1974:172), error analysis is the study and analysis of the errors made by non-native language learners. It has important role in a second language acquisition in general to examine second language and foreign language in particular. Meanwhile, Aqsa (2015) investigated the importance of analysing errors. He found out that error analysis serves as a linguistics analysis

providing a deep insight in language learning or acquisition. The result of the analysis will also provide suggestions of appropriate solutions like better teaching techniques to solve learning problems revealed from the analysis.

From the definition above, it can be concluded that error analysis is a methodology of investigating learners' competence in acquiring a second language or a foreign language. It describes learners' interlanguage and can be used to identify the possible mistakes or errors they make.

#### 2.4.2 The Cause of Errors

Errors arise from several possible general sources, namely interlingual errors of interference from the native language, intralingual errors within the target language, the sociolinguistic context of communication, psycholinguistic and cognitive strategies, and no doubt countless affective variables (Brown, 2000: 218).

# **2.4.2.1 Interlanguage Errors**

According to Brown (2000:224), interlingual errors are caused by the interference of the mother tongue because the learners' mother tongue is the system they know. It deals with contrastive analysis hypothesis that aims at describing the differences and similarities between the two languages with a view to predicting possible learning problems. Thus, this source of errors come from the differences between the mother tongue (Indonesian) and English language system in which the mother tongue interferes the target language acquisition.

## 2.4.2.2 Intralanguage Errors

The second sources of errors is intralaguage (intralingual) errors. Brown (2000:224) identified the intralingual source of errors as the second step of language learning after the interference (interlanguage), in which learners begin to generalize the language system within the target language itself. There is no interference from mother tongue towards the target language on this source of errors. According to

Richard (1974:6), these types of errors are direct results of the learners' attempt to create language system they are learning. The interlanguage errors are caused by:

- 1. Overgeneralization, it draws a general conclusion in this case language structures from the previous form of language structures.
- 2. Ignorance of rule restrictions, it is caused by learners' inadequate knowledge of language pattern.
- 3. Incomplete application of rules, the learners fail to apply correct English spelling pattern to different words.
- 4. False concept hypothesized, it occurs when the learners borrow an element from one part of English pronunciation and put it into another.

# 2.4.2.3 Sociolinguistic Context of Communication

"The sociolinguistic context of natural, untutored language acquisition can give rise a certain dialect acquisition that may itself be a source of error" (Brown, 2000:227). The sociolinguistic context of learning covers the classroom situation like the teacher, texbooks and the materials given which probably becomes the cause of errors.

The teacher might mislead an expalanation that is not confirmed by the students so that they make errors. Other causes are misunderstanding of some materials in textbook or because of a memorization of some language structures that the students contextualize them improperly. Those phenomena occur in classroom context naturally and tend to be the cause of the inappropriate implications of language form.

#### 2.4.2.4. Psycolinguistic and Cognitive Strategy

This error comes from the unsuccessfully used learning styles. The learners may have their own strategies to make good production of new language. The example is when a learner said "Let us work for well done of our country." The use of phrase well done instead of welfare makes the sentence strange (Brown, 2000:227).

Based on the explanation above, there are four sources of errors. However, the errors used in analysing the data in this study are only limited on interlanguage and intralanguage errors.

The classification of the types of errors applied in this research is as stated by Dulay et al. (1982:150) that the Surface Strategy Taxonomy focused on how the surface structure of a language is produced. The learners in producting new language may make errors of omission, addition, misformation and misordering. The taxonomy helps the researcher to identify the cognitive process behind the learners' new language production on the surface structure. This research only focused on the four kinds of errors on the surface language structure and did not investigate how the sociocultural context, psycological and learning strategies affect the learners in making errors. Therefore, the errors found in this research were analyzed based on the interlanguage and intralanguage errors.

#### 2.5 Grammatical Errors

Thornbury (2006:92) states that within the context of foreign learning and teaching, grammar is described as a systematic way, the rules that govern how words are combined and sequenced in order to form a sentence. This means that English learners are supposed to be able to analyze any sentence using rules and principles of the available grammar.

Brown (2000:362) argues that grammar competence is a major component of communication because it is needed when we are speaking or writing. Whereas, tenses are considered to be the most difficult skill to learn for the Indonesian students. They have to combine some parts of grammar, like subject, verbs, auxiliary verbs, articles, objects, adjectives, and adverbs in English language structure. Thus, by applying good grammatical structure, the content of the writing will be easily understood and the messages, ideas, or information will be delivered properly and more meaningful.

Leacock et al (2010:1) notes that written grammatical errors are categorized as the errors in grammar, usage, or mechanics and sometimes spelling errors. They also define grammar as a system of words and sentences assembly in conveying meaning. It means that grammatical errors are deviation of language rules which causes an utterance not well-formed.

Grammar is the complex rules of morphology and syntax. So, grammatical error in students' writing includes syntactical error and morphological error. In this research, the grammatical errors were investigated from the surface strategy taxonomy which includes omission, addition, misformation, and misordering. In this research, the researcher analyzed the errors on the use of simple present tense in descriptive paragraph. Thus, the grammatical errors investigated in this research are Omission of "to be", Omission of verb, Omission of Subject, Inappropriate form of "to be", Double "to be", Inappropriate use of singular and plural form, Addition of "to be" (before and after verb), Omission of suffix "–s/-es", Addition of suffix "–s/-es", Inappropriate use of verb, Inappropriate use of subject and Inappropriate form of modal auxiliary.

## 2.6 Definition of Writing Skill

Nation (2009:113) notes that when students learn to write with other skills of listening, speaking and reading they are involved in meaning-focused use, language-focused learning, and fluency development. It aims at making them perform English in daily lives. The examples of activities of writing are filling in forms, making lists, writing friendly letters and business letters, note-taking and academic writing. It refers to the goal of writing skill that the students can communicate using English in written form.

Meyers (2005:2) states that writing is a way to produce language naturally when we speak. It is like speaking to others on paper or on computer screen. In doing so, we have to discover and organize ideas and put them together on a paper.

Boardman (2002:11) notes that writing is really a form of thinking using the written words in which the writer has to think and organize the idea continuously.

From the definitions above, it is concluded that writing is a way of how people deliver and organize their ideas or thoughts from their mind through written language.

### 2.7 Descriptive Paragraph Writing

Chakravarty (2004:232-235) stated that a paragraph is the collection of sentences that is talking about a topic. The main topic and the following sentences should be a unity. It means that the following sentences relate and contribute something to the main topic. Wishon and Burks (1980:379) stated that descriptive writing reproduces how the things look, smell, taste, feel or sound; it may also express moods, like happiness, loneliness, or fear. Hutchinson (2005:4–10) in her writing guide book proposes that descriptive writing should use vivid nouns, vivid verbs, and vivid adjectives to draw a vivid image to the readers. It means that when we describe a particular thing we have to include how the thing is seen, tasted, felt and smelled to give clear image on reader's mind.

Langan (2008:455) defines description as a way to word out a picture. The writer must observe and record the spesific details to awake the reader's senses to create vivid and real picture of the word. It means that the writer changes the picture or thing being described into detail sentences in order to make readers know what is being described.

In writing a descriptive paragraph, the writer should focus on one subject and give detail information to make readers know and understand what the writer writes in the writing. According to Wardiman et al (2008:16), the generic structure of descriptive are identification as the topic sentence that introduces the character and the description that contains some supporting details describing the character. Descriptive also has the language features of the use of simple present tense and adjectives.

The example of descriptive paragraph:

### I Have a Cat

Spot is a regular house cat. He is an adorable cat. He has orange fur with white and black spots. I like to cuddle him because his fur feels soft. Every morning I give Spot milk. Spot does not like rice, so I give him cat food. Spot is an active animal. He likes to run around the house. He likes to chase everyone in my house. When he feels tired or sleepy, Spot usually sleeps on the sofa in the living room or sometimes under the table.

(Taken from: English in focus for grade VIII)

From the paragraph above, it can be seen that the first and the second sentence are the identification. They introduce the character to be described. The third sentence up to the last sentence are the description. Those sentences describe the character. The paragraph also shows the use of simple present tense and adjectives. The use of simple present tense in the paragraph are "Spot *is* a regular house cat", "he *has* orange fur with white and black spots", "Spot *does* not like rice, so I give him cat food". The use of adjectives in the paragraph are "Spot is a *regular* house cat", "He is an *adorable* cat", "Spot is an *active* animal".

### 2.8 Simple Present Tense

Simple present tense is one of English tenses used in some genres of text such as descriptive text and report text. The following subchapters will discuss further about simple present tense namely the definition of simple present tense, and the form of simple present tense.

### 2.8.1 Definition of Simple Present Tense

Tense is a systematic structure to describe different forms of verbs showing the time of action. Simple present tense is formed by using the simple form of the verb infinitive without 'to'. When we have the third person singular subject, an —es or —s ending is added (Cook and Sutter, 1983:49). Furthermore, Murphy (1994:4) states that simple present tense is used to talk about things in general, something happens repeatedly all the time or functions as general truth. The simple present says that

something was true in the past, is true in the present, and will be true in the future. It expresses general statements of fact and timeless truths, Azar (2002:13) like "It snows in Alaska". It is also stated that simple present tense expresses habitual activity like "I wake up at 7.00 every morning". The simple present tense is also used to express non-action states or condition. It may indicate an action that exists right now or at the moment of speaking. So, simple present tense is used to express the general truths, statements of fact, habitual activities, a condition and the action occurring when it is spoken.

### 2.8.2 The Form of Simple Present Tense

There are two kinds of the form of simple present tense. They are the present tense of "be" and the present tense of verb that will be explained below.

### 1) Present Tense of "Be"

Present tense form of 'be' is *am*, *are*, or *is* and is written after the subject of the sentence. It is used to express the following situations:

- (a) Profession, trade, occupation
  - Mr. Hyun is a Professor.
- (b) Nationality
  - Mr. Raavi is an Indian.
- (c) Size and shape
  - Mr. Allen is tall.
- (d) Age
  - Ali is twenty-four.
- (e) Characteristic
  - Mr.Allen is handsome.
- (f) Condition
  - Joe is sick.
- (g) Place

The kids are in my house.

### (h) Color

This book is yellow.

### Positive Form

Subject + Tobe (is, am, are) + object/complement
For examples:

I am a singer
subject + tobe + complement

 $\underline{\underline{You}}$   $\underline{\underline{are}}$   $\underline{\underline{students}}$   $\underline{subject} + tobe + complement$   $\underline{\underline{Andi}} \quad \underline{\underline{is}} \quad \underline{\underline{sick}}.$   $\underline{\underline{subject}} + tobe + complement$ 

### Negative Form

Subject + Tobe (is, am, are) + not + object/complement

For examples:  $\underline{I}$  am not a singer subject + tobe + not + complement

You are not students subject + tobe + not + complement

Andi is not sick. subject + tobe + not + complement

### - Interogative Form

Tobe (is, am, are) + Subject + object/complement?

For examples:  $\underline{Am}$   $\underline{I}$   $\underline{a \text{ singer}}$ ? tobe + subject + complement

<u>Are you students</u>? tobe + subject + complement

<u>Is</u> <u>Andi</u> <u>sick</u>? tobe + subject + complement

### 2) Present Tense of Verb

The present tense of verb is formed by having simple form of a verb for the first person and the third person plural subject. For the third person singular subject the verb ends in s, or es. Simple present can be divided into positive,

negative, interrogative, and negative interrogative. The adverbs of frequency or adverbial phrases that are often used in simple present tense are "always, often, usually, everyday, sometime, never, occasionally, seldom, twice a week", etc.

#### Positive Form

I, We, You, They + Verb + Object/complement

He, She, It, Singular name of people, Noun + Verb + s/es + Object/complement

For examples:  $\underline{I}$  <u>have</u> <u>much money.</u>  $\underline{She}$  <u>looks</u> <u>beautiful.</u>  $\underline{subject}$  +  $\underline{verb}$  +  $\underline{complement}$ 

### Negative Form

To make the negative sentence in the simple present tense, we put <u>do</u> <u>not</u> or <u>does not</u> after the subject. The pattern is:

I, We, You, They + Do not + Verb + Object

He, She, It, Singular name of people, Noun + Does not +Verb + Object

### Interogative Form

To make the interrogative sentence or yes/no question in simple present tense, we put *do* or *does* before the subject. The pattern is:

Do + I, We, You, They + Verb + Object?

Does + He, She, It, Singular name of people, Noun + Verb + object?

For examples:  $\underline{Do}$   $\underline{I}$   $\underline{have}$   $\underline{much\ money}$ ?  $\underline{Do} + subject + verb + object$ 

<u>Does</u> <u>she</u> <u>look</u> <u>beautiful</u>? Does + subject + verb + complement

### Negative Interogative Form

To make the negative interrogative question in simple present tense, we put *do* or *does* before the subject. The pattern is:

Do not + I, We, You, They + Verb + object/complement?

Does not + He, She, It, a name of people, Noun + Verb + object/complement? Or

Do + I, We, You, They + Not + Verb + object/complement?

Does + He, She, It, a name of people, Noun + Not + Verb + object/complement?

For examples: much money? have do not + subject + verb + object have much money? Do do + subject + not + verb + objectDoes not she look beautiful? does not + subject + verb + complement Does she look beautiful? not does + subject + not + verb + complement

#### 2.9 Previous Studies

The researcher found four previous studies related to the present research (Ratnah, 2013; Hidayah, 2013; Ulfa, 2014 and Ambawani, 2014). Ratnah in her journal classified the errors in students' translation based on the classification of surface strategy taxonomy, the sources of errors on the use of four tenses. For the use of present tense, she found errors of omission and the selection of time signals. Hidayah in his journal analyzed the Malaysian college students' errors focusing on the use of simple present tense and simple past tense. He found out that the most often grammatical occured was misformation error in regularization like *He have money* and *People doesn't like dirty place*.

Ulfa in 2014 analyzed the grammatical errors made by the students in writing a descriptive text. She found out that omission errors occur as the most frequent

errors. It is in line with Ambawani in 2014 who analyzed the grammatical errors on google translation that also found omission errors as the most common errors.

The previous studies had the same topic with the present research that is of grammatical error analysis. Ratnah and Hidayah described the errors on the use of more than one tenses. Meanwhile, Ulfa and Ambawani conducted the study on grammatical errors that did not only focus on the use of tenses but also the other elements of grammar like the use of preposition, articles, to be and pronoun . However, the present research is different with the four previous studies because it only focused on the grammatical errors on the use of simple present tense in descriptive paragraphs. This research also analyzed the cause of the errors occured based on intralanguage and interlanguage errors.

### **CHAPTER 3. RESEARCH METHODOLOGY**

This chapter contains the explanation of methodology used in this research. They were: research design, area determination method, respondent determination method, data collection method, data analysis method and operational definitions of the key terms. Each point is explained below.

### 3.1 Research Design

This research used a descriptive research design because it aims at describing the grammatical errors made by the eighth grade students in writing a descriptive paragraph. Kothari (2004:2-3) states that *Descriptive research* involves surveys and fact-finding describing about the present affairs. Schreiber & Asner (2011:15) state that "Descriptive studies simply describe some phenomenon using numbers to create a picture of a group or individual. There is no manipulation of a variable." It is characterized by the unexistence of control over the variables. The researcher can only report what has happened or what is happening. In this study, the researcher described the grammatical errors on the use of simple present tense made by the eighth graders of SMPN 2 Bondowoso in the 2016/2017 academic year.

In general, this research was conducted in the following steps:

- (1) Finding the research problems
- (2) Determining the research area
- (3) Collecting the supporting data by interview and documentation
- (4) Determining the respondents of the research by Cluster Non-random Sampling
- (5) Constructing the research instrument in the form of descriptive paragraph writing test
- (6) Consulting the research instrument to the English teacher and my supervisors
- (7) Collecting the primary data by administering a writing test in the selected respondents' class

- (8) Identifying the grammatical errors on the use of simple present tense made by the students in writing a descriptive paragraph
- (9) Classifying grammatical errrors based on the four categories by using a coding guide that was presented in Appendix E (Page 66)
- (10) Calculating the frequency and the percentage of each category of grammatical errors
- (11) Describing and evaluating the grammatical errors found as presented in Appendix G (Page 69)
- (12) Describing the causes of the errors by classifying into interlanguage and intralanguage errors
- (13) Concluding the result descriptively to answer the research questions

### 3.2 Area Determination Method

In this research, the researcher applied purposive method. Fraenkel and Wallen (2009:99) define purposive method as when the researcher has necessary information or knowledge of the population to make sure about the population representativeness towards the research. Purposive method means that certain area is characterized by the willingness of being representative and informative to the need of data for a research. The determination of the school was based on these following reasons:

- 1. SMP Negeri 2 Bondowoso is still applying *KTSP 2006* for grade eight and grade nine and descriptive text is taught.
- 2. The headmaster and the English teacher give permission to the researcher to conduct the research at this school.

### 3.3 Respondent Determination Method

The choice of population in this research is the eighth grade students of SMP 2 Bondowoso in the 2016/2017 academic year because they have been taught

descriptive text. They consist of six classes, namely VIII A, VIII B, VIII C, VIII D, VIII E, and VIII F. The total number of the students is 238.

Considering the number of population, this research applied Purposive Sampling to select the research respondents. Kothari (2004:59) notes purposive sampling is the selection of the research sample in which the sample is believed to be representative to the research. The researcher selected VIII A Class as the sample of the research because the class has the lowest average score of writing among the six classes of the eighth grade. The class average score of writing is 65. The scores were taken from the test of writing descriptive paragraph given by the teacher which is presented Appendix D (Page 65). Therefore, the result of this research cannot be generalized to the students of the eighth grade in the school.

### 3.4 Data Collection Method

The data collection method was very important to provide information and facts for the researcher. The data in this research were taken from writing test, interview and documentation.

### 3.4.1 Writing Test

The writing test required the students to write a descriptive paragraph. Brown (2003:3) states that "A test, is a *method of measuring a person's* ability, *knowledge*, *or performance in a given domain*." It is also stated that a test must measure the test takers' ability, competencies, or objectives. So, a test refers to any items or a set of questions that requires the testees' response or answers to be measured as their ability or competencies. It was conducted not only to measure the students' writing ability, but also to find the grammatical errors on the students' writing. Therefore, a writing test was conducted to obtain the data about the students' grammatical errors in using simple present tense in writing a descriptive paragraph.

The test that was administered should be reliable and valid. According to Brown (2003:20-22) a reliable test deals with the consistency of the test result when the test is given to the same students at different time. He also describes that a valid test must be appropriate to examine or to measure the performance matched to the material needs to test. The valid test will enable test administrator to determine how well the test takers reach the objectives or the competencies. The researcher applied content validity because the material of the writing test that is paragraph on descriptive text is available in the Curriculum of 2006 or KTSP. The researcher checked the students' writing twice or more to avoid any missing errors which is called as intra-rater reliability.

The time allocation for the test was 40 minutes. The students wrote a descriptive paragraph on the topic "My Pet" containing 8 to 10 sentences in which the first sentence is the topic sentence while the following sentences are the supporting details.

### 3.4.2 Interview

An interview is a collection of questions answered by the research subject to enable the interviewer to clarify questions and the interviewee to extensify any important answers (Fraenkel and Wallen, 2009:119). The interview was conducted to obtain the data about English teaching and learning process to the eighth grade students of SMPN 2 Bondowoso in the 2016/2017 academic year. The researcher used a structured interview. Kothari (2004:98) indicates that structured interview uses a set of predetermined questions that are asked in order. Thus, the researcher set the questions before having an interview with the English teacher. The interview was about the teaching and learning process of English writing and the problems faced by the students in writing in English.

### 3.4.3 Documentation

Cresswell (2014:211) mentions that qulitative research needs the collection of multiple form of data and intense time to get the natural setting information. He also mentions that a researcher can gather qualitative documents namely public documents (newspapers, reports) or private documents (personal journals, diaries, letter). In this research, documentation was used to get the data on the teacher's lesson plan of teaching descriptive paragraph and the students' score of writing. The lesson plan was used to know the teaching and learning process of writing descriptive paragraph. While the students' score was used to identify the research respondents.

### 3.5 Data Analysis Method

This research applied descriptive quantitative and qualitative data analysis method. The quantitative data described are the frequencies or the percentage of each error and the qualitative one is the cause of errors. At first, the researcher analyzed the grammatical errors on the use of simple present tense made by the students in writing a descriptive paragraph. The next step was the calculation of each error using Ali's formula. The data analysis will follow the steps proposed by Ellis (1997:15). The steps are as follows:

- 1. Identification of the grammatical errors made by the respondents in their descriptive paragraphs.
- 2. Description of the errors by classifying them into the four grammatical errors category in surface strategy taxonomy namely omission, addition, misformation and misordering by using coding guide.
- 3. Calculation of each category of errors produced that was presented in individual calculation to find out the percentage and the most dominant errors made by the students. The calculation of the percentage of errors followed the formula proposed by Ali (1993:186):

$$\% = \frac{n}{N} \times 100$$

#### Where:

% = the percentage of the students' grammmatical errors of each category n = the number of errors of each category

N = the total number of errors made by students

- 4. Explanation of the errors which are categorized into the four types of grammatical errors, namely addition, omission, misordering and misformation.
- 5. Evaluation of the grammatical errors found in the respondents' writings.
- 6. Description of the causes of errors.

### **3.6 Operational Definitions of Key Terms**

Operational definition is essential to prevent misunderstanding between the researcher and the readers. Grammatical error analysis and descriptive paragraph writing will be operationally defined as follows:

a. Grammatical Error Analysis

In this research, the grammatical error being analysed is based on surface strategy taxonomy that is classified as follows:

1) Omission Errors

Omission of "to be", omission of suffix -s/-es for the verb of the third singular person subject, omission of verb and omission of subject.

2) Addition Errors

Double "to be", Addition of "to be" and addition of suffix -s/-es to the verb of first singular person.

3) Misformation Errors

Inappropriate form of "to be", inappropriate use of singular and plural form, inappropriate use of verb and inappropriate use of subject.

4) Misordering Errors

Incorrect arrangement of words and phrases in a sentence.

### b. Cause of Errors

In this research, the cause of grammatical error being analysed is only based on interlingual errors and intralingual errors.

### c. Descriptive Paragraph Writing

Descriptive paragraph writing is the writing of a descriptive paragraph which has a topic sentence and some supporting details. The respondents were asked to write eight to ten sentences in a paragraph based on the topic given within 40 minutes.

### **CHAPTER 5. CONCLUSIONS AND SUGGESTIONS**

This chapter presents the conclusions of the results of the data analysis and suggestions.

### 5.1 Conclusions

After getting the results of data analysis of the grammatical errors on the use of simple present tense made by the VIII A students in writing descriptive paragraph at SMPN 2 Bondowoso in the 2016/2017 academic year, the researcher drew the following conclusions:

- 1. The types of grammatical errors on the use of simple present tense made by the VIII A students in writing a descriptive paragraph at SMPN 2 Bondowoso are omission (to be, suffix -s/-es for the verb of the third singular person subject, verb, subject), addition (double to be, to be, suffix -s/-es to the verb), misformation (inappropriate form of to be, inappropriate use of singular and plural form, inappropriate use of verb and inappropriate use of subject) and misordering.
- 2. The percentage of each types of errors were 47% on omission errors, 17% errors on addition, 32% errors on misformation and 4% errors on misordering errors where the most dominating error lay on the omission of suffix -s/-es for the verb of the third singular person subject.
- 3. The causes of grammatical errors on the use of simple present tense made by the VIII A students in writing a descriptive paragraph at SMPN 2 Bondowoso were from both interlanguage errors and intralanguage errors.

### 5.2 Suggestions

Based on the results above, the researcher proposes suggestions to the following people:

### 1. The English Teacher

By knowing the kinds of grammatical errors on the use of simple present tense made by the students at SMPN 2 Bondowoso, it is suggested to the teacher to give more attention to the teaching of tenses. The teacher is expected to help students to write with correct grammar especially in solving their problem in omission errors. Moreover, it is hoped that the cause of errors found can motivate the teachers to decrease the possible causes by having more effective teaching strategy/ assessment like collecting errors and listing the common errors from students' works. The teacher can point out the common errors to students and ask them to make correction in order to make them able to review the errors independently, understand better and be aware of the same errors occur later.

#### 2. The Future Researcher

Based on the result of this research the future researchers are suggested to conduct another research on similar problem with different research methodology. As stated before, the investigation on the source of errors was only refering to theory of interlanguage and intralanguage. To know what actually the students feel that make them produced errors, it is suggested to further researchers to investigate the source of errors by conducting interview with the students or by delivering questionnaires to the students. It is also recommended to investigate the source of errors based on interlanguage, intralanguage, sociocultural context of communication, and psycolinguistic and cognitive strategy as proposed by Brown (2000:227) to get complete investigation of the source of errors.

### **REFERENCES**

- Aghna, Rina. 2012. *Contrast Between English and Indonesian*. http://rinaaghna.wordpress.com. Accessed on March 3, 2016.
- Ali, M. 1993. Strategi Pendidikan. Bandung: Angkasa.
- Ambawani, Suprih. 2014. *Grammatical Errors on Indonesian English Translation by Google Translate*. Prosiding Seminar Nasional Aplikasi Sains & Teknologi (SNAST) 2014. Yogyakarta: AKPRIND Institute of Science & Technology Yogyakarta.
- Arabski, Janusz. 2006. Cross-Linguistic Influences in the Second Language Lexicon. Clevedon: Cromwell Press Ltd.
- Arikunto, Suharsimi. 2006. *Prosedur Penelitian: Suatu Pendekatan Praktik.* Jakarta: Rineka Cipta.
- Azar, B. S. 2002. *Understanding and Using English Grammar*. New York: Pearson Education.
- Bennu, Mansyur. 2013. A Comparative Study of English And Indonesia: The Personal Pronoun. http://www.lpmpsulsel.net/v2. Accessed on March 20, 2016.
- Boardman, Chyntia. A. 2002. Writing to Communicate (Paragraph and Essay). New York: Longman.
- Brown, H. D. 2000. Teaching by Principles, An Interactive Approach to Language Pedagogy 2nd edition. New York: Pearson Education.
- Brown, H. D. 2000. *Principles of Language Learning and Teaching (4th edition)*. New York: Pearson Education.
- Brown, H. D. 2003. *Language Assessment Principles and Classroom Practice*. New York: Pearson Education.

- Cahyono, Bambang Yuli and Widiati, Utami. 2006. 'The Teaching of EFL Writing in the Indonesian Context.: The State of the Art". *Jurnal Ilmu Pendidikan*, Vol. 13 No. 3.
- Chakravarty, Audity. 2004. *Grammar & Usage for Better Writing*. New York: Amsco School Publications, Inc.
- Cook, S.J and Sutter, R.W. 1983. *The Scope of Grammar*. Oxford: Oxford University Press.
- Creswell, John W. 2014. *Research Design (4th Edition)*. Thounsand Oaks, CA: SAGE Publications.
- Depdiknas, 2006. Standar Kompetensi dan Kompetensi Dasar Mata Pelajaran Bahasa Inggris SMP dan MTs. Jakarta: Depdiknas.
- Dulay, H., Burt, M., and Krashen, S. 1982. *Language Two*. New York: Oxford University Press.
- Ellis, R. 1997. Second Language Acquisition. New York: Oxford University Press.
- Erdogan, Vacide. 2005. "Contribution of Error Analysis to Foreign Language Teaching". *Mersin University Journal of the Faculty of Education*. Vol.1 No.2.
- Fraenkel, Jack R. & Wallen, Norman E. 2009. How to Design and Evaluate Research in Education (7th Edition). New York: McGraw-Hill Companies.
- Harmer, Jeremy. 2001. The Practice of English Language Teaching (3rd Edition). Harlow: Longman.
- Hidayah, Ahmad Taufik. 2013. "Error Analysis on the Use of the Simple Tense and the Simple Past Tense in Writing Essays Among TESL College Students". *International Journal of Education and Research*. Vol. 1 No.12.
- Hutchinson, Emily. 2005. *Descriptive Writing*. California: Saddleback Educational Publishing.

- Jabeen, Aqsa. 2015. "The Role of Error Analysis in Teaching and Learning of Second and Foreign Language". *Macrothink Institute Education and Linguistics Research*. Vol.1 No.2.
- Kellerman, E. and Smith, M. S. 1986. *Crosslinguistic Influence in Second Language Acquisition*. Pergamon: Pergamon Institute of English.
- Kothari, C.R. 2004. Research Methodology: Methods and Techniques (2nd Revised Edition). New Delhi: New Age International Publisher.
- Kroeger, P. R. 2005. *Analyzing Grammar: An Introduction*. Cambridge: Cambridge University Press.
- Langan, J. 2008. *Exploring Writing: Paragraph and Essays*. New York: The McGraw-Hill Companies, Inc.
- Leacock, C., Chodorov, M et al. 2010. *Automated Grammatical Error Detection for Language Learners*. Toronto: Morgan and Claypool Publishers.
- Meyers, Alan. 2005. Writing with Confidence: Writing Effective Sentences and Paragraphs. London: Longman.
- Murphy, R. 1994. *English Grammar In Use: (2nd Edition)*. Cambridge: Cambridge University Press.
- Nation, I.S.P. 2009. Teaching EFL/ESL Reading and Writing. London: Routledge.
- Ratnah. 2013. "Error Analysis on Tenses Made by Indonesian Students". *Journal of Education and Practice*. Vol.4 No.6.
- Richards, J. C. 1974. Error Analysis. London: Longman Group.
- Robins, R. H. 2015. *Language*. http://www.britannica.com/topic/language. Accessed on March 5, 2106.
- Schreiber, J. And Asner, K. 2011. *Educational Research*. New Jersey: John Wiley & Sons, Inc.

- Sneddon, J. Neil. 1996. *Indonesian: A Comprehensive Grammar*. London: Routledge.
- Thornbury, S. 2006. An A-Z of ELT. Oxford: Macmillan Education.
- Ulfa, Nur Azizah 2014. "Grammatical Error Analysis Of The Eighth Grade Students In Writing Descriptive Text At SMP Negeri 1 Jember In The 2013/2014 Academic Year". Unpublished Thesis. Jember: University of Jember.
- Wardiman, A., Jahur, M., and Djusma, M. 2008. *English in Focus: for Grade VIII Junior High School*. Jakarta: Pusat Perbukuan Depdiknas.
- Wishon, G. E. and J. M. Burks. 1980. Let's Write English. New York: American Book Company.

### Appendix A

### **Research Matrix**

| Title   | Problems   | Variable  | Indicators   | Data Resources  | Res            | search Method   |
|---|--|---|--|---|----------------|---|
| The Analysis of the VIII A Students' Grammatical Errors of Using Simple Present Tense in Writing Descriptive Paragrah at SMPN 2 Bondowoso | 1. What are the types of grammatical errors on the use of simple present tense made by the VIII A students in writing a descriptive paragraph at SMPN 2.  Bondowoso?  2. What are the causes of grammatical errors on the use of simple present tense made by the VIII A students in writing a descriptive paragraph | Grammatical errors on the use of simple present tense in writing descriptive paragraph made by the VIII A students at SMPN 2 Bondowoso. | Surface strategy taxonomy:  1. Omission  2. Addition  3. Misinformation  4. Misordering  (Dulay et al, 1982:154) | 1. Respondents:  The VIII A students at SMPN 2 Bondowoso  2. Informant:  The English teacher of SMPN 2 Bondowoso  3. Documents:  - The English Teacher's lesson plan - The students' score of writing | 1.<br>2.<br>3. | Research Design: Descriptive Research  Area determination Method: Purposive Method  Respondent Determination Method: Purposive Sampling  Data Collection Method: Writing Test Interview Documentation |

| at SMPN 2  |     |         |                               |
|------------|-----|---------|-------------------------------|
| Bondowoso? |     |         | 5. Data Analysis:             |
|            |     |         |                               |
|            | Do. |         | $\% = \frac{n}{N} \times 100$ |
|            |     |         |                               |
|            |     |         | % = percentage of errors of   |
|            |     |         | each components               |
|            |     | _ '00 ) | n= total number of errors of  |
|            |     |         | each component                |
|            |     |         | N= total number of errors     |
|            |     |         | made by the students.         |

### Appendix B

### **Supporting Data Instruments**

### A. The Guide of Interview

| No. | Questions  | Data Resources   |
|-----|--|--|
| 1   | What curriculum is used in this school?                    | This school uses the curriculum of 2013 for the seventh grade and KTSP for the eighth grade and the ninth grade.   |
| 2   | What kind of textbooks do you use in teaching English?     | I use "English in Focus" and LKS<br>Bima in teaching English. The<br>students also have both of them.  |
| 3   | How do you teach writing skill to your students?           | I usually use various media like pictures. Writing skill is usually integrated with reading skill. So, after the lesson of reading the passage or text will be the material for the writing session.   |
| 4   | In teaching writing, how do you teach grammar to students? | Actually, the English teachers here do not focus on teaching grammar. The teaching of grammar is inserted in the teaching of writing. For example, when daily activities or descriptive text is taught, it will be the discussion of simple present tense. |
| 5   | How do you administer writing test to the students?        | I usually have exercises on objective test, completion test, arranging words into sentence, arranging sentences into paragraph and essay writing test. The essay test is in daily exercises and UAS.   |
| 6   | What is the grammar focus in                               | For the eighth grade, we are   |

|   | teaching English Writing to your students (The eighth grade students)? | focusing on the tenses according to kinds of text that students are learning. For example simple present tense for in descriptive text and simple past tense in recount text.  |
|---|--|--|
| 7 | Do you find students' grammatical errors in their writing?             | Yes, I find a lot of errors like the inappropriate use of to invinitive, verb+ing, and be or auxiliary. The most common error is the use of verbs. It is because they still can not differenciate English structure and their mother tongue. |
| 8 | How do you overcome those problems?                                    | To overcome the problem of grammar I usually explain again, give more examples and give written feedback on the students' works.   |

### **B.** Documents

The English teacher's lesson plan Students' Score on Writing

### Appendix C

The English Teacher's Lesson Plan

# RENCANA PELAKSANAAN PEMBELAJARAN (RPP)

SMP : SMP Negeri 2 Bondowoso

Kelas/Semester : VIII (Delapan) / 1

Standar Kompetensi : 6. Mengungkapkan makna dalam teks tulis fungsional dan esei

pendek sederhana berbentuk descriptive, dan recount untuk

berinteraksi dengan lingkungan sekitar

Kompetensi Dasar : 6.2 Mengungkapkan makna dalam monolog pendek sederhana

dengan menggunakan ragam bahasa lisan secara akurat, lancar, dan berterima untuk berinteraksi dengan lingkungan sekitar dalam teks

berbentuk descriptive dan recount

Jenis teks : esei pendek

Tema : Describing an animal

Aspek/Skill : Menulis

Alokasi Waktu : 4 x 40 menit (2 x pertemuan)

### 1. Tujuan Pembelajaran

Pada akhir pembelajaran, siswa dapat merespon makna dalam:

- a. Menulis kalimat dengan menggunakan bentuk Simple Present Tense
- b. Melengkapi kalimat dengan ragam bahasa yang tepat berdasarkan keterangan pada gambar
- c. Menyusun kata menjadi kalimat dengan benar
- d.Menyusun kalimat menjadi paragraf dengan benar
- e. Menulis paragraf deskriptif dengan format yang ditentukan

❖ Karakter siswa yang diharapkan : Dapat dipercaya (Trustworthines)

Rasa hormat dan perhatian ( respect )

Tekun ( diligence )

### 2. Materi Pembelajaran

- a. Buku BSE "English In Focus for Grade VIII"
  - Kalimat rumpang (halaman 17)
  - Penjelasan penggunaan Simple Present Tense dan latihan (halaman 14)

- Penjelasan teks deskriptif (halaman 16)
- Tugas menulis paragraf deskriptif (halaman 21)

#### b. LKS Bima

- Latihan latihan menulis teks deskriptif (halaman 8-9)
- 3. Metode Pembelajaran: three-phase technique

### 4. Langkah-langkah Kegiatan

Pertemuan pertama dan kedua.

### A.Kegiatan Pendahuluan

### Apersepsi:

- Tanya jawab tentag bacaan yang akan dibaca
- Menulis hal-hal yang ingin diketahui tentang bacaan

#### Motivasi:

- Menulis lima hal tentang ciri- ciri binatang: have you ever seen a lion?, is a lion big?, is a lion strong?
- Menulis jawaban tentang ciri ciri apa saja yang sering disebutkan: What do you think about a lion? Do you like a lion? Etc.

### B. Kegiatan Inti

#### Eksplorasi

Dalam kegiatan eksplorasi, guru bersama siswa:

- Melengkapi teks yang rumpang dengan membaca keterangan yang tersedia
- Melengkapi kalimat dengan ragam bahasa yang tepat berdasarkan keterangan pada gambar

#### Elaborasi

Dalam kegiatan elaborasi, guru bersama siswa:

- Menulis kalimat dengan menggunakan bentuk simple present tense
- Menulis kalimat dari susunan kata-kata acak dan menulis paragraf dari susunan kalimat kalimat acak
- Menulis paragraf deskriptif dengan format surat yang ditentukan

### Konfirmasi

Dalam kegiatan konfirmasi, guru:

- Guru bertanya jawab tentang hal-hal yang belum diketahui siswa
- Guru bersama siswa bertanya jawab meluruskan kesalahan pemahaman, memberikan penguatan dan penyimpulan

### C. Kegiatan Penutup

Dalam kegiatan penutup, guru:

- bersama-sama dengan peserta didik dan/atau sendiri membuat rangkuman/simpulan pelajaran;
- melakukan penilaian dan/atau refleksi terhadap kegiatan yang sudah dilaksanakan secara konsisten dan terprogram;
- memberikan umpan balik terhadap proses dan hasil pembelajaran;
- merencanakan kegiatan tindak lanjut dalam bentuk pembelajaran remedi, program pengayaan, layanan konseling dan/atau memberikan tugas baik tugas individual maupun kelompok sesuai dengan hasil belajar peserta didik;
- menyampaikan rencana pembelajaran pada pertemuan berikutnya.

### 5. Sumber belajar

- a. Buku teks yang relevan.
- b. Gambar-gambar yang relevan

### 6. Penilaian

| Indikator Pencapaian  | Teknik    | Bentuk   | Instrumen/ Soal  |
|---|-----------|--|--|
| Kompetensi  | Penilaian | Instrumen  |  |
| <ol> <li>Melengkapi rumpang<br/>teks esei pendek</li> <li>Meyusun kata menjadi<br/>kalimat yang bermakna</li> <li>Menyusun kalimat<br/>menjadi teks esei yang<br/>bermakna</li> <li>Menulis teks esei<br/>pendek</li> </ol> | Tes tulis | Melengkapi<br>rumpang<br>Menyusun<br>kata acak<br>Menyusun<br>kalimat acak<br>menjadi<br>paragraf<br>Essay | <ol> <li>Complete the following senten-ce/text using suitable word/words</li> <li>Arrange the words into good sentences.</li> <li>Arrange these jumbled sentences into a good paragraph!</li> <li>Write a descriptive paragraph based on the picture given!</li> </ol> |

### a. Instrumen:

Task 1. Complete the blank spaces with suitable words in the right box!(English in Focus Page 17)

Task 2. Arrange these words into good sentences!


- 1. Giraffe tallest the is animal
- 2. has It four legs
- 3. giraffe's A neck long is very
- 4. skin Its usually white and is brown
- 5. It eats and grass leaves
- 6. reaches It the leaves of a tree high

Task 3. Arrange these jumbled sentences into a good paragraph!

- 1. It has thick and long legs.
- 2. They look like pillars.
- 3. An elephant is a strong and big animal.
- 4. But its eyes and tail are small.
- 5. It has two very large ears, a long trunk and two white tusks.
- 6. The elephant lives on leaves of trees, plants, fruits and grains.

Task 4. Write a description for one of the following pictures! Use the words given next to the pictures! These guiding questions will help you to make good description. (English in Focus page 21)

- 1. What is the name of the animal?
- 2. Where does it live?
- 3. What are the physical features?
  - Its legs and arms
  - Its color
  - Its fur or feathers
- 4. What is the unique about it?



- Australia
- mammal
- brown fur
- jumps with two legs
- pouch

- b. Pedoman Penilaian
  - 1. Untuk tiap nomor, tiap jawaban benar skor 3
  - 2. Jumlah skor maksimal 6  $\times 3 = 18$
  - 3. Nilai maksimal = 10
  - 4. Nilai Siswa =  $\frac{SkorPerolehan}{SkorMaksimal}x10$
- c. Rubrik Penilaian Esei

| Uraian                              | Skor |
|-------------------------------------|------|
| Isi benar, tata bahasa benar        | 3    |
| Isi benar, tata bahasa kurang tepat | 2    |
| Isi dan tata bahasa kurang tepat    | 1    |
| Tidak menjawab                      | 0    |

Mengrahni, Kepala Sekolah, Sugeng Budiono, S.Pd NIP.19601220 198111 1 1002

Bondowoso, Agustus 2016 Guru BIG kelas VIII,

Rr. Suryani Mahadewi, S.Pd NIP. 19670406 199703 2 004

# Appendix D **Students' scores on Writing**

### DAFTAR NAMA SISWA Kelas VIII.A SMP NEGERI 2 BONDOWOSO T.A 2016/2017

**NILAI** 

|    |              |       | 1.A 4 | 2016/2017 |              |            |
|----|--------------|-------|-------|-----------|--------------|------------|
| NO | NO.<br>INDUK | NAMA  | NILAI | NO        | NO.<br>INDUK | N A M<br>A |
| 1  | 12687        | AHF   | 60    | 31        | 12759        | RFS        |
| 2  | 12730        | AAG   | 65    | 32        | 12715        | RD         |
| 3  | 12648        | ARA   | 55    | 33        | 12637        | RS         |
| 4  | 12728        | AS    | 78    | 34        | 12685        | TDS        |
| 5  | 12570        | AFR   | 60    | 35        | 12603        | TYR        |
| 6  | 12688        | ARG   | 65    | 36        | 12724        | YMN        |
| 7  | 12572        | APP   | 63    | 37        | 12604        | YKW        |
| 8  | 12612        | AJ    | 75    | 38        | 12605        | YJT        |
| 9  | 12692        | ADA   | 57    | 39        | 12646        | ZAA        |
| 10 | 12574        | ANASW | 55    |           | JUMLAH       |            |
| 11 | 12614        | ASH   | 80    | R         | ATA - RAT    | ГА         |
| 12 | 12616        | BBP   | 70    |           |              |            |
| 13 | 12659        | DAS   | 65    |           |              |            |
| 14 | 12582        | DPA   | 60    |           |              |            |
| 15 | 12662        | FIU   | 57    |           |              |            |
| 16 | 12741        | FBS   | 60    |           |              |            |
| 17 | 12586        | FKM   | 65    |           |              |            |
| 18 | 12743        | Н     | 63    |           |              |            |
| 19 | 12744        | IAL   | 83    |           |              |            |
| 20 | 12621        | IA    | 57    |           |              |            |
| 21 | 12746        | IR    | 53    |           |              |            |
| 22 | 12747        | JPL   | 60    |           |              |            |
| 23 | 12750        | MMD   | 63    |           |              |            |
| 24 | 12626        | MDA   | 68    |           |              |            |
| 25 | 12671        | NOP   | 80    |           |              |            |
| 26 | 12672        | NYZ   | 65    |           |              |            |
| 27 | 12673        | NH    | 57    |           |              |            |
| 28 | 12676        | NJD   | 68    |           |              |            |
| 29 | 12678        | ODR   | 57    |           |              |            |
| 30 | 12713        | QAY   | 45    |           |              |            |

## Appendix E

## A Coding Guide

| No. | Errors   | Code | Characteristics  |
|-----|----------|------|--|
| 1   | Omission | О    | - Omitting To Be   |
|     |          |      | Erroneous: The dog's name Penny                                  |
|     |          |      | Correct: The dog's name is Penny                                 |
|     |          |      | <ul> <li>Omitting Suffix -s/-es of the verb for third</li> </ul> |
|     |          |      | singular person verb   |
|     |          |      | Erroneous: My rabbit sleep.                                      |
|     |          |      | Correct: My rabbit sleeps.                                       |
|     |          |      | - Omitting Verb  |
|     |          |      | Erroneous: It usually to bath.                                   |
|     |          |      | Correct: It usually takes a bath.                                |
|     |          |      | Omitting Noun/ Subject   |
|     |          |      | Erroneous: When I get home, usually play with                    |
|     |          |      | Penny.   |
| \   |          |      | Correct: When I get home, I usually play                         |
| .\  |          |      | with Penny.  |
| 2   | Addition | A    | - Double To Be   |
|     |          |      | Erroneous: Its is name is Hippo.                                 |
|     |          |      | Correct: Its name is Hippo.                                      |
|     |          |      | <ul> <li>Adding To Be before and after verb</li> </ul>           |
|     |          |      | Erroneous: I am love my cat.                                     |
|     |          |      | Correct: I love my cat.  |
|     |          |      | - Adding Suffix -s/-es   |
|     |          |      | Erroneous: I loves my rabbit.                                    |
|     |          |      | Correct: I love my rabbit.                                       |
|     |          |      |  |

| 3 | Misformation | Mf | Inappropriate form of To Be                             |
|---|--------------|----|---|
|   |              |    | Erroneous: My cats is funny.                            |
|   |              |    | Correct: My cats are smart.                             |
|   |              |    | Inappropriate use of singular and Plural form.          |
|   |              |    | Erroneous: Its ear are long.                            |
|   |              |    | Correct: Its eyes are long.                             |
|   |              |    | <ul> <li>Inappropriate use of Verb</li> </ul>           |
|   |              |    | Erroneous: I usually <i>ready</i> carrot for my rabbit. |
|   |              |    | Correct: I usually serve carrot for my rabbit           |
|   |              |    | Inappropriate form of modal auxiliary.                  |
|   |              |    | Erroneous: Hippo do not like fish.                      |
|   |              |    | Correct: Hippo <i>does</i> not like fish.               |
|   |              |    | Inappropriate use of Subject                            |
|   |              | 1  | Erroneous: 1) It fur feels soft.                        |
|   |              |    | 2) When <i>him</i> is afraid, he will bark.             |
|   |              |    | Correct: 1) Its fur feels soft                          |
|   |              |    | 2) When <i>he</i> is afraid, he will bark               |
| 4 | Misordering  | Mo | Incorrect placement of the words in the sentence        |
|   |              |    | structure.  |
|   |              |    | Erroneous: 1) It like is tiger.                         |
|   |              |    | 2) Hippo eats meat because is it                        |
|   |              |    | delicious.  |
|   |              |    | Correct: 1) It is like a tiger.                         |
|   |              |    | 2) Hippo eats meat because it is                        |
|   |              |    | delicious   |

### Appendix F

### **Writing Test**

Subject : English
Level/semester : 8/1 (Odd)
Skill : Writing

Core Material : Descriptive Paragraph

Time Allocation : 40 minutes

### Read the instruction below!

Please write a descriptive paragraph which contains 8-10 sentences based on the topic "My Pet". In writing your paragraph, try to write the first sentence as the topic sentence and the following sentences as the supporting details. You may use the questions below to help you in writing your paragraph.

- 1. What is your pet?
- 2. What makes you like your pet?
- 3. What are the characteristics of your pet? (cheerful/ cute/ friendly/ attractive/ smart)
- 4. What are the physical features of your pet?
- 5. What do you usually do with your pet?

# $\label{eq:continuous} \textbf{Appendix G}$ The Identification and Evaluation of Grammatical Errors

| No. | Errors  | Corrections   |
|-----|---|---|
| 1   | I like Coboy because <u>its</u> _ funny.  Mf O                                  | I like Coboy because <u>it is</u> funny.  |
|     | <ul> <li>Coboy very <u>like</u> milk.</li> <li>O</li> </ul>                     | Coboy very <u>likes</u> milk.   |
|     | It always <u>sleep</u> and gets up at O   | <ul> <li>It always <u>sleeps</u> and gets up at night.</li> </ul>                       |
|     | night.  - When it tired, it <u>sleep</u> in my O O bed.                         | <ul> <li>When it <u>is</u> tired, it <u>sleeps</u> on my bed.</li> </ul>                |
| 2   | <ul><li>I <u>am</u> like my pet.</li><li>A</li></ul>                            | - I like my pet.  |
| 3   | <ul><li>It name is Giant</li><li>Mf</li></ul>                                   | - <u>Its name</u> is Giant.   |
|     | <ul><li>I like him because his fur _ very beautiful.</li></ul>                  | <ul> <li>I like him because his fur <u>is</u> very beautiful.</li> </ul>                |
|     | He likes to around the house.  O  | He likes to <u>run</u> around the house.  |
|     | Giant usually <u>sleep</u> on the sova.  O                                      | <ul> <li>Giant usually <u>sleeps</u> on the sofa.</li> </ul>                            |
| 4   | My cat <u>like</u> milk.  O   | My cat <u>likes</u> milk.   |
|     | My cat <u>like</u> to play watel in pail     O     big I <u>ready</u> .     Mf  | <ul> <li>My cat <u>likes</u> to play water in pail<br/>big I <u>prepare</u>.</li> </ul> |
| 5   | <ul> <li>He's name is Rambo.</li> <li>Mf</li> </ul>                             | His name is Rambo   |
|     | <ul><li>If he <u>fight</u> he always <u>won</u>.</li><li>O</li><li>Mf</li></ul> | - If he <u>fights</u> he always <u>wins</u> .   |
|     | – He smart.<br>O  | – He <u>is</u> smart.   |
|     | If I whistle he quickly <u>approach</u> to me.  O                               | <ul> <li>If I whistle he quickly <u>approaches</u> to me.</li> </ul>                    |
|     | O Sleepy, he sleep in stable. O O   | <ul> <li>If he <u>is</u> sleepy, he <u>sleeps</u> in stable.</li> </ul>                 |

|    | T. D.:  | T D   |
|----|---|---|
| 6  | <ul><li>Its name Danis.</li><li>O</li></ul>   | – Its name <u>is</u> Danis.   |
|    | <ul> <li>Its very cute and attractive cat.</li> </ul>   | It <u>is</u> very cute and attractive cat.  |
|    | <ul> <li>I usually <u>plays</u> with Danis.</li> </ul>  | I usually <u>play</u> with Danis.   |
|    | <ul> <li>I'm so happy to <u>plays</u> with Danis.</li> </ul>  | I'm so happy to <u>play</u> with Danis.   |
| 7  | - <u>Is my pet cat</u> .<br>Mo  | - My pet is a cat.  |
|    | <ul> <li>The <u>characteristics</u> of my pet is cute.</li> </ul>   | The <u>characteristic</u> of my pet is cute.  |
|    | <ul> <li>My pet's physical features</li> <li>creepy eyes, furry and</li> </ul>                              | <ul> <li>My pet's physical features <u>are</u><br/>creepy eyes, furry and <u>its face is</u><br/>like a tiger.</li> </ul> |
|    | <u>face</u> <u>like a tiger.</u> Mf O   |   |
| 8  | <ul><li>She <u>is</u> <u>like</u> a banana.</li><li>A O</li></ul>   | – She <u>likes</u> banana.  |
|    | <ul> <li><u>feathers</u> <u>is</u> a beautiful, eyes <u>is</u></li> <li>Mf Mf Mf</li> <li>a red.</li> </ul> | ,   |
| 9  | <ul><li><u>Its</u> _ like a cockatoo.</li><li>Mf O</li></ul>  | - <u>It is</u> like a cockatoo.   |
|    | <ul> <li>It <u>like</u> to eat banana and papaya.</li> </ul>  | It <u>likes</u> to eat banana and papaya.   |
|    | <ul> <li>Tusi <u>like</u> fly around the house.</li> </ul>  | Tusi <u>likes</u> to fly around the house.  |
|    | <ul> <li>It always <u>playing</u> with me and my brother.</li> </ul>  | <ul> <li>It always <u>plays</u> with me and my brother.</li> </ul>  |
| 10 | <ul> <li>I usually <u>cat</u> it "Molly".</li> <li>Mf</li> </ul>  | - I usually <u>call</u> it "Molly".   |
|    | <ul> <li>It <u>have</u> brown and white fur.</li> <li>O</li> </ul>  | It <u>has</u> brown and white fur.  |
|    | <ul> <li>It <u>like</u> to _ around in house.</li> <li>O</li> </ul>   | It <u>likes</u> to <u>run</u> around the house.   |
|    | <ul> <li>It like to <u>chases</u> everyone in my house.</li> </ul>  | It likes to <u>chase</u> everyone in my house.  |
|    | <ul> <li>Molly usually <u>sleep</u> under the three</li> <li>O</li> </ul>                                   |   |
|    |   |   |

| 11 | I <u>likes</u> my pet because <u>is it</u> cute.  A  Mo   | - I <u>like</u> my pet because <u>it is</u> cute.  |
|----|---|--|
|    | <ul> <li>Every morning I gives Edo dog food.</li> </ul>   | <ul> <li>Every morning I give Edo dog food.</li> </ul>   |
|    | I have playing in my house.  Mf   | – I <u>play</u> in my house.   |
| 12 | Lt is body is black and white     Mf A stripes.   | - <u>Its</u> body is black and white stripes.  |
|    | <ul><li><u>Its</u> eats meat.</li><li>Mf</li></ul>  | – <u>It</u> eats meat.   |
|    | Cat <u>are</u> strong jumper.  Mf   | Cat <u>is</u> strong jumper.   |
| 13 | It very funny and adorable.     O   | It <u>is</u> very funny and adorable.  |
|    | <ul><li>It's have thin fur.</li><li>Mf O</li></ul>  | – <u>It has</u> thin fur.  |
|    | <ul><li>It is a small cat and _ <u>have</u> sharp teeth.</li></ul>  | It is a small cat and <u>it has</u> sharp teeth.   |
|    | <ul> <li>If <u>him feel</u> tired or sleeping,</li> <li>Mf O</li> <li>usually <u>sleep</u> on the sofa.</li> <li>O</li> </ul> | <ul> <li>If <u>he feels</u> tired or sleepy, <u>he</u> usually <u>sleeps</u> on the sofa.</li> </ul> |
| 14 | - She <u>is</u> <u>like</u> a carrot.   | - She <u>likes</u> carrot.   |
|    | <ul><li>fur is a beautiful.</li><li>Mf</li></ul>  | - <u>Its fur</u> is beautiful.   |
|    | – <u>eyes is</u> a yellow.<br>Mf Mf   | – <u>Its</u> eyes <u>are</u> yellow.   |
|    | Rabbit does not vegetable. O  | Rabbit does not <u>like</u> vegetable.   |
| 15 | - I <u>likes</u> my pet because cute.<br>A O O  | - I <u>like</u> my pet because <u>it is</u> cute.  |
|    | He <u>have</u> orange fur with white     O     and black.   | <ul> <li>He <u>has</u> orange fur with white and<br/>black.</li> </ul>                               |
|    | – Eye _ blue. Mf O  | – <u>His</u> eyes <u>are</u> blue.   |
|    | – I usually _ to bad.<br>O  | – I usually go to bed.   |

| 16 | <ul><li>I like my pet because funny.</li><li>O O</li></ul>                               | I like my pet because <u>it is</u> funny.  |
|----|--|--|
|    | The physical <u>features</u> of my pet is beautiful.  Mf                                 | The physical <u>feature</u> of my pet is beautiful.  |
| 17 | <ul><li>name is Kelly.</li><li>Mf</li></ul>  | - <u>Its name</u> is Kelly.  |
|    | - I like my pet because very lively. O O   | I like my pet because <u>it is</u> very cheerful.  |
|    | Characteristics Kelly <u>is</u> cute and smart.  Mf                                      | The characteristics of Kelly <u>are</u> cute and smart.  |
|    | Physical feature Kelly is <u>have</u> black and white fur.  A                            | Physical feature of Kelly is black and white fur.  |
|    | <ul> <li>I always <u>playing</u> Ball in the yard.</li> <li>Mf</li> </ul>                | I always <u>play</u> ball in the yard.   |
| 18 | <ul> <li>The name is Jacky.</li> <li>Mf</li> </ul>                                       | - <u>Its name</u> is Jacky.  |
|    | My pet <u>have</u> characteristics.  O   | My pet <u>has</u> characteristics.   |
|    | It <u>is</u> <u>like</u> sleep in my bathroom.  A O                                      | It <u>likes</u> to sleep in my bathroom.   |
|    | <ul> <li><u>Is fur</u> is white and orange.</li> <li>Mf</li> </ul>                       | <ul> <li><u>Its fur</u> is white and orange.</li> </ul>  |
|    | - I <u>am</u> usually with my cat <u>is</u> . A O A                                      | I usually <u>play</u> with my cat.   |
| 19 | - Her name _ Willy.  | Her name <u>is</u> Willy.  |
|    | It look like a chicken, but is     O O  smaller than chicken.                            | <ul> <li>It <u>looks</u> like a chicken, but <u>it</u> is<br/>smaller than a chicken.</li> </ul> |
|    | - I like to cuddle her because her  funny.  O  Mf  | I like to cuddle her because <u>she is</u> funny.  |
|    | It usually <u>singing</u> and <u>fly</u> so high.  Mf                                    | It usually <u>sings</u> and <u>flies</u> so high.  |
|    | It <u>is have</u> beautiful voice.     A O   | It <u>has</u> a beautiful voice.   |
| 20 | I like my parrot because <u>her</u> is a     Mf     very interesting and beautiful bird. | I like my parrot because <u>she</u> is a very interesting and beautiful bird.                    |
|    |  |  |

|    | The characteristics of my parrot <u>is</u> very smart and cute. Mf              | The characteristics of my parrot <u>are</u> very smart and cute.           |
|----|---|--|
|    | - Every morning I gives Tery fresh A  | <ul> <li>Every morning I give Tery fresh vegetables and fruits.</li> </ul> |
|    | vegetables and fruits.  - I gives her parrot water.  A                          | I give her parrot water.   |
| 21 | I like to play with my rabbit because <u>his</u> very eager.  Mf O              | I like to play with my rabbit because <u>he is</u> very eager.             |
|    | <ul> <li>Lala does not cabbage.</li> </ul>                                      | <ul> <li>Lala does not <u>like</u> cabbage.</li> </ul>                     |
|    | He <u>like</u> to run around the house.   | He <u>likes</u> to run around the house.                                   |
|    | <ul> <li>Lala usually <u>sleep</u> in the stable.</li> </ul>                    | Lala usually <u>sleeps</u> in the stable                                   |
| 22 | I like to cuddle him because     fur him very refined.     Mo O                 | I like to cuddle him because <u>his fur</u> is very refined.               |
|    | <ul> <li>He likes to <u>sleeps</u> in the stable.</li> </ul>                    | He likes to <u>sleep</u> in the stable.                                    |
| 23 | I <u>am</u> very like Conny.  A   | - I very like Conny.   |
|    | <ul> <li>My pets is smart and friendly.</li> <li>Mf</li> </ul>                  | <ul> <li>My pet is smart and friendly.</li> </ul>                          |
|    | <ul> <li>Features of my pet <u>is</u> fat, short and<br/>he is lazy.</li> </ul> | <ul> <li>Features of my pet <u>are</u> fat, short and lazy.</li> </ul>     |
|    | Every morning he <u>eat</u> rice and chicken.  O                                | <ul> <li>Every morning he <u>eats</u> rice and chicken.</li> </ul>         |
|    | <ul><li>He <u>is</u> <u>drink</u> water.</li><li>A O</li></ul>                  | – He <u>drinks</u> water.  |
|    | <ul><li>He <u>like</u> run in garden.</li><li>O</li></ul>                       | He <u>likes</u> to run in garden.  |
| 24 | - <u>Its</u> is not thin.<br>Mf   | - <u>It</u> is not thin.   |
|    | <ul><li><u>Its</u> is fat.</li><li>Mf</li></ul>                                 | - <u>It</u> is fat.  |
|    | <ul><li>Its like to chirp.</li><li>Mf O</li></ul>                               | - <u>It likes</u> to chirp.  |

|     | But <u>Its</u> does not like to chirp at     Mf                | But <u>it</u> does not like to chirp at night.                  |
|-----|--|---|
|     | night.   |   |
|     | It is like bird food and water.     A O                        | It <u>likes</u> bird food and water.                            |
|     | - It is like bathe.  | - It <u>likes</u> to bathe.                                     |
| 25  |  | TT 11   |
| 25  | He <u>like</u> eat carrot and leafy                            | He <u>likes</u> to eat carrot and leafy                         |
|     | 0  | vegetable.  |
|     | vegetable.   |   |
|     | <ul> <li>Eat after common Kaka playing.</li> </ul>             | <ul> <li>After eating, Kaka usually plays.</li> </ul>           |
|     | Mo   | <u>g,</u>   |
|     | – He <u>is like j</u> ump.                                     | – He <u>likes</u> to jump.                                      |
|     | A O  | - The <u>inkes</u> to jump.                                     |
|     |  | A.C. 1  |
|     | - When he after playing I to go in                             | <ul> <li>After playing, <u>he goes in stable.</u></li> </ul>    |
|     | Mo Mf O  |   |
|     | stable.  |   |
| 26  | - It is body is white and orange                               | <ul> <li>Its body is white and orange stripes.</li> </ul>       |
|     | Mf A   |   |
|     | stripes.   |   |
|     | - <u>Its</u> eats meat.  | - It eats meat.   |
|     | Mf   | $-\frac{\pi}{2}$ cats meat.                                     |
|     |  | Coto one of more insurance                                      |
|     | - <u>Cat are</u> strong jump.                                  | <ul> <li><u>Cats</u> are strong jumper.</li> </ul>              |
| 25  | Mf   |   |
| 27  | <ul> <li>My pets is smart and friendly.</li> </ul>             | <ul> <li>My pet is smart and friendly.</li> </ul>               |
| \ \ | Mf   |   |
|     | - He <u>eat</u> bird food.                                     | <ul> <li>He eats bird food.</li> </ul>                          |
|     | 0  |   |
|     | <ul> <li>Features of my pet is tall and he</li> </ul>          | - Feature of my pet of my pet is tall                           |
|     | Mf   | and he is lazy.   |
|     |  | and he is fazy.   |
|     | is lazy.   |   |
|     | – He <u>like</u> fly in home yard.                             | He <u>likes</u> to fly at the home yard.                        |
| 1   | O  |   |
|     | <ul> <li>He always <u>sleep</u> in the stable bird.</li> </ul> | <ul> <li>He always <u>sleeps</u> in the stable bird.</li> </ul> |
|     | 0  |   |
| 28  | - <u>He</u> name is Ali.                                       | - <u>Its</u> name is Ali.                                       |
|     | Mf   |   |
|     |  | Us anjoys the view around                                       |
|     | – <u>enjoy</u> view around.                                    | <ul> <li>He enjoys the view around.</li> </ul>                  |
|     | Mf O   |   |
|     | – He <u>like meat eat</u> .                                    | - He <u>likes</u> to <u>eat meat</u> .                          |
|     | O Mo   |   |

|    | T   |   |
|----|---|---|
|    | - <u>I usually with my pet <b>swimming</b></u> .                      | <ul> <li>I usually swim with my pet.</li> </ul>                               |
|    | Mo Mf   |   |
| 29 | <ul> <li>She <u>is</u> has white and black fur.</li> <li>A</li> </ul> | She <u>has</u> white and black fur.   |
|    | Ketty <u>is</u> likes food cat and water  A                           | Ketty likes cat food and water  |
|    | sugar.  | sugar.  |
|    | Ketty <u>like</u> playing ball and string.  O                         | Ketty <u>likes</u> playing ball and string.                                   |
|    | <ul> <li>Every morning I to bathe Ketty.</li> <li>Mf</li> </ul>       | <ul> <li>Every morning I <u>bathe</u> Ketty.</li> </ul>                       |
|    | Ketty <u>is</u> usually sleeps on the  A                              | <ul> <li>Ketty usually sleeps on the table.</li> </ul>                        |
|    | table.  |   |
| 30 | He <u>is</u> grey and black fur.<br>Mf                                | He <u>has</u> grey and black fur.   |
| 31 | <ul><li>He likes to _ around the house.</li><li>O</li></ul>           | He likes to <u>run</u> around the house.                                      |
|    | When I <u>boring</u> , I usually <u>plays</u> O Mf A     with Picho.  | <ul> <li>When I <u>am bored</u>, I usually <u>play</u> with Picho.</li> </ul> |
| 32 | I like my pet because its fur     very soft.  O                       | <ul> <li>I like my pet because its fur <u>is</u> very soft.</li> </ul>        |
|    | It <u>like</u> to _ around myhouse every     O O morning.             | It <u>likes</u> to <u>run</u> around my house every morning.                  |
|    | - <u>Its eye</u> very beautiful.  Mf O                                | - <u>Its eyes</u> <u>are</u> very beautiful.                                  |
| 33 | He <u>like</u> fish every morning.  O                                 | He <u>likes</u> fish every morning.   |
|    | He <u>like</u> to run around the house.  O                            | He <u>likes</u> to run around the house.                                      |
| 34 | Characteristics of my pet <u>is</u> Mf                                | The characteristics of my pet <u>are</u> friendly, attractive and smart.      |
|    | friendly, attractive and smart.                                       | 3,  |
|    | The physical features of my cat <u>is</u> Mf                          | The physical features of my cat <u>are</u> thick and beautiful.               |
|    | thick and beautiful.  |   |
| 35 | - <u>Is my pet cat.</u><br>Mo   | - My pet is cat.  |
|    | •   |   |

|    | Which makes me love to pet  Mf                                   | He makes me love pet because he is beautiful.                         |
|----|--|---|
|    | because he is beautiful.   |   |
|    | My pet's physical features                                       | My pet's physical features <u>are</u>                                 |
|    | beautifuly eyes and furry.                                       | beautiful eyes and furry body.  |
|    | O  |   |
|    | I did on my pet is to give him     Mf     Mf                     | <ul> <li>What I do on my pet is giving him food and drink.</li> </ul> |
|    | food and drink.  |   |
| 36 | <ul> <li>It fur is very soft and slick.</li> <li>Mf</li> </ul>   | Its fur is very soft and slick.                                       |
|    | – Sometimes, we <u>are</u> play in the                           | Sometimes, we play in the yard and                                    |
|    | A  | sometimes we play in the living                                       |
|    | yard and sometimes we <u>are</u> play A                          | room.   |
|    | in the living room.  |   |
|    | <ul> <li>So, <u>many peoples</u> like it.</li> <li>Mf</li> </ul> | - So, <u>many people</u> like it.                                     |
| 37 | -  | V///  |
| 38 | 4 -  |   |
| 39 | He <u>have</u> beautiful voice.  O                               | – He <u>has</u> beautiful voice.                                      |
|    | He <u>like</u> babble everyone in my O                           | He <u>likes</u> babble everyone in my house.                          |
|    | house.   |   |
|    | He <u>is</u> <u>sleep</u> in stable.     A O                     | He <u>sleeps</u> in stable.   |

The corrections given in the right column were only based on the grammatical errors being analysed in chapter 4, other errors occured in the sentences were ignored.

### Appendix H

### **The Tabulation of Grammatical Errors**

| Student's |          | Classification of Errors |              |             |       |
|-----------|----------|--------------------------|--------------|-------------|-------|
| Number    | Omission | Addition                 | Misformation | Misordering | Total |
| 1         | 5        | 0                        | 1            | 0           | 6     |
| 2         | 0        | 1                        | 0            | 0           | 1     |
| 3         | 3        | 0                        | 1            | 0           | 4     |
| 4         | 2        | 0                        | 1            | 0           | 3     |
| 5         | 5        | 0                        | 2            | 0           | 7     |
| 6         | 2        | 2                        | 0            | 0           | 4     |
| 7         | 2        | 0                        | 2            | 1           | 5     |
| 8         | 1        | 1                        | 2            | 0           | 4     |
| 9         | 3        | 0                        | 2            | 0           | 5     |
| 10        | 4        | 1                        | 1            | 0           | 6     |
| 11        | 0        | 2                        | 1            | 1           | 4     |
| 12        | 0        | 1                        | 3            | 0           | 4     |
| 13        | 7        | 0                        | 2            | 0           | 9     |
| 14        | 2        | 1                        | 3            | 0           | 6     |
| 15        | 5        | 1                        | 1            | 0           | 7     |
| 16        | 2        | 0                        | 1            | 0           | 3     |
| 17        | 2        | 1                        | 3            | 0           | 6     |
| 18        | 3        | 3                        | 2            | 0           | 8     |
| 19        | 6        | 1                        | 2            | 0           | 9     |
| 20        | 0        | 2                        | 2            | 0           | 4     |
| 21        | 4        | 0                        | 1            | 0           | 5     |
| 22        | 1        | 1                        | 0            | 1           | 3     |
| 23        | 3        | 2                        | 2            | 0           | 7     |
| 24        | 3        | 2                        | 4            | 0           | 9     |
| 25        | 3        | 1                        | 1            | 2           | 7     |
| 26        | 0        | 1                        | 3            | 0           | 4     |
| 27        | 3        | 0                        | 2            | 0           | 5     |
| 28        | 2        | 0                        | 3            | 2           | 7     |
| 29        | 1        | 3                        | 1            | 0           | 5     |
| 30        | 0        | 0                        | 1            | 0           | 1     |
| 31        | 2        | 1                        | 1            | 0           | 4     |
| 32        | 4        | 0                        | 1            | 0           | 5     |
| 33        | 2        | 0                        | 0            | 0           | 2     |
| 34        | 0        | 0                        | 2            | 0           | 2     |
| 35        | 1        | 0                        | 3            | 1           | 5     |
| 36        | 0        | 2                        | 2            | 0           | 4     |
| 37        | 0        | 0                        | 0            | 0           | 0     |
| 38        | 0        | 0                        | 0            | 0           | 0     |
| 39        | 3        | 1                        | 0            | 0           | 0     |
| Total     | 86       | 31                       | 58           | 8           | 183   |

### Appendix I

### The Statement Letter for Accomplishing The Research



# PEMERINTAH KABUPATEN BONDOWOSO DINAS PENDIDIKAN SMP NEGERI 2 BONDOWOSO

Jalan MT. Haryono No. 23 Telp. (0332) – 421910 e-mail: smpn02bondowoso@yahoo.co.id

### KECAMATAN BONDOWOSO BONDOWOSO

#### SURAT KETERANGAN

Nomor: 400/646/430 10.1.28.002/2016

Yang bertanda tangan di bawah :

Nama : SUGENG BUDIONO,S.Pd NIP : 19601220 198111 1 002 Pangkat/ Golongan : Pembina Tingkat I/IVB

Jabatan : Kepala SMP Negeri 2 Bondowoso

Menerangkan dengan sebenarnya bahwa:

Nama : SARAHTUSTA PUTRI IMANIAR

NIM : 120210401073

Jurusan : Pendidikan Bahasa dan Seni Program Studi : Pendidikan Bahasa Inggris

Yang bersangkutan benar-benar telah melaksanakan penelitian tentang "The Analysis of the Eighth Grade Students' Grammatical Errors of Using Simple Present Tense in Writing Descriptive Paragraph at SMPN 2 Bondowoso in the 2016/2017 Academic Year" pada tanggal 27 Oktober 2016.

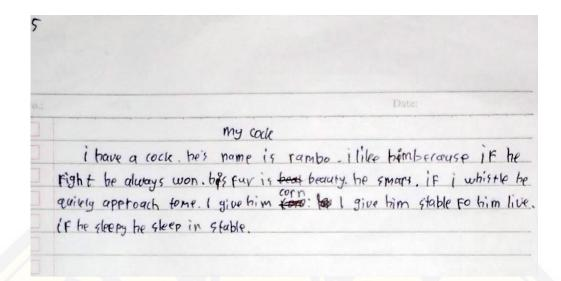
Bondoweso, 27 Oktober 2016 Kepala Sekolah,

SUGENG BUDIONO, S.Pd NIP. 19601220 198111 1 002

### Appendix J

### The Students' Works on Descriptive Paragraph Writing

|   | 01  |
|---|---|
|   | MY Cat "Coboy"  |
|   | I have a cat. Its name is Coboy. It is fat and friendly but it is not fall. I like "Coboy" because its funny. It has yellow and brown for. Coboy very like milk. I give Coboy milk in the morning. It always sleep and gets up at night. I usually play with coboy in the yard, it is very hoppy to play with me. When it fired, It sleep in my bed |
|   |   |
|   |   |
| A |   |
|   |   |
|   |   |
|   |   |
|   |   |
|   |   |
|   |   |
|   | You'll never know till you have tried (FRAS)  |



| 100 s | 32.  |
|-------|--|
|       | " My cat "   |
|       |  |
| de de | I have a pet it is a cat . Its name is leny . I like   |
|       | I have a pet it is a car. its home super cute smort  |
|       | my pet because its fur very soft. it is very cute, smart,  |
|       | and active. It like around my house every morning.   |
|       | It has orange and white Fur. its eye very beautiful.   |
|       | Every day I give my pet food. I give leny fish we play   |
|       | a ball in yard house.  |
|       | S C C C C C C C C C C C C C C C C C C C  |
|       |  |
|       |  |
|       |  |
|       |  |
|       |  |
|       |  |
|       |  |
|       |  |
|       |  |
|       |  |
|       |  |
| 4     |  |
|       |  |
|       |  |
|       |  |
|       |  |
|       |  |
|       |  |
|       | The second secon |
|       | You'll never knew bill you have fried  |