

#### THE EFFECT OF USING PROCESS-GENRE APPROACH ON THE TENTH GRADE STUDENTS' DESCRIPTIVE TEXT WRITING ACHIEVEMENT AT SMA NEGERI 1 PAKUSARI

THESIS

By:

DIAH AKMALIAH 120210401011

ENGLISH EDUCATION STUDY PROGRAM LANGUAGE AND ARTS DEPARTMENT FACULTY OF TEACHER TRAINING AND EDUCATION JEMBER UNIVERSITY 2016



#### THE EFFECT OF USING PROCESS-GENRE APPROACH ON THE TENTH GRADE STUDENTS' DESCRIPTIVE TEXT WRITING ACHIEVEMENT AT SMA NEGERI 1 PAKUSARI

#### THESIS

Proposed to Fulfill One of the Requirements to Obtain the Degree of S1 at the English Education Study Program, Language and Arts Department Faculty of Teacher Training and Education, Jember University

By:

DIAH AKMALIAH 120210401011

ENGLISH EDUCATION STUDY PROGRAM LANGUAGE AND ARTS DEPARTMENT FACULTY OF TEACHER TRAINING AND EDUCATION JEMBER UNIVERSITY 2016

#### STATEMENT OF THESIS AUTHETICITY

I certify that this thesis is an original and authentic piece of work by the author. All materials incorporated from secondary sources have been fully acknowledged and referenced.

I certainly that the content of the thesis of work which has been carried out since the official commencement date of the approved thesis title; this thesis has not been submitted previously, in whole or in a part, to qualify for any other academic award; ethics procedures and guideline of thesis writing from the university and the faculty have been followed.

I am aware of the potential consequences of any breach of the procedures and guidelines, e.g. Cancellation of my academic award. In addition, I hereby grant to the University of Jember the right to archieve and to produce and communicate to the public my thesis or project in whole or in a part in the University/Faculty Library in all forms of media, now or hereafter known.

Signature : Name : Diah Akmaliah Date :

#### **DEDICATION**

This thesis is honorably dedicated to:

- 1. My late father Musthofa, and my mother, Maskanah. Thank you for all your never ending love and support! Thanks for being a super single parent, Mom...
- 2. My sisters and brothers, especially Ika Rahmawati. Thank you!



### ΜΟΤΤΟ

"Just write, trust, don't ask too many questions, go with it. Put your effort into experiencing the tree you want to describe, not on thinking about which words to use. Don't put your attention on quality or critics. Just write."

(Peter Elbow)



#### **CONSULTANT APPROVAL**

### THE EFFECT OF USING PROCESS-GENRE APPROACH ON THE TENTH GRADE STUDENTS' DESCRIPTIVE TEXT WRITING ACHIEVEMENT AT SMA NEGERI 1 PAKUSARI

#### THESIS

Presented as One of the Requirements to Obtain the Degree of S1 of the English Language Education Study Program, Language and Arts Education Department, The Faculty of Teacher Training and Education, Jember University

#### By:

Name	: Diah Akmaliah
Identification Number	: 120210401011
Level	: 2012
Place and Date of Birth	: Tegal, June 6 <sup>th</sup> 1994
Department	: Language and Arts Education
Program	: English Education

Approved by:

Consultant I

Consultant II

Dr. Budi Setyono, M.A. NIP.19630717 199002 1 001 Dra. Wiwiek Eko Bindarti, M.Pd. NIP. 19561214 198503 2 001

#### APPROVAL OF THE EXAMINER COMMITTEE

The thesis entitled "The Effect of Using Process-Genre Approach on the Tenth Grade Students' Descriptive Text Writing Achievement at SMA Negeri 1 Pakusari" is approved and accepted by the Faculty of Teacher Training and Education, Jember University on:

Date :

Place : The Faculty of Teacher Training and Education, Jember University

The Committee

The Chairperson

The Secretary

Drs. Bambang Suharjito, M.Ed. NIP. 19611025 198902 1 004 Dra. Wiwiek Eko Bindarti, M.Pd. NIP.19561214 198503 2 001

Member I

Member II

<u>Dr. Budi Setyono, M.A.</u> NIP.19630717 199002 1 001 Drs. Bambang Arya Wijaputra Dip.Ed.,Ph.D NIP. 19601231 198802 1 002

Acknowledged by Faculty of Teacher Training and Education

The Dean

<u>Prof. Dr. Sunardi, M.Pd</u> NIP 19540501 198303 1 005

#### ACKNOWLEDGEMENT

First and foremost, I praise to Allah SWT for blessing me and giving me strength, so I can finish writing the thesis entitled "The Effect of Using Process-Genre Approach on the Tenth Grade Students' Descriptive Text Writing Achievement at SMA Negeri 1 Pakusari".

In relation to the writing and finishing of this thesis, I would like to express the deepest and sincerest thanks to:

- 1. The Dean of the Faculty of Teacher Training and Education, Jember University
- 2. The Chairperson of The Language & Arts Department
- 3. The Chairperson of English Education Study Program
- The first and second consultants, Dr. Budi Setyono, M.A., and Dra. Wiwiek Eko Bindarti, M.Pd. Thank you for spending your time and giving corrections, suggestions and many ideas to make my thesis better.
- 5. The Principal, the English teacher, and the tenth grade students of SMA Negeri 1 Pakusari who had helped me to obtain the data of the research.

I do realize that this thesis is still far from being perfect. Therefore, any constructive criticism and suggestions will be appreciated.

Jember, 2016

The Writer

### **TABLE OF CONTENTS**

#### Page

TITLE PAC	SE i
STATEME	NT OF THESIS AUTHENTICITY ii
DEDICATI	ON iii
MOTTO	iv
CONSULT	ANT APPROVAL v
APPROVA	L OF THE EXAMINER COMMITTEE vi
ACKNOWI	vii
TABLE OF	CONTENTS
THE LIST	OF TABLES xi
THE LIST	OF APPENDICES xii
SUMMARY	7 xiii
CHAPTER	1. INTRODUCTION
	1.1 Background of the Research1
	1.2 Problem of the Research
	<b>1.3 The Objective of the Research</b> 5
	<b>1.4 Significance of the Research</b>
	1.4.1 The English Teacher5
	1.4.2 The Students 6
	1.4.3 The Future Researchers
CHAPTER	2. LITERATURE REVIEW
	2.1 Writing Skill
	2.2 Aspects of Writing
	2.2.1. Content7
	2.2.2. Organization
	2.2.3. Vocabulary8
	2.2.4. Language Use8

	2.2.5. Mechanics
2.3	<b>B Descriptive Text Writing</b>
2.4	Writing Approaches11
	2.4.1. Product Approach11
	2.4.2. Process Approach12
	2.4.3. Genre-based Approach12
2.5	<b>5 The Process-Genre Approach</b> 13
2.0	5 The Strengths and Weaknesses of Process-Genre
A	oproach
2.7	Research Hypothesis
	SEARCH METHODS19
3.1	Research Design19
3.2	2 Area Determination Method20
3.3	<b>B Respondent Determination Method</b> 21
	3.3.1 Population21
	3.3.2 Sample
3.4	l. Operational Definition of the Terms22
	3.4.1 Process-Genre Approach
	3.4.2 Product Approach
	3.4.3 Descriptive Text22
	3.4.4 Students' Descriptive Text Writing Achievement
3.5	5 Data Collection Method23
	3.5.1 Writing Test23
3.5	5 Data Analysis Method26
CHAPTER 4. RE	SULT AND DISCUSSION
4.1	The Description of the Treatment
4.2	2 The Result of Primary Data
	4.2.1 Analysis of Post test

		4.5.2 The Hypothesis Verification	.31
	4.3	Discussion	.32
CHAPTER 5.	CON	NCLUSION AND SUGGESTION	.34
	5.1	Conclusion	.34
	5.2	Suggestion	.34
		5.2.1 The English Teacher	.34
		5.2.2 The Students	.35
		5.2.3 The Future Researchers	.35

### REFERENCES

APPENDICES

### THE LIST OF TABLES

3.1 The Output of Levene Test	.21
3.2 Writing Scoring Rubric	.24
3.3 Score Conversion	.26
4.1 The Output of Kolmogorov-Smirnov Test	.29
4.2 The Output of Statistical Description	.30
4.3 The Output of Independent Sample T-Test	.30



### THE LIST OF APPENDICES

A.	Research Matrix	39
B.	The Schedule of the Research	40
C.	The Names of the Students	41
D.	Students' Previous Scores on English Midterm Test	42
E.	Lesson Plan 1	43
F.	Lesson Plan 2	57
G.	Post Test	71
H.	The Results of the Students' Post Test (Experimental Group)	72
I.	The Results of the Students' Post Test (Control Group)	74
J.	The Sample of the Students' Writing Post Test (Experimental	
	Group)	76
K.	The Sample of the Students Writing Post Test (Control Group)	80
L.	Statement Letter from the School Principal of SMA Negeri 1	
	Pakusari	84
M.	Research Permission Letter from the Dean of Faculty of Teacher	
	and Training Education, Jember University	85

#### SUMMARY

The Effect of Using Process-Genre Approach on the Tenth Grade Students' Descriptive Text Writing Achievement at SMA Negeri 1 Pakusari; Diah Akmaliah, 120210401011; 2012; English Education Study Program, Language and Arts Department, Faculty of Teacher Training and Education, Jember University.

Writing is one of the language skills that should be mastered by the students. It plays an important role in the process of learning English. For Indonesian students, writing has been considered as the most difficult skill to master. It is because writing is not only about organizing and generating ideas using appropriate choice of vocabulary, grammar, punctuation, but also turning the ideas into readable text. In this case, the teacher needs to use an appropriate approach in teaching writing. As a combination of process approach and genre based approach, process-genre approach has been recently regarded as an effective approach to teach writing. Thus, the researcher came to the idea to conduct an experimental research to know the effectiveness of process-genre approach in teaching writing.

The aim of this research was to investigate whether or not there was a significant effect of using process-genre approach on the tenth grade students' descriptive text writing achievement at SMA Negeri 1 Pakusari. The research design used was quasi-experimental research with post-test only control group design. The population of this research was all the tenth grade students of SMA Negeri 1 Pakusari. Before selecting the sample, it should be ensured that the population was homogenous. For the sake of this, the researcher used the students' previous scores on English midterm test to know the homogeneity of the population which was analyzed by using Levene test. The result of Levene test showed that the population was homogeneous so the researcher chose the sample randomly by using cluster random sampling. Through a lottery, class X-1 was

selected as the experimental group which received the treatment; and class X-2 was selected as the control group which received no treatment. In this case, the control group was taught by using product approach which is usually used by the English teacher in teaching writing.

The data of this research were obtained from the writing post test. The result of the writing post test was analyzed by using independent sample t-test. Based on the analysis of post-test score, the mean score of the experimental group was 71.2742 while the mean score of control group was 63.2581. Moreover, based on the output of independent sample t-test, the significant value was 0.042 which was lower than 0.05. Since the value of significance (2-tailed) was lower than 0.05, it indicated that the null hypothesis (H<sub>0</sub>): "There is no Significant Effect of using Process-Genre Approach on the Tenth Grade Students Descriptive Text Writing Achievement at SMA Negeri 1 Pakusari" was rejected. On the other hand, the alternative hypothesis: "There is a Significant Effect of using Process-Genre Approach on the Tenth Grade Students Descriptive Text Writing Achievement at SMA Negeri 1 Pakusari" was accepted.

Based on explanation above, it was concluded that there was a significant effect of using process-genre approach on the tenth grade students' descriptive text writing achievement at SMA Negeri 1 Pakusari. By applying process-genre approach, it was easier for the students to start their writing because they did not only know the genre of text but also know the process of the writing started from planning the ideas, drafting, revising, editing and publishing. Therefore, it is recommended for the English teacher to teach writing by using process-genre approach.

#### **CHAPTER 1. INTRODUCTION**

This chapter discusses about some aspects related to the topic of the research. It consists of background of the research, problem of the research, objective of the research, and significance of the research.

#### **1.1 Background of the research**

English has become the predominant language used for an international communication. According to Harmer (2002:1) English has been a lingua franca where it is widely used by people who do not share the same first or second language. English is used in many fields, such as economy, culture, education, technology, science, etc. Almost all countries introduce English to their people, including Indonesia. In Indonesia, the national language used is *Bahasa Indonesia* but English has also been introduced to Indonesian people as a foreign language, because English is not the first or the second language used to communicate by Indonesian people.

Since English has been an international language, it is taught in Indonesian schools as a compulsory subject from the junior high school level up to the university level. The four language skills covering listening, speaking, reading and writing should be mastered by the students. It is stated in the Institutional Based Curriculum (Depdiknas, 2006) that the objective of teaching English is that the students should master the four language skills and the components of language covering vocabulary, grammar and pronunciation.

Writing is one of the important skills of language. Harmer (2004:31) states, "Writing encourages students to focus on accurate language use and, because they think as they write, it will provoke language development as they resolve problems which the writing puts into their minds". This statement shows that writing has a close relationship with thinking process. In writing, students are definitely thinking about what they are going to write including the use of proper words and proper sentences because writing is also about generating and organizing ideas using appropriate vocabulary and grammatical sentences. Hence, writing do not only measure the students' writing but also their mastery of vocabulary, their understanding about grammar and their creativity in composing sentences.

For Indonesian students, writing has been considered as the most complex skill to master. Kim and Kim (2005:2) state that ESL or EFL learners struggle with many structural issues including the select on proper words using correct grammar, and organizing and developing ideas about the topic they are going to write. Besides, as a means of communication, the students also have to be able to generate their ideas into readable text. According to Langan (2008:15), it is badly needed to know both the purpose for writing and the audience who will read the text. Further, Langan (2008:172) states that the three most common purposes of writing are to inform, to persuade, and to entertain. It means that the importance of writing is about composing the ideas and turning them into readable text so that readers can get the message or information of the writing. In addition, instead of having writing practices, the activity of teaching writing is mostly dominated with grammar exercise. Students sometimes have a problem in developing their ideas creatively because the teacher doesn't involve students in the process of writing which covers pre-writing, drafting, revising and editing.

Concerning the students' difficulty in mastering writing skill, the researcher tried to find out a suitable approach in teaching writing. There are some approaches that can be used as the practical way in teaching writing. Those are product approach, process approach, and genre based approach. Besides those approaches, there is a combination approach that can be applied to teach writing namely process-genre approach. Among the four approaches of teaching writing, a process-genre approach has been recently regarded as an appropriate approach to help students develop their writing skill effectively. A process-genre approach is the combination of two approaches; process approach and genre-based approach.

By applying a process-genre approach in teaching writing, the students do not only know the process of writing but also know the purpose and the contextual situation of the text of their writing. Hopefully, this approach enables students to be more creative in constructing their ideas on a paper to write a certain genre text. This statement is in line with Kim and Kim (2005:7) who say that processgenre approach will not only afford students the chance to enjoy the creativity and to become independent writers, but also help them understand the linguistic features of each genre and emphasize the discourse value of the structures they are using. As stated in Badger and White (2000:157-158), in process-genre approach, the activity of writing involves knowledge about language, knowledge about the context in which writing happens and especially the purpose of the writing, and skills in using language. It also describes the writing development which happens by drawing out the learner's potential and also by providing input to which the learners respond.

Some studies have been conducted dealing with the use of process-genre approach to teach writing. The researchers who conducted the related study were Babalola (2012) and Jarunthawatchai (2010). The result of the research showed that learners' written English performance improved significantly as a result of the treatment with the process-genre based approach. Another research was also conducted by Reonal (2015). The research found that the application of process-genre approach help the students to write a certain genre of a text.

Concerning the three previous researches above, this research has some similarities and differences. The similarity was on the independent and dependent variable used. The independent variable was the application of process-genre approach while the dependent variable was focus on writing. In addition, this present research has the same research design as the two previous researches conducted by Babalola (2012) and Jarunthawatchai (2010) that was quasi experimental research design.

On the other hand, this present research has also some differences with the previous researches. Reonal (2015) applied a descriptive qualitative study on the implementation of process-genre approach in teaching writing, while this present research applied an experimental study. The level of the respondent was also different. Three of the previous researches which conducted by Babalola (2012),

Jarunthawatchai (2010) and Reonal (2015) were held on the university level. It was different from this present research in which the research was conducted in the senior high school level.

Moreover, the difference of Reonal's research and this present research was on the context in which English is used. Reonal's research was conducted on ESL students, while this present research was applied to EFL students. As we know that ESL students are using English more often than EFL students. The ability of writing an English text will also different. That is why the researcher applied an experimental study to investigate the effect of process-genre approach on EFL students. Furthermore, there was a difference on the stages of process-genre approach which was applied by Reonal (2015). She applied the stages of processgenre approach which consist of preparation stage, join construction stage, independent construction stage, evaluation stage and publishing. This present research applied the model of process-genre approach proposed by Badger and White (2000) in which it is started from defining the situation, determining the purpose, considering the genre, planning, drafting, and publishing.

This research was conducted at SMA Negeri 1 Pakusari. In this school, the English lesson is taught twice a week. Each meeting has 2 x 45 minutes. Based on the information given by the English teacher, the English teacher did not use process-genre approach in teaching writing especially descriptive text writing. The English teacher had accustomed to use product approach to teach writing. As the traditional approach, product approach had been the most practical approach in schools around the world (Sarala, et al., 2014:790). This approach encourages students to produce an end product which may be likened to a model of text provided by teachers.

Therefore, by considering the rationales above, the researcher conducted an experimental research to investigate whether or not there was a significant effect of using process-genre approach in teaching writing, entitled *"The Effect of Using Process-Genre Approach on the Tenth Grade Students' Descriptive Text Writing Achievement at SMA Negeri 1 Pakusari"*.

#### **1.2.** Problem of the research

Based on the background above, the problem of this research was: Is there any significant effect of using process-genre approach on the tenth grade students' descriptive text writing achievement at SMA Negeri 1 Pakusari?

#### 1.3. Objective of the research

Based on the problem of the research, the objective of this research was to investigate whether or not the use of process-genre approach has a significant effect on the tenth grade students' descriptive text writing achievement at SMA Negeri 1 Pakusari.

#### **1.4.** Significance of the research

The result of this research are expected to give significant contribution to the following people.

#### 1.4.1. The English teacher

Most of English teachers in Indonesia never use process-genre approach in teaching writing. By conducting this research, the researcher wants to give information to the English teacher to consider using another approach, such as a process-genre approach, in teaching writing. It is because process-genre approach has many advantages to be used for helping the students to express their ideas to write a certain genre text during the writing process.

#### 1.4.2. The students

Through the use of process-genre approach in teaching writing for the students, hopefully the students will be easier to write a text in a certain genre, so that the students' achievement in writing will increase.

#### 1.4.3. The future researcher

Hopefully, the results of this research can be used as a reference by future researchers who will conduct a research dealing with the use of process-genre approach to teach writing using different research design on a classroom action research by improving students' writing ability through process-genre approach.

#### **CHAPTER 2. LITERATURE REVIEW**

This chapter provides the review of literature related to the topic of this research. It covers writing skill, the aspects of writing, descriptive text writing, writing approaches, the process-genre approach, the strengths and weaknesses of process-genre approach in teaching writing, and research hypothesis.

#### 2.1. Writing Skill

As the productive skill, writing is the activity to produce language in a written form. According to Byrne (1997:1), writing is the action of forming symbols, letter or combination of letters, then arranging them according to certain convention to form words and words arranged to form sentences. Writing has a close relationship with thinking process. In addition, Arndt and White (1992:3) argue that writing is far from being a simple matter of transcribing language into written symbols, but it is a thinking process of its own right.

However, writing needs the ability of the writer to organize and generate ideas to the reader in written form. Wingersky, et al (1999:4) say, "Writing is a process through which you discover, organize, and communicate your thoughts to a reader". More than organizing and generating ideas, Richard and Renandya (2003:303) state that writing is not only about organizing and generating ideas using appropriate choice of vocabulary, grammar, punctuation, but also turning the ideas into readable text.

In order to compose a good writing, Heaton (1990:135) explains five general skills of writing. The first is language use. It is the ability to write correct and appropriate sentences. The second is mechanical skill. It is the ability to use punctuation and spelling correctly. The next is treatment of content. This skill is the ability to think creatively and develop thought. Then, stylistic skill is the ability to manipulate sentences and paragraphs and use language effectively. The last skill is judgment skill. It is the ability to write an appropriate manner for a particular purpose with particular audience in mind, together with ability to select, organize, and order relevant information.

From the arguments above, it can be concluded that writing is the activity of delivering ideas in written from. It is about not only forming symbols to letter and so forth but also activating the thinking ability of the writer.

#### 2.2. Aspects of Writing

As a means of communication, students should be able to produce a piece of written product that can be understood by readers. It means that writing product should be readable so the readers can catch the message or information they read on a paper. To produce a good writing, students should consider about some aspects of writing. There are several aspects which need to be considered to enable students produce fluent and appropriate written English.

- 1. Mechanical problems with the script of English
- 2. Problems of accuracy of English grammar and lexis
- 3. Problems of relating the style of writing to the demands of a particular situation
- 4. Problems of developing ease and comfort in expressing what needs to be said.

Broughton, et al., (2003:116)

In addition, Heaton (1990:146) states that there are five aspects of writing skills namely content, organization, vocabulary, language use, and mechanics. In this research, the students' writing was assessed based on these five aspects.

#### 2.2.1. Content

Content is about the ideas containing messages or information a writer wants to deliver to readers. Hughes (1983:93) argues that content is the ability to use knowledge and understandable subject information, development thesis, relationship of many details relevance to the materials and topic. Thus, it can be said that content deals with the writer's purpose of writing.

#### 2.2.2. Organization

In order to share ideas, message or information in written product, the formulation of writing should be organized well. It deals with how the text is constructed. Furthermore, Harmer (2004:20) states that in order to have an accessible writing, a writer should consider about both cohesion and coherence of the writing. Cohesion is about the use of linking words in joining the ideas within and between sentences and paragraphs while coherence refers to the way in making all the sentences clearly connected with each other. In this case, students should compose a well organized and perfectly coherent text and also the composition of the text should contain complete generic structure of a descriptive text.

#### 2.2.3. Vocabulary

Students' mastery of vocabulary is the basic skill to be able to write. To make a good writing, a writer should have knowledge of words and the meaning. Richard and Renandya (2003:255) argue that vocabulary is a central component of language proficiency. Without vocabulary, learners often achieve less than their potential and may be discouraged from making use of language opportunities around them. Lack of vocabulary knowledge will result in lacking of meaningful communication. It might make a writer quite difficult to write because understanding words is the basic skill to be able to construct sentences.

#### 2.2.4. Language Use

To make an acceptable written product, structures of writing should be correct and logic. Composing the correct and logical sentences deal with the use of grammatical structures. Grammar is one of the components of language which measures the ability of the students in making a good structure of sentences. According to Knapp and Watkins (2005:32), "grammar is a name for the resource available to users of a language system for producing texts". It means that grammar is the way to help students produce correct and logical sentences to arrange them into readable text.

#### 2.2.5. Mechanics

Besides those aspects of writing above, mechanics is also an essensial part of writing. According to Heaton (1990:135), mechanical skill refers to the mastery of using correctly those convention peculiar in written language. The use of correct punctuation and capitalization helps readers understand more about the text.

#### 2.3. Descriptive Text Writing

The function of descriptive text is to describe places, person, or things. Boardman and Frydenberg (2008:19) note that descriptive paints a picture with words so that readers can catch in their mind the object or place which are describing. Furthermore, Kane (2000:351) states that description is about how something looks, sounds, and tastes. Mostly, describing is about visual experience, but it also deals with other kind of perceptions. Whatever sense it appeals to, descriptive writing is divided into two categories: objective description and subjective description. In objective description, writers record detail without making any personal perceptions. In subjective description, writers are free to interpret the detail for readers; they can use their personal feeling in describing something.

From those statements, it can be said that descriptive text is a text to describe something; it can be places, person or things. In describing something, writers can describe the object based on a visual experiences or a kind of perceptions.

However, in constructing a descriptive text, writers should consider about the generic structures and the language features. According to Gerot & Wignel (1994) cited in Mardiyah (2013:281-282), the generic structures of descriptive text consist of two, those are identification and description.

1. Identification : It is about identifying the object that will be described. Identification is usually stated in the first paragraph. It is to introduce readers what is going to be described in the next paragraph.

2. Description : The function of description is to describe parts, qualities or characteristic of the object being described in detail.

Knapp and Watkins (2005:98) mention some grammatical features of descriptive text, covering:

- 1. the use of present tense
- 2. the use of adjectives to add extra information to nouns and may be technical, everyday or literary, depending on the text.
- 3. personal and literary description generally deals with individual things or specific participant.

The following is the example of a descriptive text with the description of generic structures and its functions.

Elements	Functions	Texts
Identification	Identifying what is going	The Spring Garden Apartment
	to be described, in this case	Complex offers you and your
	is the Spring Garden	family country living at its
	Apartment.	best
Description 1	Describing the surrounding	Surrounded by beautiful
	and location.	woods and hills, Spring
		Garden is located ten miles
		outside the city but is only
		minutes downtown on the
		freeway.
Description 2	Describing the inside of the	Unfurnished two bedroom
	apartment; what each	apartments are available. Each
	apartment has and the	apartment has a dishwasher,
	possibility to take pets inside	central heating, air
	it.	conditioning, and laundry
		room. Children pets are
	<b>D</b>	welcome.
Description 3	Describing the existence	In addition, there are tennis
	of sports facilities and	and basketball courts, two
	parking area.	swimming pools, and a
		playground. There are two
		parking spaces for each
		apartment.

#### **Spring Gardens Apartment**

Rukmini (2009:185-186)

#### 2.4. Writing Approaches

In English Foreign Language (EFL) context, there are three common approaches in teaching writing. Those are product approach, process approach and genre based approach. It is stated by Badger and White (2000:153) that process and product approaches have been dominated much in EFL writing classroom, then genre based approach turn up in the last ten years. The followings are brief overview about those three approaches of teaching writing.

#### 2.4.1 Product Approach

Product approach sees writing on the written product rather than on the process of the writing itself. This statement is in line with Nordin and Mohammad's statement (2006:76) who said that generally the focus of such writing is on the written product rather than on how the learner should approach the process of writing. It is also supported by Hyland (2003:3) who states that product approach means writing a written product which is constructed from the grammatical and lexical knowledge, and writing development is considered to be the result of imitating and manipulating the model of text provided by the teacher. The main focus of this approach is on the linguistic accuracy rather than the ability of the students to write. That's why the activity of writing on product approach is started with vocabulary and grammar practices. Then as a result, students individually use the expressions and vocabulary they have learnt to produce their own text. As noted in Hyland (2004:3-4), there are four stages in applying product approach in teaching writing as follows.

- 1. Familiarization : Learners are taught certain grammar and vocabulary, usually through text
- 2. Controlled writing : Learners manipulate fixed patterns. Students practice writing using the expressions and vocabulary that they have learnt during the Familiarization stage
- 3. Guided Writing : Learners imitate a model of text
- 4. Free writing : Learners use the patterns they have developed to write an essay, a letter, and so forth.

#### 2.4.2. Process Approach

Product approach focus on the written product instead of the process of the writing, while process approach focus on how the text is written rather than the final product of the writing. In this approach, the emphasis is on linguistic skill such as planning and drafting, and there is much less emphasis on linguistic knowledge, such as knowledge about grammar and text structure (Badger and White, 2000:154). Moreover, Arndt and White (1991:5-6) argue that in process approach, the model of texts introduced by the teacher are used as the resource for further ideas rather than a model of mimicry.

Typically there are four stages in the process approach: pre-writing; drafting; revising; and editing. Prewriting is the activity of discovering and generating ideas. Drafting is the activity of composing the ideas into sentences and paragraph. Revising is the way to make the writing good by making changes to clarify the words and organization. The last is editing. It is the activity to checking and correcting the mechanical problems of the writing.

#### 2.4.3. Genre-based Approach

Genre based approach is the new approach in English Language Teaching (ELT). According to Hyland (2004:18), genre based approach refers to teaching learners how to make use of language patterns to achieve a coherent and purposeful composition. The focus of this approach is the students' understanding about the social context of the text.

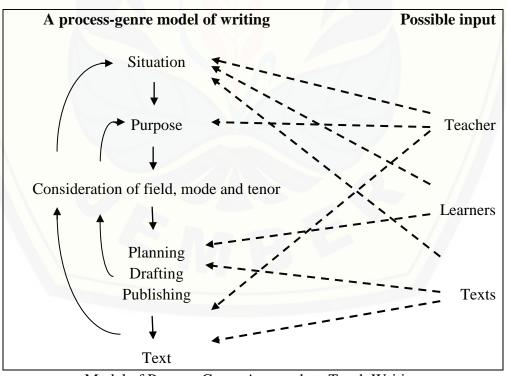
In teaching writing, applying genre-based approach consists of three stages. As stated in Hyland (2003:21), the three stages of genre-based approach are modeling of text; joint construction of text; and independent construction of text. Modeling of text is the stage where the students discuss and analyze the text structure, context and language. In the stage of joint construction of text, the students and teacher or student and students construct a text together. The last stage is independent construction of text where the activity is the students' independently writing a text.

#### 2.5. The Process-Genre Approach

The three approaches including product approaches, process approaches and genre-based approaches have been commonly used by teachers in teaching writing. Badger and White (2000) then proposed the combination of two approaches; process approach and genre-based approach, to be applied to teach writing. Process-genre approach is seen as an effective approach to teach writing because it enables students to write text in different genres. This statement is supported by Yan (2005:20) who states that process-genre approach allows students to learn the relationship between purpose and particular genre as they use the recursive processes of pre-writing, drafting, revision and editing.

#### 2.5.1 Procedures of Process-Genre Approach

The explanation of the stages in applying process genre approach is described as follows:



Model of Process-Genre Approach to Teach Writing

<sup>(</sup>Badger and White, 2000:159)

1. Defining the situation

This stage is important because learners will first be made aware that writing occurs in a social context and situation, and that a piece of writing has to achieve a certain purpose (Nordin & Mohammad, 2006:79). In this stage, a teacher gave a situation as the background knowledge for the students to know the text they are going to study. For instance, in a descriptive text, the teacher showed a picture of family, and then the teacher and students discussed about the description of the family based on the picture including the characteristics of the members of the family, the appearance of the members, etc. By providing the situation, students will know that they are going to study about descriptive text.

2. Determining the purpose

After knowing the situation, then it moved to determining the purpose. Badger and White (2000:155) state that the central aspect of the situation is purpose. Every genre has different purposes. This statement is also stated in (Badger & White, 2000:155) for different kinds of writing, or genres, such as letters of apology, recipes, description, explanation, and so on, are used to carry out different purposes. In this stage, teacher explained about the purpose and the social function of descriptive text used to describe persons, things or places.

3. Considering the genre

Nordin & Mohammad (2006:80) state that in this stage, learners have to relate the purpose of writing to the subject matter, the writer/audience relationship, and the mode or organization of the text. This approach allows learners to see how texts are written differently, according to their purpose, audience and message. In this case, students were given a model of descriptive text then the teacher explained about the organization of the text including generic structures and language features. This helped students understand well the way how the descriptive text is constructed. 4. Planning

In this case, students moved to the process of constructing a text. The first thing the students did was planning to write. This stage is similar to pre-writing activity. In pre-writing, there are several activities that can be used by students. Wingersky, et al (1999: 4-12) state that there are six activities in pre-writing as follows.

a) Talking

Talking is the simple way to start the writing process. Students can talk about subject that is going to be written with their classmates or teacher who can provide the inspiration to begin writing.

b) Free writing

Free writing is writing anything that comes to mind without considering the grammar, spelling and organization. Elbow (1980:14) found that free writing activity can help students learn simply to get on writing and not be held by worries about whether they use good words or right words.

c) Brainstorming

Brainstorming is writing words or phrases that occur spontaneously. Arndt and White (1992:18) state that brainstorming is the individual or group activity involves thinking quickly to produce as many ideas as possible in a given topic or problem.

d) Journal Writing

Journal writing is recording your daily thoughts or emotion in a notebook. This activity can help the students to emerge their ideas to write.

e) Reading

One of the pre-writing activities is reading. Reading anything that relates to the topic will easily help the students get inspiration to write.

f) Searching the internet

Another way to find resource information is internet. Students can access anything about the topic going to be written in it. However, because of the large variety of internet, it cannot be sure that all materials in it are reliable and validated (Wingersky, et al., 1999:12).

5. Drafting

After organizing the ideas in pre-writing activity, the students moved to write the first draft. Drafting can be done several times. According to Harmer (2004:5), draft is the first version of writing and it can be developed later. In this research, students wrote their first draft based on the outline that they did in pre-writing. Then, after writing the first draft, the teacher checked students' writing and gave feedback on it. Feedback can be given in several ways, such as teacher written feedback, teacherstudents conferencing, and peer feedback.

The most common forms of teacher's written feedbacks are commentary, marking, and rubric. Hyland (2003:178) notes that feedback to written text is essential for the development of writing skill. Moreover, Leki (1990) noted in Kim & Kim (2005:10) said that teacher's written feedback is still highly valued by writer, and many writers particularly favor their feedback on grammar.

Feedback can also be done through teacher-students conferencing. Kim & Kim (2005:10) said that the advantages of using this kind of feedback is students can be active to participate, ask questions, clarify meaning, and discuss their paper rather than passively accepting advice. Moreover, Hyland (2003:192) notes that conferencing has important advantages as it can supplement the limitations of one-way written feedback with opportunities for the teacher and the student to negotiate the meaning of a text through dialogue.

Another way to give feedback is by peer feedback. Peer feedback is said to provide a means of both improving writers' drafts and developing readers' understandings of good writing (Hyland, 2003:198). But in fact, EFL learners are mostly inexperienced in giving peer-feedback. It means that they may heavily focus on sentence level problems rather than content and organization. In this case, peer-feedback was not used in checking the students' writing.

In checking students' first draft, there was a teacher-students conferencing. Teacher gave feedback concerning the content and organization of the text. Based on the feedback given by teacher, students then made a revision on it. Wingersky, et al., (1999:15) state that revising means making changes to clarify words and organization. Moreover, they also stated that revising a text should be done in several times until the writer feel satisfied of the writing. It means that students can revise their writing in more than one times based on their satisfaction.

Then, before publishing a final text, there was a written feedback from the teacher where it gave a focus on grammar and mechanics used in the text. After giving written feedback, students were having proofreading and editing. Arndt and White (1992:174) note that proofreading and editing is the final correction of language before writing out the final version of the text. Proofreading is reading the whole text before it is published, while editing is about checking the spelling, punctuation, capitalization and grammar usage. In this case, students went through proofreading their writing and made some editing on their misspelling, wrong punctuation, capitalization, and grammar mistakes based on the feedback from the teacher.

6. Publishing

The last stage is publishing the text. In this case, the students' final writing was submitted to the teacher. The teacher then gave a score on the students' writing. Three of the students' results of writing which had the best scores were posted on the wall. This activity would motivate the students to become better writers.

### 2.6. The Strengths and Weaknesses of Process-Genre Approach in Teaching Writing

Applying process-genre approach to teaching writing has some strength. The strength of the process genre approach is that the students are not only knowing the process of writing as that in process approach but also knowing the purpose and the contextual situation of the text of their writing as that in genre-based approach (Kim & Kim, 2005:7). Besides, process-genre approach gives chances to students to revise and edit their writing before it is submitted to the teacher. During the process of writing, the students were facilitated by the teacher's help. Yan (2005:20) states that in this approach, the role of the teacher is guiding and working closely with students to encourage them, offering helpful feedback and suggestions.

On the other hand, applying process-genre approach also has a weakness. The main weakness of process genre approach is that, it takes more time to be applied. Process-genre approach is like combining the stages of genre approach and process approach where more activities are added to help students write effectively. That is why it actually needs more time to accomplish the whole stages. In this case, the researcher tried to organize the time well in every stage so that each stage could be done fully.

#### 2.7. The Research Hypothesis

Based on the research problem and the review of some related literature above, the research hypothesis was formulated as follows. There is a significant effect of using process-genre approach on the tenth grade students' descriptive text writing achievement at SMA Negeri 1 Pakusari.

#### **CHAPTER 3. RESEARCH METHODS**

This chapter discusses the research methods used in this research. It covers research design, area determination method, respondent determination method, operational determination the terms, data collection methods, and data analysis.

#### 3.1 Research Design

The purpose of this research was to investigate the effect of using processgenre approach on the tenth grade students' descriptive text writing achievement at SMA Negeri 1 Pakusari. Based on the aim of this research, the research design used in this research was quasi experimental research with post-test only control group design.

In this typical research design, the researcher used intact group because reassigning students randomly to the experimental and control groups may disrupt the schedule of classroom learning (Creswell, 2012:295). There were two groups in this research; experimental group and control group. The experimental group received process-genre approach as the treatment, while the control group received no treatment. The control group was taught by using product approach usually used to teach writing by the English teacher.

The design of this quasi-experimental research is illustrated in the following table:

Posttest-Only

Time

Control Group Design

Control Group	No Treatment	Posttest
Experimental Group	Experimental Treatment	Posttest

(Creswell, 2012:310)

Based on Creswell's design, this research follows procedures as described below.

- 1. Determining the experimental and the control groups by analyzing the students' previous scores of English midterm test to know the homogeneity of the population. The researcher used Levene test in analyzing the students' previous scores. The result of Levene text showed that the value of homogeneity variances was not significant (more than 0.05). It means that the population was homogenous. The researcher chose two classes randomly from the seven existing classes of the tenth grade students. After that the two classes selected were determined to be the experimental and control groups by using lottery.
- Giving treatment to the experimental group that was teaching writing by using process-genre approach. Then, the control group was taught by using product approach. The teaching learning process was done in two meetings. Each meeting took 90 minutes.
- 3. Administering writing post test to both groups (experimental and control groups) and analyzing the mean scores of post test by using independent sample t-test formula to find out the mean differences of both groups.
- Comparing the result of the post test to know the significance of using process-genre approach on the students' descriptive text writing achievement.
- 5. Drawing a conclusion to answer the research problem.

#### **3.2.** Area Determination Method

This research used purposive method in selecting the area of the research. In this research, the area chosen was SMA Negeri 1 Pakusari. There were some reasons in selecting SMA Negeri 1 Pakusari as the area of this research. The first was the headmaster of SMA Negeri 1 Pakusari had already given permission to the researcher to conduct the research. The second was the English teacher wanted to know the effectiveness of process-genre approach because he had never applied process-genre approach in teaching writing. From those reasons, the researcher chose SMA Negeri 1 Pakusari to be the area of this research.

#### **3.3. Respondent Determination Method**

#### 3.3.1. Population

The population of this research was the tenth grade students of SMA Negeri 1 Pakusari. There were seven classes and each class consisted of different number of students. Class X-1 had 32 students. Class X-3, X-4, X-5 and X-7 had 34 students each. Class X-2 and X-6 had 31 students each. Thus, the total population of grade ten was 230 students.

#### 3.3.2. Samples

Samples refer to a subgroup of the population that the researcher plans to study (Creswell, 2011:142). For determining the samples, the researcher chose two classes form the whole population by using cluster random sampling. The selection of groups, or clusters of subjects rather than individuals is called cluster random sampling (Frankel, et al. 2012:96). It means that cluster random sampling is a kind of sampling which the researcher chose from intact groups, not individually. From the two sample classes selected, one class became an experimental group and the other one became a control group.

Before selecting two classes for the samples, it should be ensured that the population is homogenous. For the sake of this, the researcher used the students' previous scores on English midterm test given by the English teacher to know the homogeneity of the population which was analyzed by using Levene test provided in SPSS Computing System as described below.

Table. 3.1. The Output of Levene Test.

#### **Test of Homogeneity of Variances**

Score

Levene Statistics	df1	df2	Sig.
1.951	6	223	.074

Based on the table above, it can be seen that the significance of the homogeneity of variances was 0,074 which was higher than 0.05. It means that the population of the students in class X-1 up to X-7 was homogeneous. Since the

population was homogeneous, the researcher chose two classes randomly and having a lottery to determine the experimental and the control groups. Through a lottery, X-1 was chosen as the experimental group and X-2 was chosen as the control group.

#### **3.4.** Operational Definitions of the Terms

#### 3.4.1. Process-Genre Approach

Process-genre approach is a combination of process approach and genrebased approach. This approach emphasizes the process of writing rather than only the product. In composing text, students used the stages of process-genre approach covering, defining the situation; determining the purpose; considering the genre, planning; drafting; and publishing.

#### 3.4.2. Product Approach

Product approach is a traditional approach where it focuses on the product of the students' writing instead of the process of writing. This approach has four stages namely familiarization; controlled writing; guided writing; and free writing.

#### 3.4.3. Descriptive Text

Descriptive text is a text with the function to describe things, places, or person. In this case, the students were taught descriptive text about persons. The students also learned about the generic structures and language features of a descriptive text. The generic structures of descriptive text are identification and description. Then, the language features of descriptive text are the use of specific participant, the use of simple present tense and adjectives.

### 3.4.4. Students' Descriptive Text Writing Achievement.

In this research, students' writing achievement referred to the result of the students' descriptive text writing. The aspects assessed in the students' descriptive text writing covered content, organization, vocabulary, language use, and mechanics.

#### 3.5. Data Collection Methods

According to Fraenkel, et al (2012:111) data refer to the kinds of information that researchers obtain on the subjects of their research. In this research, the data were collected by writing test

#### 3.5.1 Writing Test

Writing test was given to the students to measure their ability in writing. Students had a writing test after they received the treatment for the experimental group and no treatment for the control group.

In this research, the writing test focused on the students' ability in writing a descriptive text. The students were asked to write a descriptive text consisting of at least 60-80 words. In this writing test, the students were given the topic for their writing. The topic was about describing an idol. Thus, the students wrote a descriptive text about their idols. The time allocation of this writing test was 60 minutes.

In order to have a good writing test, the researcher had to consider about the validity and the reliability of test. According to Ary, et.al. (2010:225) validity is defined as the extent to which an instrument measured what is claimed to measure. This research established content validity in which the writing test was constructed based on *KTSP* for SMA/MA, that is, the students of the tenth grade were required to be able to produce a descriptive text as stated in the basic competence of writing below.

#### Kompetensi Dasar

12.2 Mengungkapkan makna dan langkah retorika dalam esei sederhana secara akurat, lancar dan berterima dalam konteks kehidupan sehari-hari dalam teks berbentuk *narrative, descriptive, dan news item.* 

Reliability means that the scores of the instrument are stable and consistent. Based on the kinds of scoring test, they are divided into two; objective test and subjective test. Objective test is a kind of tests that do not need any judgment from the scorer. Meanwhile, subjective test is a kind of test that needs judgment/ opinion/impression from the scorer. The answer of subjective test is usually in the form of sentences, paragraphs, or text/description including the essay type of test. In this research, the test used belongs to subjective test which was constructed in the form of essay.

In relation to reliability, the researcher applied inter-rater reliability. According to Weigle (2002:135) inter-rater reliability refers to the tendency of different raters to give the same scores to the same script. So, there were two raters involved in giving the scores. The first rater was the researcher and the second rater was the English teacher. The students' writing test sheets were copied to the researcher and the English teacher. Afterwards the two raters gave score to the students writing independently by using scoring rubric. The use of inter-rater reliability makes the scores of the test more reliable.

Regarding the scoring method, the researcher used analytical scoring method. According to Weigle (2002:114) analytic scoring provides more detail information about the students' writing skill because in analytical scoring, script are rated on several aspect of writing criteria rather than given a single score. It means that script of writing is scored separately based on certain aspects. In this research, there were five aspects to be evaluated covering content, organization, vocabulary, grammar and mechanics. The following is the analytical scoring rubric used in this research.

Writing Aspects	Scores	Category	Description		
	4	Very Good	All ideas in the sentences are relevant to the topic; the sentences contain a lot of supporting details to the main ideas.		
Content	3	GoodMost of the ideas in the sentences are relevent the topic; the sentences contain some support details to the main ideas.			
Content	2	Fair	Some ideas are relevant to the topic; the sentences contain few supporting details to the main ideas.		
	1	Poor	Limited number of ideas are relevant to the topic; the sentences contain very limited supporting details related to the main ideas.		
Organization 4 Very V		•	Well organized and perfectly coherent; the composition contains complete generic structure		

Table 3.2.	Writing	Scoring	Rubric
1 auto J.2.	VV IIIIIG	beoming	Rublic

			of descriptive text, namely identification and
			description.
	3	Good	Fairly well organized and generally coherent; the composition contains complete generic structures of descriptive text.
			Loosely organized; the composition only
2		Fair	contains one generic structure of descriptive text (one of the generic structure components is missing).
	1	Poor	Ideas disorganized, lack logical sequencing; the composition does not contain any generic structure of descriptive text (all of generic structure components are missing).
	4	Very	Very effective choice of words; no misuse of
	Т	Good	vocabulary and word forms
X7 1 1	3 Good		Effective choice of words; few misuse of vocabulary and word forms
Vocabulary	2	Fair	Less effective choice of words; some misuse of vocabulary, and word forms.
	1	Poor	Ineffective choice of words and a lot of misuse of vocabulary and words forms.
	4	Very Good	Good, no errors, full control of structure.
Grammar	3	Good	Few errors, good control of structure
	2	Fair	Many errors, fair control of structure
	1	Poor	Dominated by errors, no control of structure
	4	Very	No errors in spelling, punctuation, capitalization,
	4	Good	and paragraphing.
Machania	3	Good	Few errors in spelling, punctuation, capitalization, and paragraphing.
Mechanic	2	Fair	Frequent errors in spelling, punctuation, capitalization, and paragraphing.
	1	Poor	Dominated by errors in spelling, punctuation, capitalization, and paragraphing.
	<b>T</b> 1	from Cohor	

Taken from Cohen (1994). (in Megawati and Anugerahwati, 2012)

Based on the scoring rubric above, the score for assessing the students' descriptive text is within the range 1- 4 where 1 is the minimum score and 4 is the maximum score. The minimum score gained is 1 for each component of writing assessed, so the total converted score obtained from each aspect is 25. Meanwhile, the maximum score gained is 4, therefore, the total converted score obtained from each aspect is also different where 30% for content, 20% for organization, 20% for vocabulary, 20% for grammar, and 10% for mechanics. From the proportion of the scoring for each

aspect, it can be seen that content has the highest score and mechanic has the lowest score. The reason is that content is the most important aspect of writing for the students of senior high school while mechanic has already been known by the students since elementary school. It is in line with Hughes's statement that it would not necessary for testing at an elementary level, where control of mechanics might be considered more important than the other aspects (2003:103). However, the formula for obtaining the score of each aspects and the table of score conversion are as follows.

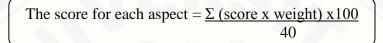


Table 3.3. Score Conversion

Writing Aspects	Weight	Score	Converted Score
		4	30
Content	3	3	22.5
		2	15
		1	7.5
		4	20
Organization	2	3	15
		2	10
		1	5
		4	20
Vocabulary	2	3	15
		2	10
		1	5
		4	20
Grammar	2	3	15
		2	10
		1	5
		4	10
Mechanic	1	3	7.5
		2	5
		1	2.5

#### 3.6. Data Analysis

In this research, the data collected from writing test was analyzed by using independent sample t-test provided in SPSS Computing System with 5% significance level. Independent sample t-test was used to compare the mean scores

of two independent groups; the experimental and the control groups. Therefore, it was used to know whether the result of the post-test in the experimental group that received the treatment and the control group that received no treatment had significant effect or not. The following was the formula of t-test.

$$t = \frac{M_{x} - M_{y}}{\sqrt{\left[\frac{\sum X_{x}^{2} + \sum X_{y}^{2}}{n_{x} + n_{y} - 2}\right]\left[\frac{1}{n_{x}} + \frac{1}{n_{y}}\right]}}$$

- Mx Mean of post-test on the experimental group
- My : Mean of post-test on the control group
- $_{\rm Xx}$  Individual score deviation of  $M_x$
- <sup>xy</sup> Individual score deviation  $M_y$
- Nx The number of students in the experimental group
- <sub>Ny</sub> The number of students in the control group

(Arikunto, 2013:354)

#### **CHAPTER 5. CONCLUSION AND SUGGESTION**

This chapter presents the conclusion of this research and the suggestions for the English teacher, the students, and the other researchers.

#### 5.1. Conclusion

Based on the result of hypothesis testing and discussion on the previous chapter, it can be concluded that the use of process-genre approach has a significant effect on the students' descriptive text writing achievement at SMA Negeri 1 Pakusari. It indicated from the students' mean score on post-test. It showed that the students who were taught by using process-genre approach got a better score than the students in control group who did not receive process-genre approach. It can be seen from the mean score of the post-test. The mean score of post-test in experimental group was 71.2742 while the mean score of control class was 63.2581. In addition, based on the sig. value of independent sample t-test, the significance value was 0.042 (lower than 0.05). It means that there was a significant effect of using process-genre approach on the tenth grade students' descriptive text writing achievement at SMA Negeri 1 Pakusari.

#### 5.2. Suggestion

Since the use of process-genre approach has a significant effect on the students' descriptive text writing achievement at SMA Negeri 1 Pakusari, this approach can be used as a practical way in teaching writing. Thus, some suggestions are proposed to the following people.

#### 5.2.1. The English Teacher

Considering the effectiveness of process-genre approach in teaching writing, it is suggested to the English teacher of SMA Negeri 1 Pakusari to use this approach in teaching writing. The activities of process-genre approach can gain the students' enthusiasm in following the teaching and learning process.

#### 5.2.2. The Students

The students of SMA Negeri 1 Pakusari are expected to be accustomed using process-genre approach in their writing. This approach enables them to understand the process of writing as well as the genre of the text.

### 5.2.3. The Future Researchers

Hopefully, the results of this research can be used as a reference by future researchers who will conduct a research dealing with the use of process-genre approach to teach writing using different research design on a classroom action research by improving students' writing ability through process-genre approach



#### REFERENCES

- Arikunto, S. (2013). *Prosedur Penelitian Suatu Tidakan Praktik*. Jakarta: PT Rieneka Cipta
- Ary, D., Jacobs, L. C., & Sorensen, C. K. (2010). Introduction to Research in Education (8<sup>th</sup> edition). Belmont: Nelson Education.Ltd
- Badger, R. & White, G.(2000). A process-genre approach to teaching writing. *ELT Journal*, 54(2), 153-160. Oxford: Oxford University Press.
- Babalola. H. A. L. (2012). Effects of process-genre based approach on the written English performance of computer science students in Nigerian Polytechnic. *Journal of Education and Practice*, 3, 1-6
- Broadman, C. A., & Frydenberg, J. (2008). Writing to communicate: Paragraphs and essays (3<sup>rd</sup> Edition). New York: Person Education.Inc
- Broughton, G., Brumfit, C., Flavell, R., Hill, P., & Pincas, A. (2003). *Teaching English as a Foreign Language* (2<sup>nd</sup> Edition). New York: Taylor & Francis e-Library
- Brown, H. D. (2001). *Teaching by Principles: An Interactive Approach to Language Pedagogy* (2<sup>nd</sup> Edition). New York: Longman
- Byrne, D. (1997). Teaching Writing Skill. Singapore: Longman Group
- Creswell, J. W. (2012). Educational research: Planning, Conducting and Evaluating Quantitative and Qualitative Research (4<sup>th</sup> Edition). London: Pearson Education.
- Depdiknas. 2006. Kurikulum Tingkat Satuan Pendidikan (KTSP) Mata Pelajaran Bahasa Inggris untuk SMA/MA. Jakarta: Depdiknas.
- Elbow, P. (1980). Writing with Power: Techniques for Mastering the Writing Process. New York: Oxford University Press.Inc
- Fraenkel, J. R., Wallen, N. E. & Hyun, H. H. (2012). How to Design and Evaluate Research and Education (8<sup>th</sup> Edition). Boston: McGraw-Hill Companies, Inc.
- Harmer, J. (2002). *The Practice of English Language Teaching (4<sup>th</sup> Edition)*. Harlow: Longman.Inc.
- Harmer, J. (2004). How to Teach Writing. Harlow: Pearson Education

Heaton, J.B. (1990). Writing English Language Test. Hongkong: Longman Group.

- Hughes, A. (1983). *Testing for Language Teachers*. Cambridge: Cambridge University Press
- Hyland, K. (2003). *Second Language Writing*. Cambridge: Cambridge University Press.
- Kane, Thomas S. (2000). *The Oxford Essential Guide to Writing*. New York: Oxford University Press.
- Kim, Y., & Kim, J. (2005). Teaching Korean university writing class: Balancing the process and the genre approach. *Asian EFL Journal*, 7(2), 69-90.
- Knapp, P. and Watkins, M. (2005). *Genre, text, grammar: Technologies for Teaching and Assessing Writing.* Sydney: University of New South Wales Press
- Langan, J. (2008). *College Writing Skills with Readings: (Seventh Edition)*. New York: McGraw-Hill Higher Education
- Mardiyah, D (2013). The second grade students' ability in writing descriptive text at SMA N 1 Caduang. *Journal of English Language Teaching*. Vol 1, No 2, March 2013.
- Megawati, F. & ANugerahwati, M. (2012). Comic strips: A study on the teaching writing narrative texts to Indonesian EFL students. *TEFLIN Journal, Volume 23, Number 2, July 2012.*
- Nordin, S. & Mohammad, M. (2006). The best of two approaches: Process-genre approach to teaching writing. *The English Teacher*, 35, 75-85.
- Reonal, A.M. (2015). Process-genre approach in teaching expository writing in secondary ESL classes. *International Journal of Social Science and Humanities Research*. Vol. 3, Issue 3, pp: (187-191)
- Richard, J., & Renandya, W. (2002). *Methodology in Language Teaching: An Anthology of Current Practice*. Cambridge: Cambridge University Press.
- Rukmini, D. (2009). Model written texts in the recommended senior high school English textbooks. *TEFLIN Journal*, Vol 20, No 2, August 2009.
- Sarala, T., Rahim, A., & Ismail, F. (2014). Comparative analysis of process versus product approach of teaching writing in Malaysian schools: Review of literature. *Middle-East Journal of Scientific Research*, 22(6): 789-795. Universiti Tenologi Malaysia
- Weigle, S.C. (2002). Assessing Writing. Cambridge: Cambridge University Press.

White, R., & Arndt, V. (1992). Process Writing. Harlow: Longman

- Wingersky, J., Jan, B., Balogh, H., & Diana (1999). Writing Paragraphs and *Essays. Integrating Reading, Writing, and Grammar.* Belmont: Wadesworth Publiching Co.
- Yan, G. (2005). A process-genre model for teaching writing. *English Teaching Forum*, 43(3): pp. 18-26.



### Appendix A

### **RESEARCH MATRIX**

Title	Problems	Variables	Indicators	Data resources	Research method	Hypothesis
The Effect of Using Process- Genre Approach on the Tenth Grade Students' Descriptive Text Writing Achieveme nt at SMA Negeri 1 Pakusari.	Is there any significant effect of using process-genre approach on the tenth grade students' descriptive text writing achievement at SMA Negeri 1 Pakusari?	<ul> <li>Independent Variable Teaching descriptive writing by using process-genre approach</li> <li>Dependent Variable The students' descriptive text writing achievement</li> </ul>	<ul> <li>Teaching descriptive writing by applying process-genre approach. The stages are: <ul> <li>Defining the situation</li> <li>Determining the purpose of the text</li> <li>Considering the genre of the text</li> <li>Planning to write</li> <li>Drafting</li> <li>Publishing the text (<i>Badger and White</i>, 2000)</li> </ul> </li> <li>The students' scores of writing achievement covering: <ul> <li>Content</li> <li>Organization</li> <li>Vocabulary</li> <li>Language Use</li> <li>Mechanics (<i>Heaton</i>, 1991:146)</li> </ul> </li> </ul>	Respondent: The tenth grade students of SMA Negeri 1 Pakusari Informant: The English Teacher of the tenth grade of SMA Negeri 1 Pakusari. Document: The names of the research respondents (the experimental group and the control group)	<ol> <li>Research Design         <ul> <li>Quasi Experimental Design</li> </ul> </li> <li>Area Determination Method         <ul> <li>Purposive Method</li> </ul> </li> <li>Respondent Determination Method         <ul> <li>Cluster Random Sampling</li> </ul> </li> <li>Data Collection Methods         <ul> <li>Writing Test</li> </ul> </li> <li>Data Analysis         <ul> <li>Independent sample t-test of SPSS computing system</li> </ul> </li> </ol>	The use of process-genre approach has a significant effect on the tenth grade students' descriptive text writing achievement at SMA Negeri 1 Pakusari.

### Appendix B

No.	Activities	Date	Time
1.	Analyzing students' previous scores	04 <sup>th</sup> May 2016	
2.	Meeting 1 (Control group)	07 <sup>th</sup> May 2016	07.00 - 08.30
3.	Meeting 1 (Experimental group)	09 <sup>th</sup> May 2016	10.15 – 11.45
4.	Meeting 2 (Control group)	11 <sup>th</sup> May 2016	12.00 - 13.30
5.	Meeting 2 (Experimental group)	12 <sup>th</sup> May 2016	08.30 - 10.00
6.	Post-test (Control group)	13 <sup>th</sup> May 2016	09.30 - 10.30
7	Post-test (Experimental group)	13 <sup>th</sup> May 2016	07.30-08.30

### The Schedule of the Research

### Appendix C

### The Names of the Students

### Experimental Group

Control Group

Aan Jaya Septiawan
Agung Aprilianto
Agung Prasetyo
Ayu Safitri
Dafit Kuswara
Dani Satrio Adi
Dita Ayu Aisyah
Esty Yulia Damayanti
Evita Ayu Triana
Febby Imelda Nur Safitri
Febi Tartila
Georgeo Yanuar Krisna Pamungkas
Husnul Huluki
Ica Putri Nadeliya
Izza Afkarina
Karina Oktaviani Agustin
Maulida Aiza Berlian
Maximilian Marhendra Rajasa
Melina Dwi Yanti
Mirza Magfira
Mohammad Deni
Muhammad Milam Trijayanto
Nadirra Praticia Ramadhany
Reza Dwi Milenia
Riza Oktafiani
Sa`Adah Rahmatul Ummah
Safifin Ni`Mah
Saiful Rizal
Tarisa Febriyanti
Vita Nofianti
Wahyu Dwi Rachmatullah
Deva Zulvian Absony

1.	Achmad Efendi					
2.	Adinda Oktavia Putri					
3.	Adinda Vinsia Talia Nabellagosa					
4.	Arvandi Dwi Mileniawan					
5.	Bagus Hidayah					
6.	Dela Febriansyah					
7.	Derbyra Syahyuning Utami					
8.	Faike Nurdiana					
9.	Fiqri Dwi Kurnianto					
10.	Gede Yoga Setyawan					
11.	Ifa Rahayu					
12.	Kurniawan Dwi Prasetyo					
13.	Laelatul Munawaroh					
14.	Maharani Diah Putri					
15.	Mailida Fitria Handayani					
16.	Mita Sari					
17.	Mita Zahrofil Ulum					
18.	Moch. Febri Jaelani					
19.	Muhammad Fajar Agung Pribadi					
20.	Muhammad Feno Apriliyanto					
21.	Muhammad Yusuf Belo Pamungkas					
22.	Novilia Garnis Aning Hiun					
23.	Nur Aini					
24.	Patria Retno Wiyati					
25.	Riski					
26.	Riwella Nanda Urbaning Putri					
27.	Salva Aribah Rohmah					
28.	Samsul Ma`Arif					
29.	Syamsara Tafifa Arifina Hafsah					
30.	Wildatul Firdausiyah					
31.	Yuniskawati					

### Appendix D

No.	X-1	X-2	X-3	X-4	X-5	X-6	X-7
1.	74	75	78	81	43	77	77
2.	74	74	78	77	79	80	79
3.	75	88	78	79	79	76	80
4.	77	80	79	77	82	79	78
5.	75	75	80	81	79	79	80
6.	80	77	76	80	81	77	79
7.	85	77	78	81	80	78	78
8.	76	88	78	80	79	81	79
9.	80	75	78	79	79	80	80
10.	75	88	80	80	80	80	80
11.	75	78	79	73	82	85	78
12.	85	77	77	82	79	78	80
13.	77	73	78	77	81	80	79
14.	85	90	77	77	79	79	79
15	72	76	80	83	81	80	79
16.	87	75	79	63	76	78	80
17.	81	87	82	82	80	80	80
18.	79	76	76	78	79	78	79
19.	80	73	76	80	79	72	78
20.	82	75	78	77	81	73	85
21.	75	74	81	81	80	80	30
22.	87	76	80	79	82	79	80
23.	90	79	80	82	79	80	80
24.	80	82	83	83	80	80	80
25.	76	77	82	81	80	78	79
26.	82	77	77	51	80	72	85
27.	90	81	77	80	79	79	90
28.	74	73	76	85	80	79	78
29.	76	84	80	80	79	81	79
30.	82	84	81	83	79	80	78
31.	74	81	80	80	79	79	79
32.	74		78	79	80		80
33.			78	80	80		87
34.			79	80	79		78

**Students Previous Scores on English Mid-term Test** 

### Appendix E

### **LESSON PLAN 1**

School	: SMA Negeri 1 Pakusari
Subject	: English
Class	: X
Language skill	: Writing
Material	: Descriptive text
Time allocation	: 2 x 45 minutes

### I. Standard Competence

12. Mengungkapkan makna dalam teks tulis fungsional pendek dan esei sederhana berbentuk narrative, descriptive, dan news item dalam konteks kehidupan seharihari.

### **II. Basic Competence**

12.2 Mengungkapkan makna dan langkah retorika dalam esei sederhana secara akurat, lancar dan berterima dalam konteks kehidupan sehari-hari dalam teks berbentuk *narrative, descriptive,* dan *news item* 

### **III. Indicator(s)**

- A. Process
- Mentioning the purpose and the social function of descriptive text
- Mentioning the generic structures and language features of descriptive text
- B. Product
- Writing a descriptive text about "my family"

### **IV. Learning Objective(s)**

- A. Process
- The students are able to mention the purpose and the social function of descriptive text correctly.
- The students are able to mention generic structure and language features of descriptive text correctly.

- B. Product
- The students are able to write a descriptive text about "my family" correctly.

### V. Learning Material

Descriptive Text

### VI. Approach/Method

Experimental Group : Process-Genre Approach

Control Group : Product Approach

### **VII. Learning Activity**

Experimental Group	Time	Control Group	Time
Greeting	2'	Greeting	2'
1. <u>Set Induction</u>	5'	1. <u>Set Induction</u>	5'
1.1. Defining the situation			
- Giving motivation by showing a		- Giving motivation by showing a	
picture of Family		picture of Family	
- Asking some leading questions		- Asking some leading questions	
related to the picture as follows:		related to the picture as follows:	
1. What picture is it?		1. What picture is it?	
2. How many members are there on		2. How many members are there on	
the picture?		the picture?	
3. Who are they?		3. Who are they?	
4. How does father look like?		4. How does father look like?	
5. How is the mother's appearance?		5. How is the mother's appearance?	
6. How is the son's appearance?		6. How is the son's appearance?	
7. How is the daughter's		7. How is the daughter's	
appearance?		appearance?	
- Stating the objectives		- Stating the objectives	
2. <u>Main Activity</u>		2. <u>Main Activity</u>	
2.1. Determining the purpose	2'	2.1. Familiarization	15'
- Distributing a descriptive text		- Distributing a descriptive text entitled	
entitled "My Family"		"My Family"	
- Telling the students about the		- Giving explanation about generic	

purpose and social function of		structures and grammatical features	
descriptive text		used on the descriptive text	
		(emphasize on the explanation of	
		simple present tense and adjectives)	
		- Asking students to write difficult	
		words they don't understand on the	
		text and together find the meaning.	
2.2. Considering the genre	20'	2.2. Controlled Writing	20'
- Explaining the generic structures and		- Distributing the worksheet (enclosed)	
the language features of descriptive		- Assigning students to apply	
text		vocabulary and tenses they have learnt	
- Distributing worksheet to be filled		on the familiarization stage in	
by the students (enclosed)		sentence writing.	
		- Together with the students, discussing	
		the answer of the task.	
2.3. Planning	10'	2.3. Guided Writing	20'
- Assigning students make an outline		- Distributing a picture of "Family"	
about what they are going to write		- Asking the students to make a	
based on the topic given.		descriptive text based on the picture	
		given referring to the model of the	
		text.	
2.4. Drafting	25'	2.4. Free-writing	25'
- Having students to make the first		- Assigning the students to make a	
draft of descriptive text based on the		descriptive text about their family	
outline they made.		- Asking them to submit their work to	
		teacher	
2.5. Revising, Editing and	20'		
Proofreading			
- Giving feedback by conducting			
teacher-students conference dealing			
with content and organization of the			
text			
- Having the students to revise their			

first draft based on feedback they			
got.			
- Giving a written feedback focusing			
on grammar and mechanic used in			
the text			
- Based on the written feedback,			
having students to edit the draft.			
- Asking students to have			
proofreading to make sure that the			
draft is ready to be published.			
2.6. Publishing	3'		
- Assigning students to submit their			
writing to the teacher.			
3. Post-activities	3'	3. <u>Post-activities</u>	3'
- Making conclusion/reviewing the		- Making conclusion/reviewing the	
given materials		given materials	
- Parting the students		- Parting the students	

### VIII. Media and sources

Media	: - Picture of "Family"
	- Dictionary
Sources	: - English Textbook (Be Smart in English)
	- Internet
IX. Ass	essment

Technique	: Writing assignment
Instrument	: "Write a descriptive text about your family!"

Writing Aspect	Score	Category	Description
	4	Very Good	All ideas in the sentences are relevant to the topic; the sentences contain a lot of supporting details to the main ideas.
Content	3	Good	Most of the ideas in the sentences are relevant to the topic; the sentences contain some supporting details to the main ideas.
	2	Fair	Some ideas are relevant to the topic; the sentences contain few supporting details to the main ideas.
	1	Poor	Limited number of ideas are relevant to the topic; the sentences contain very limited supporting details related to the main ideas.
	4	Very Good	Well organized and perfectly coherent; the composition contains complete generic structure of descriptive text, namely identification and description.
Organization	3	Good	Fairly well organized and generally coherent; the composition contains complete generic structures of descriptive text.
	2	Fair	Loosely organized; the composition only contains one generic structure of descriptive text (one of the generic structure components is missing).
	1	Poor	Ideas disorganized, lack logical sequencing; the composition does not contain any generic structure of descriptive text (all of generic structure components are missing).
	4	Very Good	Very effective choice of words; no misuse of vocabulary and word forms
V h l	3	Good	Effective choice of words; few misuse of vocabulary and word forms
Vocabulary	2	Fair	Less effective choice of words; some misuse of vocabulary, and word forms.
	1	Poor	Ineffective choice of words and a lot of misuse of vocabulary and words forms.
	4	Very Good	Good, no errors, full control of structure.
G	3	Good	Few errors, good control of structure
Grammar	2	Fair	Many errors, fair control of structure
	1	Poor	Dominated by errors, no control of structure
	4	Very Good	No errors in spelling, punctuation, capitalization, and paragraphing.
	3	Good	Few errors in spelling, punctuation, capitalization, and paragraphing.
Mechanic	2	Fair	Frequent errors in spelling, punctuation, capitalization, and paragraphing.
	1	Poor	Dominated by errors in spelling, punctuation, capitalization, and paragraphing.

### Writing Scoring Rubric:

Note : The proposition of content is 30%, organization is 20%, vocabulary is 20%, grammar is 20 % and mechanic is 10%.

The score for each aspect =  $\frac{\sum (\text{score x weight}) \times 100}{40}$ 

The Score Conversion:

Writing Aspects	Weight	Score	Converted Score
		4	30
Content	3	3	22.5
		2	15
		1	7.5
		4	20
Organization	2	3	15
		2	10
		1	5
		4	20
Vocabulary	2	3	15
		2	10
		1	5
		4	20
Grammar	2	3	15
		2	10
		1	5
		4	10
Mechanic	1	3	7.5
		2	5
		1	2.5

Jember,

2016


The Researcher

Diah Akmaliah

120210401011

### **Materials**

1. The picture for defining situation (in experimental group) and set induction (in control group)



Source : https://www.pinterest.com/explore/family-posing

### 2. Descriptive Text

Descriptive text is a text to describe something; it can be places, persons or things.

- Social function : To describe a person, a thing or a place
- Generic Structures
  - 1. Identification

Identifying the thing that is going to be described

٠

2. Description

Describing the things in parts, qualities and its characteristic

- Language features
  - 1. Focusing on specific participant
  - 2. Using simple present tense
  - 3. Using Adjectives

### 3. Simple Present Tense

Simple present tense is a pattern used in a sentence to indicate that something happens all the time/repeatedly, or that something is true in general.

- The pattern in simple present tense:
- (+) I / you / they / we + V1

He / she / it + V1 (s/es)

Examples : I <u>work</u> for five hours everyday

He goes to church every Sunday morning

(-) I / you / they / we + do not

He / she / it + does not

Examples : They <u>do not go</u> to the meeting

She does not go to work on Sunday

(?) Do + I / you / they / we + V1

Does + He / she / it + V1

Examples : <u>Do</u> you <u>go</u> to work on Sunday?

Does he come to your house every morning?

• The use of "be" in simple present tense

(+) I + am + Complement

He / she / it + is + complement

You / they / we + are + complement

Examples : I <u>am</u> a senior high school student

### He is the winner of this competition

You are my best partner

(-) I + am not + Complement

He / she / it + is not + complement

You / they / we + are not + complement

Example : I <u>am not</u> a senior high school student

He is not the winner of this competition

You are not my best partner

(?) Are + you / they / we + complement

Is + he / she / it + complement

Example : <u>Are you</u> a doctor?

Is he an English teacher of grade ten?

Additional material:

Complement : Adjective, Noun, Adverb

#### **Students Worksheet**

Read the text below!

### MY FAMILY

My name is Joan. I am 18 years old. Here, I will describe my beloved family. My family has four members: those are, my sister, my father, my mother, and I.

My mother is 47 years old. Her name is Mary. She has a thin face, long blond hair and beautiful brown eyes. Her body is slim and tall. She is very good looking.

My father, Peter, is 5 years older than my mother. He is 52. In spite of his age he still has black hair, with several grey hairs. He has bright blue eyes. He is quite tall but a bit shorter than me. He is very hard working. He is working in a travel company. He can even make a dinner when my mother is outside. His cooking and his meals are always very tasty as well as my mothers'.

Next is my sister, Bella. She is 22. She also has red hair and green eyes. She has long wavy hair. She is definitely shorter than I am. Right now she is studying English and also knows Arabic and Mandarin. I want to be as smart as she is.

They all, except me, speak Sundanese very well, because we were living in Bandung for 5 years. My sister has been going to primary school there. Unfortunately I was only 3 when we were leaving to Jakarta, so I can't speak Sundanese. Now we are happily living in Jakarta.

Source : http://www.englishindo.com/2012/03/simple-descriptive-text-examples.html#ixzz44DUk20Zq

(Experimental Group)

Task 1 (Pair Work)

Answer the following questions based on the text correctly.

- 1. What kind of text is the text above?
- 2. What is the purpose of the text?
- 3. What tense is used in the text above?
- 4. Mention 5 adjectives used in the text above?
- 5. Who is the writer's name?

### Answer Key

- 1. Descriptive text
- 2. The purpose of the text is to describe my family
- 3. It uses simple present tense
- 4. Beautiful, old, tall, bright, long, etc.
- 5. The writer's name is Joan.

### Task 2

Identify the generic structures of the text above, and write them down.

Generic Structures	Function	Sentence
Identification		

Description	

Task 3 (Individual Work)

Make an outline of the text based on the topic you are going to write. (The topic is about describing your family)

Task 4 (Individual Work)

After making the outline, write your descriptive text about your family.

### (Control Group)

Task 1. (Individual Work)

Find 3 nouns, 3 verbs and 3 adjectives in the text of "My Family".

Noun	Verb	Adjective
	I EKS	

### Task 2. (Individual Work)

Make a sentence of each word you have found on the list above. (In simple present tense)

Example	: Beautiful (Adj)	$\rightarrow$	She is a beautiful girl.
---------	-------------------	---------------	--------------------------

Task 3. (Individual Work)

Write a descriptive text about the picture below referring to the model of the text.



Task 4. (Individual Work)

Write a descriptive text about your family.

### Appendix F

### **LESSON PLAN 2**

School	: SMA Negeri 1 Pakusari
Subject	: English
Class	: X
Language skill	: Writing
Material	: Descriptive text
Time allocation	: 2 x 45 minutes

### I. Standard Competence

12. Mengungkapkan makna dalam teks tulis fungsional pendek dan esei sederhana berbentuk narrative, descriptive, dan news item dalam konteks kehidupan seharihari.

#### **II. Basic Competence**

12.2 Mengungkapkan makna dan langkah retorika dalam esei sederhana secara akurat, lancar dan berterima dalam konteks kehidupan sehari-hari dalam teks berbentuk *narrative, descriptive,* dan *news item* 

### **III.Indicator(s)**

- A. Process
- Mentioning the purpose and the social function of descriptive text
- Mentioning the generic structures and language features of descriptive text
- B. Product
- Writing a descriptive text about the students' best friend

### **IV. Learning Objective(s)**

- A. Process
- The students are able to mention the purpose and the social function of descriptive text correctly.

- The students are able to mention generic structures and language features of descriptive text correctly.
- B. Product
- The students are able to write a descriptive text about their best friend correctly.

### V. Learning Material

Descriptive Text

### VI. Approach/Method

Experimental Group : Process-Genre Approach

Control Group : Product Approach

### **VII. Learning Activity**

Experimental Group	Time	Control Group	Time
Greeting	2'	Greeting	2'
1. Set Induction	5'	1. <u>Set Induction</u>	5'
1.1. Defining the situation			
- Having questions and answer about		- Having questions and answer about	
the topic with the students (the topic		the topic with the students (the	
that will be discussed is describing		topic that will be discussed is	
best friend)		describing best friend)	
- Giving motivation by showing a		- Giving motivation by showing a	
video of "My Best friend"		video of "My Best friend"	
- Stating the objectives		- Stating the objectives	
2. <u>Main Activity</u>		2. <u>Main Activity</u>	
2.1. Determining the purpose	2'	2.1. Familiarization	15'
- Distributing a descriptive text		- Distributing text entitled "My Best	
entitled "My Best Friend"		Friend"	
- Telling the students about the		- Reviewing the generic structures and	
purpose and social function of		grammatical features used on the	
descriptive text		descriptive text (emphasize on the	
		explanation of simple present tense	
		and adjectives).	
		- Asking students to write difficult	

	202	words they don't understand on the text and together find the meaning.	202
<ul> <li>2.2. Considering the genre</li> <li>Reviewing the generic structures and the language features of descriptive text</li> <li>Distributing worksheet to be filled by the students (enclosed)</li> </ul>	20'	<ul> <li>2.2. Controlled Writing</li> <li>Distributing worksheet (enclosed)</li> <li>Assigning students to apply vocabulary and tenses they have learnt on the familiarization stage in sentence writing.</li> <li>Together with the students, discussing the answer of the task.</li> </ul>	20'
<ul> <li>2.3. Planning</li> <li>Assigning students to make an outline about what they are going to write based on the topic given.</li> </ul>	10'	<ul> <li>2.3. Guided Writing</li> <li>Assigning students to write a descriptive text based on the picture given with the guided questions.</li> </ul>	20'
<ul> <li><b>2.4. Drafting</b></li> <li>Having students to make the first draft of descriptive text based on the outline they made.</li> </ul>	25'	<ul> <li>2.4. Free-writing</li> <li>Assigning the students to make a descriptive text about their best friend</li> <li>Asking them to submit their work to teacher</li> </ul>	25'
<ul> <li>Jeff Service Service</li></ul>	20'		

having students to edit the draft.			
- Asking students to have			
proofreading to make sure that the			
draft is ready to be published.			
2.6. Publishing	3'		
- Assigning students to submit their			
writing to the teacher			
3. Post-activities	3'	3. Post-activities	3'
- Making conclusion/reviewing the		- Making conclusion/reviewing the	
given materials		given materials	
- Parting the students		- Parting the students	

### VIII. Media and sources

Media : - Picture of "My Best Friend"

- Power point presentation
- Dictionary

Sources : - English Textbook (Be Smart in English)

- Internet

### IX. Assessment

Technique	: Writing assignment
Instrument	: "Write a descriptive text about your best friend!"

### Writing Scoring Rubric:

Writing Aspect	Score	Category	Description	
	4	Very Good	All ideas in the sentences are relevant to the topic; the sentences contain a lot of supporting details to the main ideas.	
Content	3	Good Most of the ideas in the sentences are relevant topic; the sentences contain some supporting to the main ideas.		
	2	Fair	Some ideas are relevant to the topic; the sentences contain few supporting details to the main ideas.	

	1	Poor	Limited number of ideas are relevant to the topic; the sentences contain very limited supporting details related to the main ideas.	
Organization -	4	Very Good	Well organized and perfectly coherent; the composition contains complete generic structure of descriptive text, namely identification and description.	
	3	Good	Fairly well organized and generally coherent; the composition contains complete generic structures of descriptive text.	
	2	Fair	Loosely organized; the composition only contains one generic structure of descriptive text (one of the generic structure components is missing).	
	1	Poor	Ideas disorganized, lack logical sequencing; the composition does not contain any generic structure of descriptive text (all of generic structure components are missing).	
	4	Very Good	Very effective choice of words; no misuse of vocabulary and word forms	
Vessbulery	3	Good	Effective choice of words; few misuse of vocabular and word forms	
Vocabulary -	2	Fair	Less effective choice of words; some misuse of vocabulary, and word forms.	
	1	Poor	Ineffective choice of words and a lot of misuse of vocabulary and words forms.	
	4	Very Good	Good, no errors, full control of structure.	
	3	Good	Few errors, good control of structure	
Grammar	2	Fair	Many errors, fair control of structure	
	1	Poor	Dominated by errors, no control of structure	
Mechanic -	4	Very Good	No errors in spelling, punctuation, capitalization, and paragraphing.	
	3	Good	Few errors in spelling, punctuation, capitalization, and paragraphing.	
	2	Fair	Frequent errors in spelling, punctuation, capitalization, and paragraphing.	
	1	Poor	Dominated by errors in spelling, punctuation, capitalization, and paragraphing.	

Note : The proposition of content is 30%, organization is 20%, vocabulary is 20%, grammar is 20 % and mechanic is 10%.

The score for each aspect =  $\frac{\sum (\text{score x weight}) \times 100}{40}$ 

### The Score Conversion:

Writing Aspects	Weight	Score	Converted Score
		4	30
Content	3	3	22.5
		2	15
		1	7.5
		4	20
Organization	2	3	15
		2	10
		1	5
		4	20
Vocabulary	2	3	15
		2	10
		1	5
		4	20
Grammar	2	3	15
		2	10
		1	5
		4	10
Mechanic	1	3	7.5
		2	5
		1	2.5

Jember,

2016

The Researcher

Diah Akmaliah

120210401011

### **Materials**

### 1. Descriptive Text

Descriptive text is a text to describe something; it can be places, persons or things.

- Social function : To describe a person, a thing or a place
- Generic Structures :
  - 1. Identification

Identifying the thing that is going to be described

2. Description

Describing the things in parts, qualities and its characteristic

- Language features
  - 1. Focusing on specific participant
  - 2. Using simple present tense
  - 3. Using Adjectives

### 2. Simple Present Tense

Simple present tense is a pattern used in a sentence to indicate that something happens all the time/repeatedly, or that something is true in general.

- The pattern in simple present tense:
- (+) I / you / they / we + V1

He / she / it + V1 (s/es)

Examples : I <u>work</u> for five hours everyday

He goes to church every Sunday morning

(-) I / you / they / we + do not

He / she / it + does not

Examples : They <u>do not go</u> to the meeting

She does not go to work on Sunday

(?) Do + I / you / they / we + V1

Does + He / she / it + V1

Examples : <u>Do</u> you <u>go</u> to work on Sunday?

Does he come to your house every morning?

• The use of "be" in simple present tense

(+) I + am + Complement

He / she / it + is + complement

You / they / we + are + complement

Examples : I <u>am</u> a senior high school student

## He is the winner of this competition

You are my best partner

(-) I + am not + Complement

He / she / it + is not + complement

You / they / we + are not + complement

Example : I <u>am not</u> a senior high school student

He is not the winner of this competition

You are not my best partner

(?) Are + you / they / we + complement

Is + he / she / it + complement

Example : <u>Are you</u> a doctor?

Is he an English teacher of grade ten?

Additional material:

Complement : Adjective, Noun, Adverb

### **Students Worksheets**

Read the text below!

### MY BEST FRIEND

I have a lot of friends in my school but Dinda has been my best friend since junior high school. We don't study in the same class, but we meet at school every day during recess and after school. I first met her at junior high school orientation and we've been friends ever since.

Dinda is good-looking. She is not too tall, with fair skin and wavy black hair that she often puts in a ponytail. At school, she wears uniform. Other than that, she likes to wear jeans, casual t-shirts and sneakers. Her favorite t-shirts are those in bright colors like pink, light green, and orange. She is always cheerful. She is also very friendly and likes to make friends with anyone. Like many other girls, she is also talkative. She likes to share her thoughts and feelings to her friends. I think that's why many friends enjoy her company. However, she can be a bit childish sometimes. For example, when she doesn't get what she wants, she acts like child and stamps her feet. I'm really glad to have a best friend like Dinda.

Source : Textbook "Bahasa Inggris" (http://bse.kemdikbud.go.id)

## (Experimental Group)

Task 1. (Pair Work)

Complete the following information based on the text.

Title :			 
Topic :			
Genre :			
Purpose :_	.IE	RS	
Generic structure			
Language Feature	es :		
Main idea			
Information			
Summary of the t	text :		
	S.	TB S	

Task 2 (Individual Work)

Make an outline of the text based on the topic. (The topic is about describing your best friend)

Task 3 (Individual Work)

After making the outline, write your descriptive text about your best friend.



## (Control Group)

Task 1. (Individual Work)

Find 5 nouns, 5 verbs and 5 adjectives in the text of "My Best Friend".

Noun	Verb	Adjective
	ERS	

## Task 2. (Individual Work)

Make a sentence of each word you have found on the list above. (In simple present tense)

Example : Study (Verb)  $\implies$  I study English every Monday and Wednesday.

Task 3. (Individual Work)

Answer the following questions related to the picture below then write a descriptive text based on the picture.



The questions:

- 1. What do you think of the relationship between Samantha and Lucy?
- 2. What is the color of Samantha's hair and Lucy's hair?
- 3. What is being brought by Samantha?
- 4. How is their feeling at that time?
- 5. What accessories do they wear?

Task 4. (Individual Work)

Write a descriptive text about your best friend.



# Appendix G

## **POST-TEST**

Subject : English Level : X

Skill : Writing

Time : 60 minutes

## Instruction:

Individually, write a descriptive text about your idol!

The descriptive text should consist of at least 60-80 words.

# Appendix H

## The Results of the Students' Post Test

## (Experimental Group / X-1)

No	Ss' Names	Con	itent	Organ	ization	Vocal	oulary	Gran	nmar	Mech	anic	Total	Score	Mean Score
	(Initials)	1	2	1	2	1	2	1	2	1	2	1	2	Score
1.	AJS	2	2	3	2	2	3	2	2	2	2	55	55	55
2.	A A	3	3	3	3	2	3	2	3	2	2	62.5	72.5	67.5
3.	A P	2	2	3	3	2	2	2	2	1	2	52.5	55	53.75
4.	A S	4	4	3	3	3	3	3	3	2	3	80	82.5	81.25
5.	D S A	4	3	4	3	3	3	2	4	3	4	82.5	82.5	82.5
6.	DAA	4	4	4	4	3	3	3	4	3	2	87.5	90	88.75
7.	EYD	3	3	3	3	3	3	2	2	3	3	70	70	70
8.	ЕАТ	3	3	3	4	3	3	3	3	2	2	72.5	77,5	75
9.	FINS	4	4	3	4	3	3	3	3	2	2	80	85	82.5
10.	FΤ	4	4	4	3	3	3	2	3	2	2	80	80	80
11.	G Y K P	2	3	3	2	2	2	2	2	2	2	55	57.5	56.25
12.	НН	2	2	2	2	2	2	2	2	2	2	50	50	50
13.	IPN	3	4	3	3	3	3	3	3	2	2	72.5	80	76.25
14.	IA	4	4	4	3	4	3	3	3	3	3	92.5	82.5	87.5
15.	КОА	2	2	2	2	2	2	2	2	2	2	50	50	50
16.	MAB	2	2	2	2	2	2	2	2	2	2	50	50	50
17.	MMR	3	3	3	3	2	2	2	3	2	2	62.5	67.5	65
18.	M D Y	3	3	3	3	2	2	2	2	1	1	60	60	60
19.	ММ	3	3	3	3	3	3	2	2	2	3	67.5	70	68.75
20.	M D	3	3	3	3	3	3	3	2	2	2	72.5	67.5	70
21.	ММТ	3	3	3	3	3	3	2	3	3	2	70	72.5	71.25
22.	N P R	3	3	3	3	3	3	2	3	2	2	67,5	72,5	70
23.	R D M	3	3	3	3	3	3	3	3	2	3	72.5	75	73.75
24.	RO	4	3	4	3	3	3	2	3	3	4	82.5	77.5	80
25.	SRU	3	3	3	3	3	3	3	2	2	2	72.5	67.5	70
26.	S N	4	4	4	4	3	3	3	3	3	4	87.5	90	88.75

27.	S R	3	3	3	3	3	3	3	3	2	2	72.5	72.5	72.5
28.	ΤF	4	4	3	3	3	3	3	3	3	3	82.5	82.5	82.5
29.	V N	4	3	3	3	3	3	2	3	3	3	82.5	82.5	82.5
30.	W D R	2	2	2	2	2	2	2	2	1	2	47,5	50	48.75
31.	DZA	4	4	4	4	3	3	3	4	2	2	85	90	87.5

Note:

- 1 : Rater 1 (The Researcher)
- 2 : Rater 2 (The English Teacher)

# Appendix I

## The Results of the Students' Post Test

## (Control Group / X-2)

No	Ss' Name	Con	itent	Organi	ization	Vocal	oulary	Gran	nmar	Mech	anic	Total	Score	Mean Score
•	(Initials)	1	2	1	2	1	2	1	2	1	2	1	2	Score
1	AE	4	3	4	4	3	3	3	3	3	3	87.5	80	83.75
2	AOP	3	3	3	3	2	3	2	2	2	1	62,5	65	63.25
3	AVTN	4	4	4	4	3	3	2	2	2	2	80	80	80
4	A D M	4	4	2	3	3	3	3	3	3	2	77,5	80	78.75
5	BH	2	2	3	3	2	2	2	1	1	1	52.5	47.5	50
6	D F	3	3	4	3	3	3	3	3	2	2	77.5	72.5	75
7	D S U	4	4	4	4	3	2	3	4	3	3	82.5	87.5	85
8	FN	4	4	4	3	3	3	2	3	4	4	85	85	85
9	F D K	2	2	2	2	2	2	2	1	1	1	47,5	42,5	45
10	G Y S	3	3	4	4	3	4	2	2	3	3	75	80	77.5
11	IR	3	3	3	2	3	3	2	2	2	2	67.5	62,5	65
12	K D P	2	2	3	3	2	2	1	1	2	1	50	47,5	48.75
13	LM	3	3	3	3	3	3	2	2	1	1	64	64	64
14	M D P	4	4	4	4	3	3	2	2	2	3	80	82,5	81.25
15	MFH	2	2	1	1	2	2	1	1	1	1	37.5	37.5	37.5
16	M S	2	2	2	2	2	2	1	1	2	2	45	45	45
17	MZU	3	3	3	3	3	3	3	2	3	2	75	67,5	71.25
18	M F J	1	1	1	1	1	1	1	1	1	1	25	25	25
19	M F A P	2	2	3	2	2	2	2	2	1	1	52.5	47.5	50
20	M F A	1	1	1	1	1	1	1	1	1	- 1	25	25	25
21	МҮВР	4	4	3	3	3	3	3	2	2	2	80	7.5	77.5
22	N G A H	3	3	2	2	3	3	2	2	2	2	62.5	62,5	62.5
23	N A	3	3	2	3	2	2	2	2	2	1	57,5	60	58.75
24	P R W	3	3	3	3	3	3	2	2	3	3	75	75	75
25	R	3	4	4	4	3	3	2	2	2	2	72.5	80	76.25
26	RNUP	4	3	2	3	3	3	3	3	3	3	77,5	75	76.25

27	S A R	3	2	3	3	2	3	2	2	2	2	62.5	60	61.25
28	S M	1	1	2	1	2	2	2	1	1	1	40	30	35
29	STAH	4	3	4	4	4	4	3	3	3	3	87.5	85	86.25
30	WF	3	3	2	3	3	3	3	2	3	2	70	67,5	68.75
31	Y K	2	2	3	3	2	2	2	2	2	2	50	45	47.5

Note:

- 1 : Rater 1 (the Researcher)
- 2 : Rater 2 (The English Teacher)

### Appendix J

### The Sample of the Students' Writing Posttest

### (Experimental Group/X-1)

Rater 1 (The Researcher)

Mano = DITA AYU AUSYAH Kelas B X-1

POST-TEST

Subject Level Skill Time

: English : X : Writing : 60 minutes

Instruction:

Individually, write a descriptive text about your idol. The descriptive text should consist of at least 60-80 words.

MY IDOL.

My name is Dita, I have an idoly she is Lestr I like her because she is cute, and sweet. Fler hobby is singing. She makes me happy when I hear her voice.

Lest is younger than me, she has short Curly hair, Hur eyes dat round. Her nose is wide small. She is thin and short. She is ci humorous person. she likes singing (s)he has beautique chin and on oval prace ber mouth is 9 medium and She has cubby cheeles Beside that, Lest is a clever student. The anways gets a good score her In class

Content	4	30
Organization	4	20
Vocabulary	3	15
Grammar	3	15
Mechanic	3	7.5
Total Score	87	7.5

Rater 2 (The English Teacher)

Manus DITA AYU AISYAH Kelas 8 X-1

#### POST-TEST

ites

Instruction:

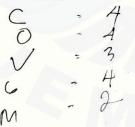
Individually, write a descriptive text about your idol.

The descriptive text should consist of at least 60-80 words.

My name is Dita, I have an idote. She is Lestr like her because she is cute, and sweet. Her hobby is singing she makes me happy when I hear her voice.

MY IDOL.

Lestr is younger than me, she has short Curly hair, Her eyes and round. Her nose is wide & small. She is thin and short. She is a beaution person. She likes singing she has a beaution and an oval vace. Inter mouth is medium and she has cubby cheeles. Beside that, lest is a clever student she anways get good score in her class.



Content	4	30
Organization	4	20
Vocabulary	3	15
Grammar	4	20
Mechanic	2	5
Total Score	9	0

Rater 1 (The Researcher)

nama: Wanyo DWIR. Kelas, X-Z

### POST-TEST

Subject: EnglishLevel: XSkill: WritingTime: 60 minutes

Instruction:

Individually, write a descriptive text about your idol.

The descriptive text should consist of at least 60-80 words.

### My Idal

my name is wandy. Iom Ibydears oid. I'am spudying at

SMAN Pakusaki. My i'dolls Ricardo kaka.

Ricardo kaka he is SORE Player. Kaka is a lap speed pleyer an he is ower of the TOP player his body, is Tall. He have a short. Kaka is very skill pull wer playing soccer haka is ove of the soccer player. From Real madrid wb.

I indolited him because he is very amazing player

C = 2 0 = 2 V = 2 6 = 2 W = 1

Content	2	15
Organization	2	10
Vocabulary	2	10
Grammar	2	10
Mechanic	1	2.5
Total Score	4′	7.5

Rater 2 (The English Teacher)

nama: Wanyo DWIR. Kelas: X-I

### POST-TEST

Subject: EnglishLevel: XSkill: WritingTime: 60 minutes

Instruction:

Individually, write a descriptive text about your idol.

The descriptive text should consist of at least 60-80 words.

My Idal

my name is wandy. Som ibidear oid. I'am spudying at -

SMAN Pakusari, my I doi's Ricardo kaka.

RICORDO KAKA BR IS SEPRET Player, Kaka IS a lap speed pleyer and he is ouper of the TOP player, His, body, is Tall. Halhair shori. Kaka is very skil full wer playing soccer haka is one of the soccer player, from Real moderid wb.

I indolver him because he is very amazing player

### Score Conversion

Content	2	15
Organization	2	10
Vocabulary	2	10
Grammar	2	10
Mechanic	2	5
Total Score	5	50

## Appendix K

## Sample of the Students' Writing Postest

(Control Group/ X-2)

### Rater 1 (The Researcher)

Syamsara lafifa A.M X-B 32

POST-TEST

Subject	: English
Level	: X
Skill	: Writing
Time	: 60 minute

Instruction:

Individually, write a descriptive text about your idol.

The descriptive text should consist of at least 60-80 words.

### "My Idol"

My Idol 15 AFgan Syah Reza. He was born on 27 may 1989 in Jakarta. He Is well known as a talented young singer.

Afgan is Quiet tall. His height is 170 cm. He has an Oval face and short hair. He is easily known because there are dimples on his cheek when he is Smiling and always wears glasses.

AFgan's Favourite music is Pop RLB soul and Jazz. That Music Influence his way to sing.

Arganlikes eating. His favourite food is Balado Potato. He loves It because it's delicious.

Content	4	30
Organization	4	20
Vocabulary	3	15
Grammar	3	15
Mechanic	3	7.5
Total Score	87	7.5

# Rater 2 (The English Teacher)

Syamsara Tafifa A.H	
12	
	POST-TEST
Subject : English	
Level : X	
Skill : Writing	
Time : 60 minutes	
Instruction:	
Individually, write a descriptive tex	t about your idol.
The descriptive text should consist	
	My Idol"
My Wol is Apgansyah Reza	He was born on 27 may 1989 in Jabarta.
He is well known as a talented	young singer t
	ht is 170 cm. Ho has an eval face and
	because there are direlles on his cheek when
he is Smiling and always w	
AFGAN'S Favourite music p	PEPOP. R &B, Soul and JOZZ THOP MALLER INFluence
his way to sing.	-
Argan likes eating. His Fai	vourity feed is Balado Pelato He lover
le because its delicious.	
	3
	C . 4 0 . 4 V . 4
	V . 4
	6 . 3
	ý 3,
	Mil

## Score Conversion

Content	3	22.5
Organization	4	20
Vocabulary	4	20
Grammar	3	15
Mechanic	3	7.5
Total Score	8	5

### Rater 1 (The Researcher)

Hana SMOCH FEBRI JAILANLI TLS 8×2

POST-TEST

Subject	: English
Level	: X
Skill	: Writing
Time	: 60 minutes

Instruction:

Individually, write a descriptive text about your idol.

The descriptive text should consist of at least 60-80 words.

```
MY Idola Tores

my idola tores Atletico madrid Player

Pro Fessional that i cam very happy to have

my idol tores.

<u>He has a very agile skill</u>:

<u>have Secure this toget the ballon dor</u>

like a trophy that g phe rical tores

very same men in idole.

tores greatly in Gegani by opposing Players

because having Gekil and Kick very hard

tores is the bist Fotball

Player in the world
```

C = 1 V = 1 G = 1 $M \cdot 1$ 

Score Conversion

Content	1	7.5
Organization	1	5
Vocabulary	1	5
Grammar	1	5
Mechanic	1	2.5
Total Score	2	.5

### Rater 2 (The English Teacher)

Noma & MOCH FEBRI SAICANI KLS & X2

#### POST-TEST

Subject	: English
Level	: X
Skill	: Writing
Гіте	: 60 minutes

Instruction:

Individually, write a descriptive text about your idol.

The descriptive text should consist of at least 60-80 words.

my Idola Tores Pro Fessional that i cam very happy to have the my idot tores : have (selin) a very agile and tores have this toget the ballon dor like a trophy that g phe rical tores very same men in idolar? tores greatly in Segoni by opposing Players becouse having Sekil and Kick very hard Fores is the bist Fotball Player in the world

Score Conversion

Content	1	7.5
Organization	1	5
Vocabulary	1	5
Grammar	1	5
Mechanic	1	2.5
Total Score	2	25

## Appendix L

### Statement Letter from the School Principal of SMA Negeri 1 Pakusari

	EMERINTAH KABUPATEN JEMBER DINAS PENDIDIKAN SMA NEGERI PAKUSARI Sudirman 120 Telp. (0331) 591417 Kode Pos : 68181 Pakusari email sekolah: sman_pakusari@yahoo.co.id	
SUR	AT KETERANGAN SELESAI PENELITIAN Nomor : 421/0615/413.05.20549350/2016	
	Fomor : 421/0013/413.03.20349350/2010	
Yang bertanda tangan di bawa	h ini :	
Nama	: Dr. MOH. EDI SUYANTO, M.Pd	
NIP	: 19650713 199003 1 007	
Jabatan	: Kepala Sekolah	
Instansi/Sekolah	: SMAN Pakusari	
Aenerangkan bahwa yang ters	ebut dibawah ini :	
Nama	: DIAH AKMALIAH	
NIM	: 120210401011	
Jurusan	: Pendidikan Bahasa dan Seni	
Program Studi	: Pendidikan Bahasa Inggris Universitas Jember	

Telah selesai mengadakan penelitian di SMAN Pakusari dengan judul " *The Effect Of Using Process-Genre Approach On The Tenth Grade Studes*' *Descriptive Text Writing Achievemet At SMA Negeri Pakusari* )" yang dilaksanakan pada tanggal 4–13 Mei 2016 Demikian surat keterangan ini dibuat untuk dapat dipergunakan sebagaimana mestinya.

Lember, 16 Mei 2016 HR HR HILLAN A N I Pakusari HILLAN A N I Pakus

### Appendix M

## Research Permission Letter from the Dean of Faculty of Teacher and Training Education, Jember University



KEMENTERIAN RISET, TEKNOLOGI, DAN PENDIDIKAN TINGGI UNIVERSITAS JEMBER Jalan Kalimantan 37 Kampus Tegalboto Kotak Pos 159 Jember 68121 Telepon (0331)-330224, 334267, 337422, 333147 \* Faximile (0331)-339029 Laman : www.unej.ac.id

Nomor : 2 9 9 4 /UN25.1.5/LT/2016 Lampiran :-Perihal : Permohonan Izin Penelitian 27 APR 2016

Yth. Kepala SMA Negeri 1 Pakusari

Diberitahukan dengan hormat, bahwa mahasiswa FKIP Universitas Jember di bawah ini.

Nama	: Diah Akmaliah
NIM	: 120210401011
Jurusan	: Pendidikan Bahasa dan Seni
Program Studi	: Pendidikan Bahasa Inggris

Berkenaan dengan penyelesaian studinya, mahasiswa tersebut bermaksud melaksanakan Penelitian di Sekolah yang Saudara pimpin dengan judul: "The Effect of Using Process-Genre Approach on the Tenth Grade Students' Descriptive Text Writing Achievement at SMA Negeri 1 Pakusari".

Sehubungan dengan hal tersebut, mohon Saudara berkenan memberikan izin dan sekaligus memberikan bantuan informasi yang diperlukan.

Demikian atas perkenan dan kerjasama yang baik kami sampaikan terima kasih.

