# **EFFECT OF TEMPERATURE AND pH OF MODIFICATION PROCESS ON THE PHYSICAL-MECHANICAL PROPERTIES OF MODIFIED CASSAVA STARCH**

#### PENGARUH SUHU DAN pH PROSES MODIFIKASI TERHADAP SIFAT MEKANIK-FISIK PATI SINGKONG TERMODIFIKASI

#### Yudi Wicaksono<sup>1,2\*</sup>, Nuri<sup>1</sup>, Budipratiwi Wisudyaningsih<sup>1</sup>

<sup>1</sup>Faculty of Pharmacy, University of Jember, Indonesia <sup>2</sup>Center for Development of Advanced Science and Technology, University of Jember

\*email: yudi.farmasi@unej.ac.id

Received 13 June 2016; Accepted 23 September 2016; Available online 29 November 2016

#### ABSTRACT

The use of cassava starch for excipient in the manufacturing of the tablet has some problems, especially on physical-mechanical properties. The purpose of this study was to determine the effect of various temperature and pH in the process of modification on the physical-mechanical properties of modified cassava starch. Modifications were performed by suspending cassava starch into a solution of 3 % (w/v) PVP K30. The effect of various temperatures was observed at temperatures of 25; 45 and 65 °C, while the effect of various pH was observed at pH of 4.0; 7.0 and 12.0. The results showed that the temperature and pH did not affect the physical-mechanical properties of the modified cassava starch. Modification of cassava starch at pH and temperature of 7.0 and 45 °C was produced modified cassava starch with the most excellent solubility, while the best swelling power were formed by the modification process at pH and temperature of 7.0 and 25 °C. Overall, the most excellent compression properties of modified cassava starch resulted from the modification process at pH 12.

Keywords: cassava starch, compression properties, modification, pH, temperature,

#### ABSTRAK

Penggunaan pati singkong untuk bahan tambahan pada pembuatan tablet mempunyai permasalahan sifat mekanik-fisik. Tujuan dari penelitian ini adalah untuk mengetahui pengaruh perbedaan suhu dan pH pada proses modifikasi terhadap sifat mekanik-fisik pati singkong termodifikasi yang dihasilkan. Modifikasi dilakukan dengan mensuspensikan pati singkong dalam larutan PVP K3 0,3 %. Pengaruh suhu diamati pada perlakuan suhu 25; 45 dan 65 °C sedangkan pengaruh pH diamati pada perlakuan pH 4,0; 7,0 dan 12,0. Hasil penelitian menunjukkan bahwa suhu dan pH tidak mempengaruhi sifat mekanik-fisik pati singkong termodifikasi. Modifikasi pati singkong pada pH 7,0 dan suhu 45 °C menghasilkan pati singkong termodifikasi dengan kelarutan paling baik, sedangkan daya mengembang paling besar dihasilkan proses modifikasi pada pH 7,0 dan suhu 25 °C. Sifat kompresi paling baik dari pati singkong termodifikasi dihasilkan dari proses modifikasi pada pH 12.

Kata kunci: modifikasi, pati singkong, pengaruh suhu-pH, sifat kompresi.

#### **INTRODUCTION**

Cassava starch is a type of starches that are currently studied for pharmaceutical excipient. It is commercially important as the raw material excipient of for the pharmaceutical industry because cassava starch is relatively inexpensive, and has many remarkable characteristics, including great paste viscosity, great paste clarity and great freeze-thaw stability (Shanavas, Usha, & Moorthy, 2014). Cassava starch used for excipient in the manufacturing of a tablet such as a binder, filler and disintegrant. However, application of cassava starch for excipient of tablet has some limitations (Adejumo, Aderibigbe, & Layokun, 2011; Mohammed, Isah, & Apeji, 2011; Lawal, Odeniyi, & Itiola, 2015). Cassava starch has low mechanical strength so tablets that use cassava starch as filler are fragile. In addition, cassava starch has low flow properties so it did not use to make tablet by direct compression (Wicaksono, Witono, Herlina, & Nuri, 2010). In short, the uses of cassava starch for tablet excipient encounter many problems.

Starches must be modified to enhance their functional properties as required in pharmaceutical excipient (Muzikova & Eimerova, 2011). Modifications of starch are performed by some methods. Chemical modifications of starch are made through the incorporation of specific functional groups on starch molecules which affect the physicalchemical properties of starch (Chiu & Solarek, 2009). These modifications are issues limited due to concerning customers and environment. The physical modifications are generally more preferred as these do not involve any chemical treatment that can be harmful to human. The physical modifications are primarily intended to change the granules structure, water solubility and crystallinity of the starch (Neelam, Vijay, & Lalit, 2012).

Modification of starch by physical modification is made by combining of starch particles with other pharmaceutical ingredients (Wicaksono, et al., 2010). Materials that often combined with starch include microcrystalline chitosan. polyvinylpyrrolidone (PVP), cellulose. lactose, mannitol, and calcium carbonate (Awasthi et al., 2010). Modification of cassava starch with chitosan produce modified cassava starch with better flow properties (Wicaksono et al., 2010). Cassava starch that combined with microcrystalline cellulose by co-drying improves its compression properties (Wicaksono & Shifa, 2008). Overall, cassava starch achieves new excipients with better characteristics by modifications.

The difference of temperature and acid concentrations affect the modification of starch. The modification of pinhao starch with lactic acid at different concentrations causes the hydrolysis of amylose and amylopectin of pinhao starch and it increases the starch resistance against the gelatinisation (Cordoba, Bet, & Schnitzler, 2015). While, the different heating treatments influence the resistant starch content of potato starch (Chou, Wu, Nurtama, & Lin, 2010). Although many properties of cassava starch have been studied, relatively few experiments have been reported the effect of temperature and pH on the modification of cassava starch. Therefore, the current research was conducted to investigate the effect of temperature and pH of the modification physical-mechanical process on the properties of modified cassava starch.

# MATERIALS AND METHODS

# Materials

Cassava starch (Amprotab<sup>®</sup>) and polyvinylpyrrolidone K30 (Deladon K30<sup>®</sup>) were purchased from PT Brataco Chemika (Surabaya, Indonesia). The chemicals were analytical grade, including sodium acetate trihydrate, acetic acid, potassium chloride, sodium hydroxide, disodium hydrogen phosphate and hydrochloric acid were purchased from Merck KGaA (Darmstadt, Germany).

# Apparatus

The main equipments were hot (Cimarec<sup>TM</sup> plate-stirrer Thermo \_ Scientific), sentifuges, tray drver (Memmert Universal Oven U), hydraulic press (Perkin-Elmer), pH-meter (Schott Lab 860), tap density tester (TAP-2S Logan), hardnes tester (HT 100 - Erweka), flowability tester, and scanning electron microscope (SEM) (Tabletop TM3000 -Hitachi).

### Methods

# Modification Process of the Cassava Starch

A 100 grams cassava starch of each formula were weighed into a beaker; added buffer solution with concentration 10 % (w/v), then heated with stirring at 500 rpm for 30 minutes. The next stage was added PVP K30 at a concentration of 3 % (w/v), and stirred at 300 rpm for 15 minutes. The suspension of cassava starch - PVP K30 was allowed settling and then sediment of cassava starch - PVP K30 separated from the supernatant. The cassava starch - PVP K30 dried by tray dryer at 60 °C for 30 minutes, then sieved with a 18 mesh sieves. The modified cassava starch dried again with fluid bed dryer (Enderscott<sup>®</sup>) at 45 °C for 15 minutes. The results were stored until further evaluation. Table 1 shows the formula of modification process

#### Scanning Electron Microscopy

The modified cassava starch were mounted on a SEM specimen stub with adhesive tape and subjected to gold sputter coating to render them electrically conductive. Scanning electron micrographs were taken by a Hitachi Tabletop TM3000. The accelerating voltage and magnification was used respectively 5 KV and 100 times.

#### Flow Properties

The flow properties of modified cassava starch were determined by fixedbase cone method using flowability tester. In brief, the angle of repose was determined by measuring the angle of powder on a spatula lifted from a powder bed. The angle of repose was used to determine the flow properties of the sample.

## Bulk Density, Tap Density and Carr Index

The bulk and tap density were measured by tap density tester (TAP-2S Logan). The samples with a certain weight were included in a 250-mL measuring cylinder and recorded the volume. Then the measuring cylinder was tapped mechanically by tap density tester at least 1500 times up to a constant volume and recorded the final volume of the sample. Bulk density was calculated as weight divided by the initial volume of the sample, while the tap density was calculated as weight divided by the sample volume after tapping. The Carr Index was calculated by equation ((tap density - bulk density)/tap density) x100 (Akhgari, Sadeghi, & Dabbagh, 2014).

#### Solubility and Swelling Power

The 0.1 g sample was suspended in distilled water at concentration 10 % (w/v) using centrifuge 50-mL tube, then heated on water bath at 60 °C. The tube was shaken every 10 minutes for 30 minutes then centrifuged at 2,000 rpm for 10 minutes. Supernatant was collected and dried to determine solubility, while the sludge was weighed to determine the swelling power of starch. Solubility and swelling power were calculated by equation % solubility = (weight of soluble starch/weight of sample) x 100 and swelling power = wight of sludge/weight of sample (Akpa & Dagde, 2012; Kusumayanti, Handayani, & Santosa, 2015).

Matarial	Formula								
Material	Ι	II	III	IV	V	VI	VII	VIII	IX
Cassava starch (% w/v)	10	10	10	10	10	10	10	10	10
PVP K30 (% w/v)	3	3	3	3	3	3	3	3	3
Temperature (°C)	25	25	25	45	45	45	65	65	65
pH of buffer solution	4.0	7.0	12.0	4.0	7.0	12.0	4.0	7.0	12.0

**Table 1.** The formula of modification process of cassava starch

## Compression Properties

A 350 mg sample of modified cassava starch was directly compressed using 8 mm flat-faced punches in a hydraulic press under pressure 1, 2, 3 and 4 ton. The hardness of matrix of modified cassava starch was measured by hardness tester.

### **RESULTS AND DISCUSSION**

#### **Granules of Modified Cassava Starch**

Granules of modified cassava starch were resulted of sifting with a sieve size

of 18 meshes. The sizes of granules were suitable for pharmaceutical excipient of direct compression tablet. Figure 1 microscopic the SEM displays of modified cassava starch. The particles of cassava starch had a round shape with a range of diameter about 3-12 µm (Adejumo et. al., 2011). The granules of modified cassava starch were an irregular shape with smooth surface and range of diameter 0.2-0.5 mm. Treatment of temperature and pH did not affect the shape and size of granules of modified cassava starch.




Figure 1. Micrographs of modified cassava starch (magnification 100x)

Formula	h (cm)	d (cm)	Tangen (h/d)*	Angle of repose (°)**
Ι	3.05	5.5	0.55	29
II	3.05	5.5	0.55	29
III	3.15	5.5	0.57	30
IV	2.90	6.0	0.48	26
V	3.10	5.5	0.56	30
VI	3.10	5.5	0.56	30
VII	2.90	6.0	0.48	26
VIII	2.90	6.0	0.48	26
IX	3.10	5.5	0.56	30

Table 2. The angle of repose and the flow properties of modified cassava starch

h = high d = diameter

\*\* Angle of repose < 50° = satisfactory flow properties (Staniforth, 2002)

#### **Flow Properties**

 
 Table 2 shows the angle of repose
 and the flow properties of modified starch. The powder cassava of pharmaceutical excipient with the angle of repose  $< 50^{\circ}$  has satisfactory flow properties (Staniforth, 2002). The modification processes were carried out at pH 4.0 produce the best flow properties of modified cassava starch with the angle of repose 26° as well as a modification at temperature 65 °C. Overall, modifications of cassava starch were produced modified cassava starch with good flow properties.

# Bulk Density, Tap Density and Carr Index

Table 3 shows bulk density, tapdensity and Carr index of modifiedcassava starch. The modified cassava

starches were low bulk density and low tap density indicated that the granules had nonporous and free-flowing (Chitedze, Monjerezi, Saka, & Steenkamp, 2012. The differences in pH and temperature treatment did not affect the bulk density and tap density of modified cassava starch. Modifications of cassava starch were produced modified cassava starch with Carr index < 15. The results indicated that granules of modified starch had excellent (freecassava flowing) flow properties (Staniforth, 2002).

#### Solubility and Swelling Power

The solubility of the starch depends on sources of starch, swelling power and presence of other materials (Adejumo et al., 2011).

Formula	Bulk density (g/mL)	Tap density (g/mL)	Carr index*
Ι	0.46	0.53	13.21
II	0.44	0.55	20.00
III	0.48	0.55	12.73
IV	0.46	0.52	11.54
V	0.46	0.52	11.54
VI	0.46	0.53	13.21
VII	0.48	0.55	12.73
VIII	0.48	0.55	12.73
IX	0.46	0.53	13.21

**Table 3.** bulk density, tap density and Carr index of modified cassava starch

\*Carr index: 5-15 = Flowability of granules is excellent/free-flowing granules 18-21 = Flowability of granules is fair (Staniforth, 2002)

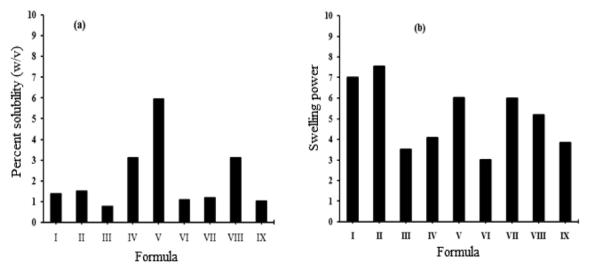
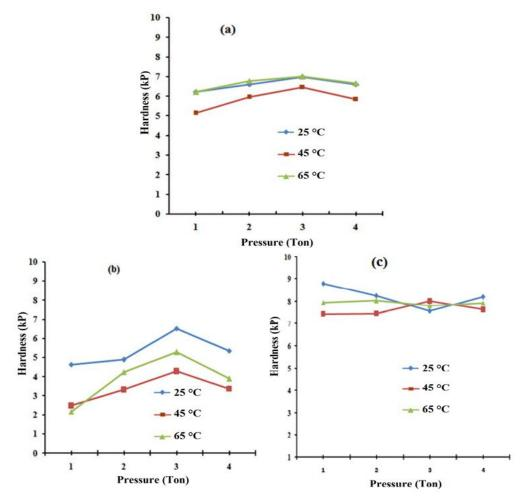


Figure 2. (a) The solubility and (b) the swelling power of modified cassava starch



**Figure 3.** The temperature and pH effect of modifications process to the compression properties of modified cassava starch at (a) pH 4.0 (b) pH 7.0 and (c) pH 12.0.

The processes that led to decomposition of starch improve the solubility of starch; while treatments that improve the crystalline structure of starch decrease the solubility of starch (Nuwamanya, Baguma, Wembabazi, & Rubaihayo, 2011).

**Figure 2** displays the solubility and swelling power of modified cassava starch. Percent solubility of modified

cassava starch was about 1-7% (w/v). The differences in pH and temperature of process modifications appear to affect the solubility of modified cassava starch. The best solubility of modified cassava starch was produced by modification at pH and temperature of 7.0 and 45 °C. Swelling power of modified cassava starch was ranging between 3-7 times. The modification process pН and at temperature of 7.0 and 25 °C was produced modified cassava starch with the highest swelling power. It is possible that at pH and temperature of 7.0 and 25 °C, respectively, the oxidative processes are Overall, the modification at pH 12.0 produce the hardest matrix of modified cassava starch (>7 kP), indicating that it is the best condition to modify the cassava starch for pharmaceutical excipient of the tablet.

# CONCLUSION

Temperature and pH of modification process of cassava starch do not affect physical and mechanical properties of modified cassava starch. All formula of experiment produces modified cassava starch with round shape and good flow properties. Modification of cassava starch at pH and temperature of 7.0 and 45 °C produce modified cassava starch with the best solubility, while modified cassava starch with the highest swelling power produced by modification at pH and temperature of and 25 °C. 7.0 Temperature and pH of modification process affect compression properties of modified cassava starch. Modification at pH 12.0 produces modified cassava starch with the best compression properties.

# ACKNOWLEDGEMENT

The Authors are thankful to the Directorate of Research and Community Service, The Ministry of Research, Technology and Higher Education, Republic of Indonesia, which has funded this research. lowest (Takizawa, Silva, Konkel, & Demiate, 2004).

## **Compression Properties**

**Figure 3.** displays the temperature and pH effect of modifications process to the compression properties of modified cassava starch. Modifications of cassava starch at pH 4.0 were produced modified cassava starch with comparable compression properties at temperature 25 °C and 65 °C; while modification at pH and temperature of 7.0 and 25 °C was produced modified cassava starch with the most excellent of compression properties.

## REFERENCES

- Adejumo, A. L., Aderibigbe, A. F., & Layokun, S. K. (2011). Cassava starch: Production, physicochemical properties and hydrolysation – A Review. Adance in Food and Energy Security, 2(0), 8-17.
- Akhgari, A., Sadeghi, H., Dabbagh, M. A. (2014). Modification of flow and compressibility of corn starch using quasi-emulsion solvent diffusion method. *Iranian Journal of Basic Medical Sciences*, 17(8), 553-559.
- Akpa, J. G., & Dagde, K. K. (2012). Modification of cassava starch for industrial uses. *International Journal of Engineering and Technology*, 2(6), 913-919.
- Awasthi, R., Deepak, Garg, G., Pawar, V., Sharma, G., & Kulkarni, G. T. (2010). Development of directly compressible co-processed excipients for solid dosage forms. *Der Pharmacia Lettre*, 2(6), 151-165.
- Chitedze, J., Monjerezi, M., Saka, J. D. K., & Steenkamp, J. (2012). Binding effect of cassava starches on the compression and mechanical properties of ibuprofen tablets. *Journal of Applied Pharmaceutical Science*, 02(04), 31-37.

- Chiu, C., & Solarek, D. (2009). Modification of starches. In J. B. Miller & R. Whistler (Eds.), *Starch: Chemistry and Technology* (pp. 629-655). Burlington, MA: Academic Press.
- Chou, C., Wu, M., Nurtama, B., & Lin, J. (2010). Effects of different heating treatment and storage time on formation of resistant starch from potato starch. *Kasetsart Journal: Natural Sciences*, 44(5), 935-942.
- Cordoba, L. P., Bet, C. D., & Schnitzler, E. (2015). Study by thermal methods of pinhao starch modified with lactid acid. *Carpathian Journal* of Food Science and Technology, 7(4), 41-47.
- Kusumayanti, H., Handayani, N. A., & Santosa, H. (2015). Swelling power and water solubility of cassava and sweet potatoes flour. *Procedia Environmental Sciences*, 23(0), 164-167.
- Lawal, M. V., Odeniyi, M. A., & Itiola, O.
  A. (2015). The Effect of thermal and chemical modifications of excipients on the compressional properties of paracetamol tablet formulations including maize, cassava and sweet potato starches as filler-binders. *Journal of Excipients & Food Chemicals*, 6(3), 65-82.
- Mohammed, B.B., Isah, A.B., & Apeji, Y.E. (2011). The Role of acidhydrolysed cassava starch as a binder in paracetamol tablets. *International Journal of Pharmaceutical Research and Innovation*, 4(0), 6-9.
- Muzikova, J., & Eimerova, I. (2011). A Study of the compaction process and the properties of tablets made of a new co-processed ctarch excipient.

Drug Development and Industrial Pharmacy, 37(5), 576-582.

- Neelam, K., Vijay, S., & Lalit, S. (2012). Various tecniques for the modification of starch and the aplication of its derivates. *International research Journal of pharmacy 3*(5), 25-31.
- Nuwamanya, Е., Baguma, Y., Wembabazi, E., & Rubaihayo, P. (2011). A Comparative study of the physicochemical properties of starches from root, tuber and cereal African Journal crops. of Biotechnology, 10(56), 12018-12030.
- Shanavas, S. S., Usha, S. N., & Moorthy, (2014). Effect of succinylation on the thermal and rheological properties of cassava starch. *Trends* in Carbohydrate Research, 6(2), 34-41.
- Staniforth, J. (2002). Powder Flow, In M.
  E. Aulton (ed.), *Pharmaceutics the* science of dosage form design, (pp. 208). London: Churchill Livingstone.
- Takizawa, F. F., Silva, G. O., Konkel, F.
  E., & Demiate, I. M. (2004).
  Characterization of tropical starches modified with potassium permanganate and lactic acid.
  Brazilian Archives of Biology and Technology, 47(6), 921-931.
- Wicaksono, Y., & Syifa, N. (2008). Development of cassava starchavicel PH 101 for co-process diluent of direct compression tablet. *Indonesian Journal of Pharmacy*, 19(4), 165-171.
- Wicaksono,Y., Witono,Y., Herlina., & Nuri. (2010). Preparasi dan evaluasi eksipien ko-proses pati singkongkitosan yang dibuat secara spray drying, *Jurnal Farmasi Indonesia* 5(2), 79-85.