International Journal of Scientific & Technology Research

e-publication, Volume8, Issue 11 May 2019 Edition

ISSN 2277-8616

IJSTR www.ijstr.org

IJSTR Volume 8 - Issue 5, May 2019 Edition - ISSN 2277-8616

All listed papers are published after full consent of respective author or co-author(s). For any discussion on research subject or research matter, the reader should directly contact to undersigned authors.

DSTR Terms and Conditions	
ENHANCED BY Google	٩
Influence Of Microfinance Financial Strategies On Growth Of Small And Micro Enterprises In Homa Bay County, K Morgan Bulla, Elijah Maronga, Christopher Ngacho	enya
Extensive body of research has acknowledged Microfinance Institutions positive influence on Small and Micro enterprises (SMEs) growth. Ho of relationship between MFIs financial strategies on SMEs growth in Homa Bay County has not been explored. This study, therefore examined th strategies employed by MFIs and their inputs on SMEs growth in Homa Bay County. Specifically, the study explores the effects of interest rate period, credit allocation efficiency, and managerial training strategies on growth of SMEs in Homa Bay County. The study adopted a descriptio Data were collected using questionnaires from 100 SMEs who were either owners or managers of those enterprises. These SMEs were select population of 1000 using stratified random sampling. Data were analysed using descriptive and inferential statistics, The findings indicate training, credit allocation and loan repayment strategies have a positive effect. on growth of SMEs while interest rate strategy has a negative borrowing. The study recommended that a 24 hour credit allocation on a cellular platform should be provided to enhance credit access; micro fi should be given incentives to attract others to join the sector; managerial training should include value chain addition and sectorial appro- tailored loan repayment should be encouraged to meet diverse needs of SMEs.	e role of financial , loan repayment ve survey design ted from a target that managerial effect on cost of nance institutions
[View Full Paper] [Download] [References]	1-10
Factors Affecting Achievement Of Alert Village Success On The People's At Gampong Peunaga Pasi, Meureubo Sul West Aceh Regency Bustami Based on the results of a report from the Aceh Health Office, the number of standby village coverage in Aceh Province has reached 66.5% b active village coverage that is active only reaches 13.3%. Whereas in West Aceh District in 2016 Alert Village was formed, totaling 131 villages Meanwhile, when compared with the coverage of the success of alert village in the village of Peunaga Pasi in 2016 it had a gap of 20% of th reaching only 60%. This research is descriptive analytic with cross sectional design, with the total sample taken total population of 71 respond used is univariate and bivariate analysis. The place of this research was conducted in Peunaga Pasi Village, Meureubo Sub-District, West Ace March to 12 April 2018. From the results of the chi-square statistical test it can be concluded that there is an influence of community k achievement of alert villages. (P-value 0,000 <0.05), there is an influence of community attitudes toward the achievement of idle village success 5 0.05), there is an influence of the role of community leaders on achieving village success standby (P-value 0.008 < 0.05), there is the influer facilities and infrastructure on achieving the success of idle villages (P-Value 0.017 5 0.05) in Peunaga Pasi Village, Meureubo District, West Ac recommended to the Puskesmas to be able to take policy in giving support and motivation to the community and health cadres in order to achiv village success. [View Full Paper] [Download] [References]	ut the number of were on standby. Le target of 80%, nts. The analysis h Regency on 24 novledge on the ss (P-Value 0.003 nce of community eh Regency. It is
Auditor Switching Behavior In LQ45 Companies In Indonesia Andreas, Enni Savitri Auditor switching is a management action to switch the most recent company auditor. The management of public companies listed on the Exchange are known to use auditor switching. There are some reasons that encourage management of public companies to make auditor changes audit opinions, the size of public accounting firms and changes in management. The study was conducted on companies that meet criteria of LQ4 companies are recalculated twice a year by Indonesian Stock Exchange research and development department. Based on the sample selection of 33 companies was obtained. Data analysis used logistic regression analysis. The results of the study indicate that audit opinions and managem no effect on auditor switching, but the size of the public accounting firm was evidently influence the decisions of the public companies implement an auditor switch. [View Full Paper] [Download] [References]	s. These include 5 index, and this criteria a sample ent changes had
Dynamics Of Real Exchange Rate And Three Financial Crisis: Purchasing Power Parity Relative Approach In Indon Thailand Suryaning Bawono, Zainuri, Regina Niken This paper highlights the fluctuations in the exchange rate of the Rupiah and Baht against the USD with David Ricardo's purchasing power approach. We investigate whether fluctuations in the exchange rate of the domestic currency have an influence on the purchasing power of prox capita in the period of three financial crises namely the 1997 Asian financial crisis, the 2008 Subprime Mortgage Crisis and the 2011 Europ domestic money to people's purchasing power in Indonesia and Thailand. This analysis is based on the non-linear (dynamic) time series Threshol (TAR) model in the period 1994-2017. Our estimation results show that the fluctuations in the exchange rate of the domestic currency have a str people's purchasing power in Indonesia and Thailand.	r parity relative ies with GDP per pean debt crisis. d Autoregressive
[View Full Paper] [Download] [References]	58-62
Indonesian Teaching Material Based On Fun Self Learning For Foreign Speaker Aninditya Sri Nugraheni, Mohammad Rofig	

The requirement of Indonesian Language mastery for refugees in Rudenim is needed. For instance, it is utilized to communicate with the Rudenim watchmen and as their preparation to be placed at a community house where they will socialize with Indonesian Societies. The lack of refugees intention to learn Bahasa Indonesia, moreover with learning schedule which is only performed once a week becomes the teachers is problem. Therefore, the author was attempted to develop the teaching material that can be used by the teachers to enable them in presenting the material. The development of teaching material emphasizes on the learners independence self-learning. This research was aimed to know the process of Indonesian Language learning for Foreign Speaker (ILFS) at the Immigration Detention Centre of Semarang and develop ILFS teaching material. The methods of this study were research and development. The result of this research was the Concept of Indonesian Language for Foreign Speaker (ILFS) at the Immigration Detention Centre of Semarang and develop material concept which emphasizes on independence aspect in the learning process. The material was performed by the teacher based on active, creative, effective, and fun learning principles. Fun Self Learning was a teaching material concept which emphasizes on independence aspect in the learning process. The material was presented thematically and used the drill method. Bilingual was used as the Grammar, while the graphic was made using Fun Learning concept. [View Full Paper] [Download] [References] 63-71

WELCOME TO IJSTR (ISSN 2277-8616) - Call For Research Papers - 2021

International Journal of Scientific & Technology Research is an open access international journal from diverse fields in sciences, engineering and technologies that emphasizes new research, development and their applications.

Papers reporting original research or extended versions of already published conference/journal papers are all welcomed. Papers for publication are selected through peer review to ensure originality, relevance, and readability.

IJSTR ensures a wide <u>indexing</u> policy to make published papers highly visible to the scientific community.

IJSTR is part of the eco-friendly community and favors e-publication mode for being an online 'GREEN journal'.



ONLINE SUBMISSION

CALL FOR PAPERS

We invite you to submit high quality papers for review and possible publication in all areas of engineering, science and technology. All authors must agree on the content of the manuscript and its submission for publication in this journal before it is submitted to us. Manuscripts should be submitted via <u>online submission</u>

CALL FOR REVIEWERS

USTR welcomes scholars those are interested in serving as volunteer reviewers. Reviewers should indicate interest by sending their full curriculum vitae to us. Reviewers determine submissions that are of quality. Since they are expected to be experts in their areas, they should comment on the significance of the reviewed manuscript and whether the research contributes to knowledge and advances both theory and practice in the area. Interested reviewers are requested to submit their CV and a brief summary of specific expertise and interests at <u>editorialboard@ijstr.org</u>

RESEARCH PAPER PUBLISHING POLICY

IJSTR publishes articles that emphasizes research, development and application within the fields of engineering, science and technology. All manuscripts are prereviewed by the editorial review committee. Contributions must be original, not previously or simultaneously published elsewhere, and are critically reviewed before they are published. Papers, which must be written in English, should have sound grammar and proper terminologies.

IJSTR PUBLICATION AIM & SCOPE

USTR is an international peer-reviewed, electronic, online journal published monthly. The aim and scope of the journal is to provide an academic medium and an important reference for the advancement and dissemination of research results that support high-level learning, teaching and research in the fields of engineering, science and technology. Original theoretical work and application-based studies, which contributes to a better understanding of engineering, science and technological challenges, are encouraged.

ABOUT US - IJSTR

International Journal of Scientific and Technology Research (IJSTR) is an internationally scholarly refereed research journal which aims to promote the theory and practice of sciences, technology, innovation, engineering and management.

A broad outline of the journal's scope includes; peer reviewed original research articles, case and technical reports, reviews and analyses papers, short communications and notes to the editor, in interdisciplinary information on the practice and status of research in science and technology, both natural and man made.

The main aspects of research areas include: Computer Science, Chemistry, Physics, Biology, Medical Science, Geology, Statistics, Accounting, Networking, Information System, Social Science, Mathematics, Management and Economics.

IJSTR is international journal provides platform for research paper publishing. IJSTR publishes research paper in various science and technology topics.

IJSTR is joint collaboration among researchers from entire Globe including USA, UK, Europe and INDIA.

We operate from Rohini, Sector-7, Delhi-110085.

For any further information, <u>click here</u> to write us.

SCOPE - IJSTR

We welcome original or extended version of previously published papers in conferences and/or journals.

IJSTR is an international peer-reviewed, electronic, online journal published monthly. The aim and scope of the journal is to provide an academic medium and an important reference for the advancement and dissemination of research results that support high-level learning, teaching and research in the fields of engineering, science and technology. Original theoretical work and application-based studies, which contributes to a better understanding of engineering, science and technological challenges, are encouraged.

Internet Technologies, Infrastructure, Services and Applications Interworking architecture and interoperability Active and Programmable Networks Active safety systems Ad Hoc & Sensor Network Knowledge based systems Ad hoc networks for pervasive communications Knowledge management Adaptive, autonomic and context-aware computing Location and provisioning and mobility management Advance Computing technology and their application Location Based Services Advanced Computing Architectures and New Programming Logistics applications Models Management Theory Advanced control and measurement Management information systems Agent-based middleware Medical imaging MEMS and system integration Alert applications application specific IC's Micro/nano technology automotive, marine and aero-space control and all other Microsensors and microactuators control applications Middleware Issues Autonomic and self-managing middleware Middleware services and agent technologies Autonomous vehicle Middleware solutions for reliability, fault tolerance, and quality-of-service B2B and B2C management Mobile and Wireless Networks **BioInformatics** Mobile applications **Bio-Medicine** Mobile networks and services Biotechnology Mobile/Wireless computing systems and services in pervasive computing Broadband and intelligent networks Multimedia Communications Broadband wireless technologies Multimodal sensing and context for pervasive applications CAD/CAM/CAT/CIM Multisensor fusion Call admission and flow/congestion control Navigation and Guidance Capacity planning and dimensioning Navigation Systems Changing Access to Patient Information Network Control and Management Channel capacity modelling and analysis Network management and services Network Measurement Cloud Computing and Applications Network Modeling and Simulation Collaborative applications Communication application Network Performance Communication architectures for pervasive computing Network Protocols Communication systems Network Sensor Computational intelligence Network-based automation computer and microprocessor-based control Networked vehicles applications Computer Architecture and Embedded Systems Networking theory and technologies Computer Business Neural Networks Computer Vision Neuro-Fuzzy Computer-based information systems in health care Neuro-Fuzzy application Computing Ethics Nonlinear and adaptive control Computing Practices & Applications Nursing information management Congestion and/or Flow Control On-board diagnostics **Content Distribution** Open Models and Architectures Open Source Tools Context-awareness and middleware Creativity in Internet management and retailing Operations research

Cross-layer design and Physical layer based issue Cryptography Data Base Management Data fusion Data Mining Data retrieval Data Storage Management Decision analysis methods Decision making Digital Economy and Digital Divide Digital signal processing theory Distributed Sensor Networks Drives automation DSP implementation Economics Theory E-Business E-Commerce E-Government Electronic transceiver device for Retail Marketing Industries Embeded Computer System Emerging advances in business and its applications Emerging signal processing areas Enabling technologies for pervasive systems (e.g., wireless Scalability of middleware BAN, PAN) Encryption Energy-efficient and green pervasive computing Estimation and identification techniques Evaluation techniques for middleware solutions Event-based, publish/subscribe, and message-oriented middleware Evolutionary computing and intelligent systems Expert approaches Facilities planning and management Flexible manufacturing systems Formal methods and tools for designing Fuzzy algorithms Fuzzy logics GPS and location-based applications Green Computing Grid Networking Healthcare Management Information Technology High-speed Network Architectures Human Computer Interaction (HCI) Human-machine interfaces Hybrid Sensor ICT Convergence Image analysis and processing Image and multidimensional signal processing Image and Multimedia applications Industrial applications of neural networks Industrial automated process Industrial communications Information and data security Information indexing and retrieval Information Management Information processing Information System Information systems and applications Information Technology and their application Infrastructure monitoring and control applications Innovation and product development Innovation Technology and Management Innovative pervasive computing applications Instrumentation electronics Intelligent Control System Intelligent sensors and actuators Internet applications and performances Internet Services and Applications

Optical Networks Optimal and robot control Pattern Recognition Peer to Peer and Overlay Networks Perception and semantic interpretation Pervasive Computing Performance optimization Pervasive opportunistic communications and applications Pervasive sensing Positioning and tracking technologies Power plant automation Programming paradigms for pervasive systems Quality of Service and Quality of Experience Quality of service and scheduling methods Real-time computer control Real-time information systems Real-time multimedia signal processing Reconfigurable, adaptable, and reflective middleware approaches Relay assisted and cooperative communications Remote health monitoring Remote Sensing Resource allocation and interference management RFID and sensor network applications Security and risk management Security middleware Security, Privacy and Trust Security Systems and Technolgies Sensor array and multi-channel processing Sensor fusion Sensors and RFID in pervasive systems Service oriented middleware Signal Control System Signal processing Signal processing in education Smart devices and intelligent environments Smart home applications Social and economic models for pervasive systems Social Networks and Online Communities Software Engineering Software engineering techniques for middleware Software evolution and maintenance in pervasive systems Speech interface Speech processing Standards and interfaces for pervasive computing environments Supply Chain Management System security and security technologies Technology in Education Theoretical Computer Science Transportation information Trust, security and privacy issues in pervasive systems Ubiquitous and pervasive applications Ubiquitous Networks User interfaces and interaction models Vehicle application of affective computing Verifying and evaluating middleware Virtual immersive communications Virtual reality Vision-based applications Visualization and Virtual Reality as Applied to Computational Science Wired/Wireless Sensor Wireless technology

©2020 International Journal of Scientific & Technology Research Privacy Policy | Terms & Conditions

Editorial Board - IJSTR

Dr. J.N. Swaminathan (M.Tech, Ph.D) Editor-in-chief Professor & Head Signal & Systems and Data Transformation QIS College of Engineering and Technology Ongole Andhra Pradesh, India - 523272. Email: chiefeditor@ijstr.org

M.A. Andrzej Klimczuk (Poland) Warsaw School of Economics, Collegium of Socio-Economics Ph.D. candidate

Shatrunjai Pratap Singh (USA) Senior Data Scientist Consultant, Advanced Analytics, John Hancock Insurance, Boston, MA

Naveen Mani Tripathi (India) Research Scientist in Ben-Gurion University of The Negev, Israel

Indra Narayan Shrestha (Nepal) Project Manager, Energize Nepal, School of Engineering, Kathmandu University(KU), Nepal

Dr. Sukumar Senthikumar (India) Post Doctoral Researcher, Advanced Education Center of Jeonbuk for Electronics and Information Technology-BK21, Center for Advanced Image and Information Technology, Division of Computer Science and Engineering, Graduate School of Electronics and Information Engineering, Chon Buk National University, 664-14, 1Ga, Deok Jin-Dong, Jeonju, Chon Buk, 561-756, South Korea.

Dr. Haijian Shi (USA) Ph.D., P.E. 300 Lakeside Drive, Ste 220 Oakland, CA 94612

Kamal Kant Hiran (Ghana) Ph.D*, M.Tech. Gold Medalist, B.E

R. Ranjithkumar (India) M.Sc., (Ph.D), Research Scholar, Department of Biotechnology, Dr.N.G.P. Arts and Science College, Coimbatore-48, Tamilnadu

Mallikarjun C.Sarsamba (India) M. Tech. in Power Electronics, BE in Electronics & Communication

Dr. Aakash Shah (India) Junior Resident (Orthodontics) Department of Orthodontics and Dentofacial Orthopedics, K.M. Shah Dental College and Hospital, Vadodara, Gujarat, India

Dr. Sridevi T.R. (India) Ideal Homes layout R R Nagar, Bangalore South, India

Dhananjai Verma (India)

Dr. S.R.Boselin Prabhu (India) VSB College of Engineering Technical Campus, Coimbatore

Dr. C. Java Subba Reddy (India) V. University, Tirupati-517502, Andhra Pradesh, India Ahmedabad Municipal Corporation (AMC)

Dr. YariFard Rasool (China) Rasool YariFard, PhD. in Accounting, Wuhan University of Technology, Wuhan, China.

Dr. Mohammad Israr (India) Professor, Department of Mechanical Engineering, Sur University College Sur, Sultanate of Oman

Ameenulla J Ali (India) PhD in Wireless Communications (Electrical & Electronics Engineering) (Expected Dec-2015) Queen's University of Belfast, United Kingdom

Dr. Chandrashekhar Joshi (India) Ph.D. (Management), M. Phil, (1st class) , M.Com. (1st class)

M. Vasim Babu (India) M. Vasim Babu M.E(Ph.D) AP/ECE, LMEC

Dr. Ajay Gupta (India) M.Sc., Ph.D, NET (CSIR) NET-ARS (A.S.R.B)

Dr. Faizan Zaffar Kashoo (India) Lecturer, College Applied Medical Sciences, Department Of Physical Therapy and Health Rehabilitation, Al-Majmatah University Kingdom Of Dept of ECE Saudi Arabia.

Kajal V. Rupapara (India) Junior Research Fellow: Main Dry Farming Research Raikot.

Dr. Anupam Khanna (India) Head, Department of Mathematics DAV College Sadhaura, Yamunanagar Haryana India

G. Komarasamy (India) Geologist - Geological Survey of India, Gandhinagar, G.Komarasamy, M.E. (Ph.D)., Assistant Professor-Gujarat Senior Grade, Department of Computer Science & Engineering, Bannari Amman Institute of Technology, Sathyamangalam.

Dr. Rajeev Vats (India) The University of Dodoma, Tanzania

Dr. Hiren C. Mandalia (India)

Egbuna Chukwuebuka (Nigeria) Quality Control Analyst; New Divine Favour Pharmaceutical Industry Limited, Akuzor, Nkpor, Anambra State

Dr. Rey S. Guevarra (Muntinlupa) Professional Diploma leading to Doctor of Philosophy in Mathematics Education; Centro Escolar University

Sakshee Gupta (India) PhD (Medical Microbiology): From Deptt. Of Microbiology, SMS Medical college, Jaipur

Shadab Adam Pattekari (India) Ph.D,MTech [CSE], B.E I.T ASSISTANT PROFESOR IN CSE DEPT. Tatyasaheb Kore Institute Of Engineering & Technology

J. Deny (India) M. Tech in Digital Communication and Network Engineering in Kalasalingam University, Krishnankoil

Dr Palanivel Sathishkumar (Malaysia) M.Sc., M.Phil., Ph.D., Researcher: Institute of Environmental and Water Resource Management, Universiti Teknologi Malaysia, Johor Bahru, Malaysia

Kalipindi Murali (India) K.Murali M.Tech.,M.Sc.,IAENG Asst Professor and Incharge HOD vitw

Meenakshi Privadarshni (India) INSPIRE FELLOWSHIP Station, Junagadh Agriculture University, Targhadia, Department of Science and Technology (Government of India)

Prof. Rahul Mukherjee (India) H.O.D.(EC-Dept.) SAIT, Jabalpur

Fadugba S. Emmanuel (Nigeria) Ekiti state university, Department of mathematical sciences, PMB 5363, Ado Ekiti

Dr. Shuchitangshu Chatterjee (India) Dy. General Manager - I/c (R&D), R & D Division, MECON Ltd.

Dr. Fouad A Majeed (Iraq) Dept. of Physics College of Education for Pure Sciences University of Babylon

Dr. Malik Muhammad Akhtar (Pakistan) China University of Geosciences, Wuhan 388 Lumo Lu, Wuhan 430074, Hubei Province, China PRC

Dr.Laith Ahmed Najam (Irag) B.Sc. Physics (1987), M.Sc. in Nuclear Physics (1990), Ph.D. in Nuclear Physics (2006) Mosul Univ.-ÌRAQ

Dr. kulkarni Sunil Jayant (India) Asst. Professor Datta Meghe College of Engg., Airoli, Navi Mumbai

Mohammad Sadegh Mirzaei (Iran) Asst Prof. University of Applied Science and Technology, Fars, Iran

Dr. Sonam Mittal (India) Associate Professor in the Dept of Computer Science & Information Technology in BK Birla Institute of Engineering & Technology, Pilani

Dr. R. SathishKumar (India) Associate Professor - Electronics and CommunicationAssociate Professor (Communication Skills) Engineering, Lakshmi Narain College of Technology, Bhopal Dr. R. SathishKumar (India) Engineering, Sri Venkateswara College of Engineering

S Nagakishore Bhavanam (India) Assistant Professor, University College of Engineering & Technology, Acharya Nagarjuna University,

Dr. K.V.V.N.S. Sundari Kameswari (India) Assistant Professor with IMS Engineering College, Ghaziabad, UP

Dr. Nikunj Pat<mark>el (India)</mark> Assistant Professor in Microbiology, Sankalchand Patel University, Visnagar, Gujarat

Ryhanul Ebad (KSA) (1). Lecturer, Department of Computer & Information, Jazan University, Jazan, KSA. (2). Consultant and Advisor, Vice President for Academic Affairs, Jazan University, Jazan, KSA

Dr. Mahyar Taghizadeh Nouie (Iran) Doctor of Philosophy, Applied Mathematics (Optimal Director/Principal, Rajeev Gandhi Proudyogiki Control and Optimization), Ferdowsi University of Mashhad, Iran

Nazim Nariman (Iraq) Consultant Structural Engineer PhD in Computational Structural Mechanics / Bauhaus Universitat Weimar / Germany MSc in Structural Engineering / University Sains Malaysia / Malaysia BSc in Civil Engineering / Salahaddin University / Irag

Govinda Bhandari (Nepal) Chief, Research and Training Environment Professionals Training and Research Institute (EPTRI), Pvt. Ltd., Nepal

Mr. G. Aswan Kumar (India) B.E., M.Tech., MIEEE., MASEE, Dept. of Electronics & Communication Engineering, Baba Institute of Technology and Sciences, Visakhapatnam-48, Andhra Pradesh, India

Dr Anupam Krishna (India) Asst. Prof., in Manipal University, TAPMI school of Business, Jaipur

Dr. N R Birasal (India) Associate Professor Zoology Department, KLE Society's G H College

Prof. Lalchand Dalal (India) Associate Professor in Botany. M.Sc.(Bot), M.Phil(Bot), Ph.D(Botany, Title-Biofertilizers-Macronutrients and Micronutrients).

Rajesh Duvvuru (India) Assistant Professor, Dept. of C.S.E. National Institute Of Technology, Jamshedpur

G. Jegadeeswari (India) Assistant Professor in the Department of EEE, AMET Deemed to be University, Chennai

M. Selvaganapathy (India) Assistant Professor in CK COLLEGE OF ENGINEERING Assistant Lecturer College of Allied Health & TECHNOLOGY, CUDDALORE Sciences, GMU

Vijayaragavan Navagar (India)

JE

Dr. Abdul Aziz Khan (India) Mahavidyalaya

Prof. L Ramanan (India) Consultancy Services | Founder & CEO | Bangalore-India

Seyedardalan ASHRAFZADEH (New Zealand) Biotech. PhD Candidate School of Biological Sciences University of Canterbury, New Zealand

Prof. Piyush Kumar Pareek (India) B.E,M.Tech,MISTE,(Ph.D)

Kundan Lal Verma (India) Asst. BDM, Professional Imaging Inc., New Delhi; Founder, Ujjawal Research Group; Member, NASA MATB Researchers Group.

Y. Ravindra Reddy (India) Associate Professor, Teegala Ram Reddy College of Pharmacy, Meerpet, Saroornagar, Hyderabad.

Dr. Ashish Kr. Luhach (India) Associate Professor at Lovely Professional University, Jalandhar, Punjab. India

Dr. Fateh Mebarek-Oudina (Algeria) Assoc. Prof at Skikda University

Kavin Rajagopal (India) ASSISTANT PROFESSOR(EEE DEPT) EXCEL COLLEGE OF ENGINEERING & TECHNOLOGY KOMARAPALAYAM

Dr. Mohammed Viguaruddin (India) Assistant Professor in Political Science, Deogiri College, Aurangabad

Ms. Siva Priya R (India)

Dr. P.S. Sharavanan (India)

Anil Chaudhary (India)	Ashish Kumar (India)	R.B.Durairaj (India)
Prof. Rima Sabban (Sweden)	Dr. Sobhan Babu Kappala (India)	Sreenivasa Rao Basavala (India)
Dr. Abdul Hannan Shaikh (India)	Prashant Singh Yadav (India)	Fuzail Ahmad (India)
Daryoosh Hayati (Iran)	Dr. Tarig Osman Khider (Sudan)	Dhahri Amel (Tunisia)
Ajit Behera (India)	Dr. Basavarajaiah D.M. (India)	Maiyong Zhu (China)
Dr. Rafik Rajjak Shaikh (Germany)	Dr. Paras Wani (India)	Eliot Kosi Kumassah (Ghana)
Sonal Chonde (India)	Prof. Mohammed Junaid Siddiqui (India)	Kalyana Ramu B (India)
Dr. Jayant Makwana (India India)	Skinder Bhat (India)	Farkhunda Jabin (India)
Dr. Hayssam Traboulsi (Lebanon)	Dr. S.Sundaram sengottuvelu (India)	Chandresh Kumar Chhatlani (India)
Dr. Jayapal Maleraju (India)	Aleemuddin.MA (India)	Rajib Roychowdhury (India)
Prof. Shashikant Patil (India)	Er. Ashutosh Dhamija (India)	Rajeshwar Dass (India)
Firas Mohammad AL-Aysh (Syrian Arab Republic)	Balajee Maram (India)	Dr. Khouloud Mohamed Ibrahim Barakat (Egypt)
Prof. Pravin Hansraj Ukey (India)	Dr. Sree Karuna Murthy Kolli (India)	Dr Salvatore Parisi (Italy)
Dr. Tarun Kumar Gupta (India)	Prof. Anoop Kumar (India)	Dr. Govind Daya Singh (India)
Hardeep Singh (India)	Dr. Basharia A. A. Yousef (Sudan)	Bambang Eka Purnama (Indonesia)
Dr. V. Balaji (India)		

If you would like to be a part of our Editorial Board then please send us your resume at <u>editorialboard@ijstr.org</u> ©2020 International Journal of Scientific & Technology Research <u>Privacy Policy</u> | <u>Terms & Conditions</u>



Author Guidelines - IJSTR

Authors should submit only papers that have been carefully proof read and polished. Before submission please make sure that your paper is prepared using the <u>IJSTR paper template</u>. This will ensure fast processing and publication. Acceptance or rejection notification will be sent to all authors.

The IJSTR invites contribution in the following categories:

- 1. Original research
- 2. Survey/Review articles, providing a comprehensive review on a scientific topic.
- 3. Fast Communications: Short, self-contained articles on ongoing research.
- 4. Technical Notes

We accept extended version of papers previously published in conferences and/or journals.

Submitted papers MUST be written in English, not exceeding 10 double-column pages IJSTR format. An addition of 5 pages is allowed.

Download the paper template. (submitted papers need to be in MS Word format with file extension .doc or .docx)

During indexing process the authors' names as given in the final manuscript will be considered.

Publication Charges - IJSTR

We cover the costs partially through article processing fees. Our expenses are split among peer review administration and management, production of articles in PDF format, editorial costs, electronic composition and production, journal information system, manuscript management system, electronic archiving, overhead expenses, and administrative costs. Moreover, we are providing research paper publishing in minimum available costing such as there are no charges for rejected articles, no submission charges, and no surcharges based on the figures or supplementary data.

Details for publishing charges for will be shared once your papers are accepted/approved for publication. Please submit payments only using the link provided in notification email.

We request all our respected authors to process publication only if you have received acceptance/approval for your respective papers; otherwise it would create issues in tracking the fee. Thanks for the co-operation!!

For payment & payment related queries, click here to contact us.

Publication Indexing - IJSTR

We submit all published papers to indexing partners. Indexing totally depends on content, indexing partner guidelines and their indexing procedures. This is the reason sometime indexing happens immediately and sometime it takes time. Publication with IJSTR does not guarantee that paper will surely be added indexing partner website.

The whole process for including any article (s) in the Scopus database is done by Scopus team only. Journal or Publication House doesn't have any involvement in the decision whether accept or reject a paper for the Scopus database and cannot influence the processing time of paper.



Dynamics Of Real Exchange Rate And Three Financial Crisis: Purchasing Power Parity Relative Approach In Indonesia And Thailand

Suryaning Bawono, Zainuri, Regina Niken

Abstrak: This paper highlights the fluctuations in the exchange rate of the Rupiah and Baht against the USD with David Ricardo's purchasing power parity relative approach. We investigate whether fluctuations in the exchange rate of the domestic currency have an influence on the purchasing power of proxies with GDP per capita in the period of three financial crises namely the 1997 Asian financial crisis, the 2008 Subprime Mortgage Crisis and the 2011 European debt crisis. domestic money to people's purchasing power in Indonesia and Thailand. This analysis is based on the non-linear (dynamic) time series Threshold Autoregressive (TAR) model in the period 1994-2017. Our estimation results show that the fluctuations in the exchange rate of the domestic currency have a strong influence on people's purchasing power in Indonesia and Thailand.

Keywords: Exchange rate, crisis, Indonesia, Thailand

1. INTRODUCTION

The fluctuations in the domestic currency exchange rate against the US dollar have an impact on the impulse of exports and imports in international trade, the balance of payments and the behavior of economic actors. Theoretically, the currency exchange rate reflects the ratio of general prices due to the comparative advantage (Ricardo, 2018). The real sector and monetary sector influence each other in the concept of exchange rate dynamics so that the impact of exchange rate volatility on economic growth has the potential to have different impacts in each country influenced by various factors including exchange rate regime, balance of payments position and productivity of the country itself (comunale, 2017; Vindayani, et al, 2015). Refraction of the exchange rate against the ratio of general prices is also influenced by the behavior of entrepreneurs, investors and speculators including the encouragement and pull of the economic conditions of the large open economy. Indonesia and Thailand are countries in Southeast Asia that fall into the category of small open economics (Ramayandi, 2011). Small open economy, is a country with an economy that is influenced by the world economy and large open economic countries, but does not have a strong enough influence to affect the economy of other countries (Kónya, 2018). In the theory of purchasing power parity the difference in inflation in different countries has an impact on the domestic exchange rates of each country (Syarifuddin, 2015). Empirical research that proves the influence of exchange rates on people's purchasing power proxyed with GDP strengthens the theory of purchasing power parity. But there are countries that are in accordance with the theory and there are countries that are not in accordance with the theory. There is an empirical refraction of the exchange rate and price ratio forming a puzzle of purchasing power parity theory (Rogoff, 1996). A puzzle about purchasing power parity was examined by Cheunga & Slai, 2000.

• Suryaning Bawono, Zainuri, Regina Niken

 Doctoral Program in Economics, Universitas Jember JI. Kalimantan 37, Jember 68121 <u>ninobalmy@gmail.com</u> In his study he carefully analyzed the dynamics of adjusting real exchange rates through analysis of impulse responses. Large exchange rate volatility indicates the possibility of nominal shocks in the price of goods in the domestic market. The dynamic response pattern shows that the shocking response of the domestic exchange rate before the impact of the shock response disappears. The results of purchasing power parity investigations in Canada, France, Germany, Italy, Japan, the United Kingdom, and the United States by Lo & Morley, 2015. Shows the exchange rate refraction and general price ratio.

2. LITERATURE REVIEW

Turkey's economic growth has an effect on the exchange rate of Turkish lira currency. This, proves empirically there is a relationship between currency exchange rates and economic growth in Turkey (vural, 2018). Strengthened by the research of Guzman, et. Al., 2018, which concluded that exchange rate policies in Africa and South America had an impact on economic growth. However, the results of the communal study, 2018 stated that the euro exchange rate volatility was not strong in influencing GDP growth in 27 EU countries for period 1994–2012. The results of the communal research show that there is an interesting influence of the real and monetary sectors in the dynamics of exchange rates which is reinforced by the research of Jovic, et al, 2019 which measures economic growth using exchange rate analysis. Research on exchange rates and economic growth has also been carried out by Zhang & Zhang, 2018 who found a longterm correlation between economic growth, exchange rates and foreign direct investment (FDI). The relationship between the real sector and the exchange rate was strengthened by the Ouyang & Pau study, 2018 using the one price law approach which concluded that there was an impact of the exchange rate on the price and income of skilled workers working across countries. Habib, et al, 2017 in the form of investigating the impact of real exchange rate movements on economic growth based on five-year average data for panels of more than 150 countries in the post-Bretton Wood period. In this study using external instruments to deal with the possibility of back causality from growth to real exchange rates. Found that the dynamics of exchange rates affect the annual real GDP growth. There is a tug of force that influences the exchange rates between the monetary sector against the

background of the central bank's interest rate policy and the exchange rate regime, with the real sector motivated by entrepreneurial motives, production, distribution (trade) and investment (Allman, 2015). The real exchange rate reflects the level of competitiveness of the country in international trade. Interest in attracting demand and supply of currencies is reflected in the dynamics of the exchange rate of the currency (Montiel & Jahjah, 2003; Svarifuddin, 2015; Spilimbergo & Vamvakidis, 2000). The dynamics of the exchange rate are based on various factors that can be approached with three approaches, namely the goods market approach, the asset market approach and the microstructure approach. The three approaches are closely related to economic growth. The goods market approach makes the approach of international trade an approach to the determinants of currency exchange rates. The asset market approach uses an investment approach that has an impact on cash flow. The microstructural approach uses an information and institutional approach (Syarifuddin, 2015). International trade and investment are closely related to economic growth (Mankiw, 2015). Countries with the Large Open Economy classification are countries with capital movements in and out of the country which can affect international interest rates, for example the United States and China. While countries with small open economy classifications of capital out and in-country movements cannot influence international interest rates (Kónya, 2018). Indonesia and Thailand are included in the Small Open Economic country. International trade is a form of effort to provide goods and services of the same quality and lower costs due to differences in the advantages of each country. The difference in the advantages of different countries has an impact on the difference in the cost of producing the same goods in different countries so that the same price difference occurs in different countries (Ricardo, 2018). The existence of human needs, product value and product exchange value, builds the concept of meeting needs based on product value by providing these products based on the lowest exchange rate or the concept of production and trade efficiency. Where prices or exchange rates of products are formed from the process of production and distribution (Smith, 2018).

3. RESEARCH METHODS

This type of research is descriptive quantitative research with the Threshold Autoregressive (TAR) model. Descriptive quantitative research is based on positivism philosophy which emphasizes objective phenomena and is assessed quantitatively. Descriptive quantitative research begins with the process of collecting data. The data is examined and used to determine the relationship between the variables under study, so that researchers can develop the results of the study in accordance with the purpose of the study (Bahri & Zamzam, 2015). The threshold autoregressive (TAR) model is one of the nonlinear autoregressive (AR) time series models with segmented models so that between different segments it is possible to have different AR (autoregressive) models. In this study, there were three segments namely the 1997 Asian financial crisis, The 2008 subprime mortgage financial crisis, and the European financial crisis in 2011. We examined the dynamics of exchange rates with these three segments of economic growth. The use of the type of data used in this study is secondary data, namely in the form of time series data with the research period used from 1994 to 2017 with the main objects of research, namely Indonesia and Thailand. The

definition of operational variables in this study is summarized in table 1.

Table 1. Variable definition

Variable	Definition	Data source
Real per capita GDP	PPP is converted to GDP per capita	WDI
Real exchange rate (RER) vs. USD	Purchasing Power Parity (PPP) of GDP in units of national currency per USD is divided by nominal exchange rate against USD	IMF IFS
CPI-based Real Effective Exchange Rate (REER)	Appreciation (Increased exchange rate) of the national currency. Based on the consumer price index	IMF IFS
Net Trade in Goods and Services	Net balance of exports and imports	WDI
Net capital inflows	Total financial liabilities less total financial assets, excluding foreign exchange reserves	IMF IFS & WDI

The research model in this study was adopted from the Habib, et al., 2017 research model. The model in the study of Habib, et al., 2017 is as follows: Y = f(RER, R, Z)

Where Y is the real GDP per capita that reflects economic growth as the proxy of domestic purchasing power, RER is the Real Exchange Rate as a Purchasing Power Parity (PPP) proxy for GDP in national currency units per USD, R is a Real Effective CPI-based Exchange Rate (REER) and Z are the sum of the direction of the influence of Net Trade in Goods and Services and net capital in flow towards the real GDP percapita.

And it becomes the econometric model as follows: Yt = $\beta 0 + \beta 1$ RERt + $\beta 2$ REERt + $\beta 3$ NTt + $\beta 4$ NCt + et

Where :

Y = GDP per capita RER = Real Exchange Rate REER = CPI-based Real Effective Exchange Rate NT = Net Trade in Goods and Services NC = Net capital inflows

4. RESEARCH RESULTS

In this study using secondary data with World Bank and International Monetary Funds data sources. To see the impact of the dynamics of value with three segments in the form of a financial crisis, in this study using the Threshold Autoregressive (TAR). This study estimated each country one by one after that compared the results of estimates of the three countries.

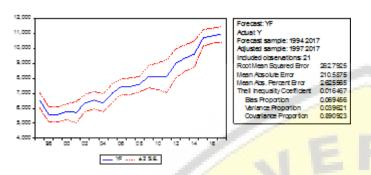
A. Estimated results of TAR Indonesia's GDP Model with RER Variable Threshold and REER Non Threshold Variables:

Y = (Y (-3) <5934.137) * (1051.53414787 + 0.108107763108 * RER) + (Y (-3)> = 5934.137 AND Y (-3) <7792,629) * (-2626.35851381 + 0.565847306906 * RER) + (Y (-3)> = 7792,629) * (- 408.204058721 + 0.447033319636 * RER) + 49.4648130347 * REER

From the results of the TAR model estimation with the threshold of the RER variable and the non- threshold REER variable, it is known that the direction of the RER and REER relationship to Y is positive so that it can be said that there is a positive correlation between real exchange rates and CPI-based Real Effective Exchange Rate against the purchasing

power of Indonesian people meaning that the stronger the rupiah the purchasing power of Indonesian people is getting stronger.

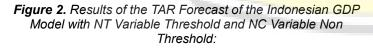
Figure 1. Results of the TAR Forecast of the Indonesian GDP Model with RER Variable Threshold and REER Non Threshold Variables:

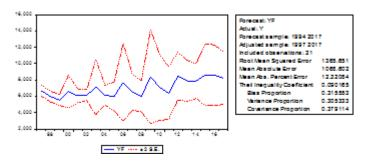


From the results of the forecast in the 1994 to 2017 period, the 1997 Asian financial crisis had a significant impact on the rupiah and the purchasing power of the Indonesian people. With a forecast value of 0.069456 and Covariance Proportion of RER on GDP per- capita (Indonesian people's purchasing power) 89% or 0.890923

B. Estimated results of the TAR Model of Indonesian GDP with NT Variable Threshold and NC Variable Non Threshold:

Y = (Y (-3) <6319.67) * (7016.07460626 - 0.0703191990567 * NT) + (Y (-3)> = 6319.67 AND Y (-3) <6824.606) (2981.86307735 + 0.202846513346 * NT) + (Y (-3)> = 6824.606 AND Y (-3) <8044.97) * (7103.41154365 0.0592920384221 * NT) + (Y (-3)> = 8044.97) + (9976.36489797 + 0.0997149842433 NT) 0.0579268250892 * NC From the estimation results, the effects of the crisis bias the impact of Net Trade in Goods and Services or Indonesia's trade balance by 7% or 0.0703191990567 during the 1997 Asian financial crisis. This explains how badly the influence of the 1997 Asian financial crisis on Indonesia's international trade impacted the purchasing power Indonesian society. But in the 2008 crisis period, Indonesia's purchasing power strengthened, confirmed by the strengthening of the rupiah on the results of the Indonesian TAR model estimation of the TAR with a threshold of RER variables and a non-threshold REER variable of 5% or 0.565847306906.



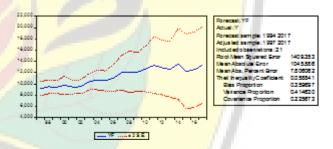


From the results of the TAR forecast, the impact of international trade with Indonesia's purchasing power fluctuates. In the 1997 crisis period formed a valley in 2000 and continued to be bumpy in the face of the 2008 crisis and the 2011 crisis in which valleys were formed in the crisis period and began to stabilize in mid of 2014/2015.

C. Estimated results of the Thai GDP Model TAR with RER Threshold Variables and REER Non Threshold Variables:

Y = (Y (-3) <9914.43) * (29764.4176225 - 158.847585655 * RER) + (Y (-3)> = 9914.43 AND Y (-3) <13486.56) * (47141.6077777 - 555.474875498 * RER) + (Y (-3)> = 13486.56) * (27118.3913287 + 161.601812876 * RER) -153.26329973 * REER In contrast to Indonesia, in Thailand the strengthening of the baht or domestic currency against the US actually reduced the purchasing power of Thai people except in the 2011 crisis period. This implies Thailand's export sector with the American market after the Asian financial crisis until the European financial crisis period significantly dominated economic growth Thailand in 2011 with the ACFTA (Asean China Free Trade Agreement) implied that the market for Thai export products was absorbed outside the United States and ASEAN countries (the Association of Southeast Asian Nations) and China, including the potential trading partners of Thailand.

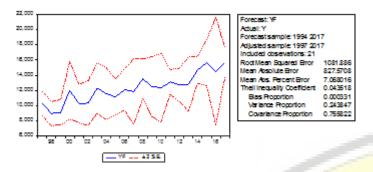
Figure 3. Results of Thailand's TAR Forecast Model with RER Threshold Variables and REER Non Threshold Variables:



Based on the results of the forecast with TAR, it is illustrated that Thailand's economic growth after the crisis grew quite well and reflected the stronger purchasing power of Thai people.

D. Estimated results of the Thai TAR GDP Model with NT Variable Threshold and NC Variable Non Threshold:

Y = (Y (-3) <9914.43) * (10602.7927585 - 0.091989935952 * NT) + (Y (-3)> = 9914.43) * (12780.2786892 + 0.0482313381053 * NT) - 0.101655164265 * NC During the 1997 Asian financial crisis there was a 9% refraction or 0.091989935952 on the impact of Thailand's trade balance on the purchasing power of Thai people. However, the trade balance in the long run has a positive effect of 5% or 0.0482313381053 and the effect of the balance of payments has a negative effect on purchasing power due to the encouragement of the baht which is negatively correlated with purchasing power as estimated by the TAR Thai GDP model with the RER threshold and non-threshold REER variables. This confirms the finding that Thailand is a country with export dominance over its GDP. *Figure 4.*Results of TAR Forecast Thailand GDP Model with NT Variable Threshold and NC Variable Non Threshold:



Similar to Indonesia, Thailand's trade balance fluctuates but tends to increase. The 1997 crisis was illustrated quite hard to suppress Thailand's International trade. And it continues to fluctuate until 2017 with the proportion of covariance (the effect on purchasing power of 76% or 0.755822 is greater than the influence of RER on purchasing power which is 22% or 0.225673. In the International market which caused a decline in international demand for Thai export commodities.

5. DISCUSSION

From the results of the TAR estimation, it was found that Indonesia and Thailand had differences in the impact of RER on people's purchasing power. This is based on differences in the dominance of economic variables on the purchasing power of people proxies with GDP per capita. Where Indonesia is dominated by the consumption sector, so the impact of RER on purchasing power is a positive effect, meaning the stronger the rupiah, the stronger the purchasing power of the Indonesian people. However, on the contrary in Thailand, with export domination over GDP, the impact of RER on the purchasing power of Thai people is negatively related, which means the stronger the baht, the weaker the purchasing power of Thai people. This is motivated by the decline in Thai exports due to the strengthening of the baht or when the baht strengthens the price of Thai export commodity goods to be more expensive, thereby reducing demand for export commodities in the international market. As a result, the income of Thai people, which are dominated by exports or the production sector, has decreased, so that people's purchasing power has declined. As which is explained by Keynes Y = C, which means that people's purchasing power is proportional to their income. Aggregate Y = GDP where GDP = C + I + G + INx (Mankiw, 2015). The 1997 Asian financial crisis had the hardest impact on Indonesia and Thailand among the three crises faced by Indonesia and Thailand in the period 1994 to 2017. The Asian financial crisis in Indonesia and Thailand had a very bad impact on the economy as a whole. But the subprime mortgage crisis reduced Thai exports so that people's purchasing power was disrupted. However, in Indonesia, the rupiah has strengthened, which means that goods entering Indonesia from abroad are getting cheaper so that the power of the Indonesian people is increasing because the dominance of the economic sector that dominates Indonesia's GDP is the consumption sector. The European debt crisis did not have a hard impact on the Indonesian and Thai economies because of the ACFTA (Asean China Free Trade Agreement) so that the decline in Thai export demand in America and Europe could be absorbed in East Asia, especially the ASEAN (Association of Southeast Asian

Nations) and China. In Indonesia alone can receive imported goods from ASEAN countries (Association of Southeast Asian Nations) and China apart from America and Europe so that the euro debt crisis actually strengthens Indonesia's purchasing power.

6. CONCLUSIONS

The impact of the three crises in the period 1994 to 2017 is different in each country depending on economic conditions and advantages that differ in each country. So that the impact of the dynamics of real exchange rates on people's purchasing power also differs in each country including Indonesia and Thailand. Where Indonesia is dominant in the consumption sector with a population of more than 200 million and Thailand is more dominant in the production sector.

BIBLIOGRAPHY

- [1]. Adam Smith.The Wealth of Nations & The Theory of Moral Sentiments.2018.Oklahoma : OK Publishing
- [2]. Alice Y.Ouyang,Saumik Pau.The effect of skilled emigration on real exchange rates through the wage channel.Journal of International Money and Finance.Volume 89, December 2018, Pages 139-153
- [3]. Arief Ramayandi.Impact of International Financial Shocks on Small Open Economies: The Case of Four ASEAN Countries.Economics Working Papers Asian Development Bank.March 2011
- [4]. Antonio Spilimbergo, Athanasios Vamvakidis. Real Effective Exchange Rate and the Constant Elasticity of Substitution Assumption. IMF Working Paper 01 July 2000
- [5]. Burc, ak M[°]uge Tunaer Vural.Determinants of Turkish Real Effective Exchange Rates. 2018. The Quarterly Review of Economics and Finance
- [6]. David Ricardo.The First Six Chapters of the Principles of Political Economy and Taxation (Classic Reprint).2018.forgottenbooks.com
- [7]. Dila Vindayani,Dedi Budiman Hakim,Alla Asmara.Pengaruh Misalignment Nilai Tukarterhadap Kebijakan Safeguards Di Asean-5.Buletin Ekonomi Moneter dan Perbankan, Volume 18, Nomor 1, Juli 2015
- [8]. Ferry Syarifuddin.Konsep, Dinamika Dan Respon Kebijakan Nilai Tukardi Indonesia.2015.Jakarta :Bank Indonesia Institute
- [9]. István Kónya.Economic Growth in Small Open Economies: Lessons from the Visegrad Countries.2018.Budapest : Palgrave Macmillan
- [10]. Keith Allman.mpact Investment: A Practical Guide to Investment Process and Social Impact Analysis + Website.2015.New Jersey : John Wiley and Sons

- [11]. Kenneth Rogoff.The Purchasing Power Parity Puzzle.Journal of Economic Literature.Vol. XXXIV (June 1996), pp. 647-668
- [12]. Maurizio Michael Habib,Elitza Mileva,Livio Stracca.The real exchange rate and economic growth: Revisiting the case using external instruments.Journal of International Money and Finance.Volume 73, Part B, May 2017, Pages 386-398
- [13]. Mariarosaria Comunale .Dutch disease, real effective exchange rate misalignments and their effect onGDP growth in EU.2017.Journal of International Money and Finance
- [14]. Martin Guzman, Jose Antonio Ocampo, Joseph E. Stiglitz.Real exchange rate policies for economic development.2018.World Development
- [15]. Ming Chien Lo, James Morley, Bayesian analysis of nonlinear exchange rate dynamics and the purchasing power parity persistence puzzle. Journal of International Money and Finance. Volume 51, March 2015, Pages 285-302
- [16]. N. Gregory Mankiw.Macroeconomics.2015.London :Worth Publishers
- [17]. Peter Montiel,Samir Jahjah.Exchange Rate Policy and Debt Crises in Emerging Economies. IMF Working Paper.March 2003
- [18]. Srdjan Jovic, Jasmina Smigic Miladinovic, Radmila Micic, Sanja Markovic, Goran Rakic. Analysing of exchange rate and gross domestic product (GDP) by adaptive neuro fuzzy inference system (ANFIS). Physica A: Statistical Mechanics and its Applications Volume 513, In progress (1 January 2019), Pages 333-338
- [19]. Syamsul Bahri, Fahkry Zamzam. Model Penelitian Kuantitatif Berbasis SEM-Amos. 2015. Yogyakarta : Deepublisher
- [20]. Yin-Wong Cheunga,Kon SLai.On the purchasing power parity puzzle.Journal of International Economics.Volume 52, Issue 2, December 2000, Pages 321-330
- [21]. Yu Zhang, Sufang Zhang. The impacts of GDP, trade structure, exchange rate and FDI inflows on China's carbon emissions. Energy Policy. Volume 120, September 2018, Pages 347-353

